

May 2 Larry McLean hits 2 home runs and steals a base as Turin wins 8-1 in Bergen August 20 Larry Doyle hits a pair of home runs, with a walk and a single, but South Starrucca still drops a 10-8 decision to the Cleveland Naps.



August 20 Tris Speaker scores 5 runs to lead Pittsburgh to a 13-6 win in Buffalo. Tris has 2 singles, 2 doubles and a walk

September 18 Fred Clarke scores five times as Mimosa wins 16-7 against Grand Rapids. Fred has 3 singles, 2 walks and a stolen base.



September 22 Red Murray scores 5 runs as Turin defeats Hereford 16-6. Red has a homer, single, three walks and a stolen base.







September 27 Player Manager Craig Shifflett finishes the season in style with a 7-RBI performance in South Starrucca, leading the Cleveland Spiders to a 12-3 victory. Craig has a single, triple and home run to set the standard for the season in RBI.

Three hitters drove in six runs in a single game this season: 7-23 Home Run Baker (SO 9-2 @ GW) 3 singles, home run 8-25 Sam Crawford (GW 11-0 @ BU) 3 singles, home run 9-13 Ty Cobb (BU 13-0 @ TU) single, 2 doubles, grand slam HR






September 4

Donie Bush draws a season record of five bases on balls, steals a base and scores once to help Ed Walsh win his 20th for the Cleveland Spiders, 5-1, in Turin. Ten other times this season a player drew four (4) walks in one game. Tim Jordan did it twice for Bergen. The other eight were Peaches Graham (CL), Fred Tenney (LT), John Titus (CS), Harry Davis (BR), Charlie Hemphill (CL), Jules Kustus (ME), Ed Hahn (HH) and Johnny Evers (HH).















Hahn, r. f. White Sox











Five players stole four (4) bases in one game this year: Mike Mitchell (WA, Apr 21), Dave Shean (HP, May 30), Hans Lobert (HH, May 31), Bob Bescher (CL, Sep 8) and Freddie Parent (BE, Sep 25). Their teams won each time.



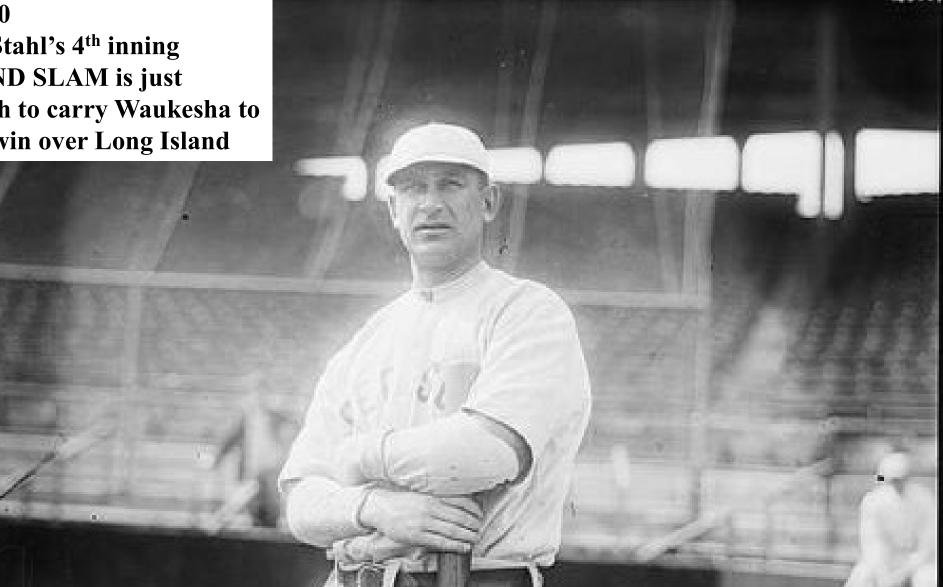


April 19 **Danny Hoffman's 2nd inning Grand Slam carries London** to a 6-1 win over the Naps.

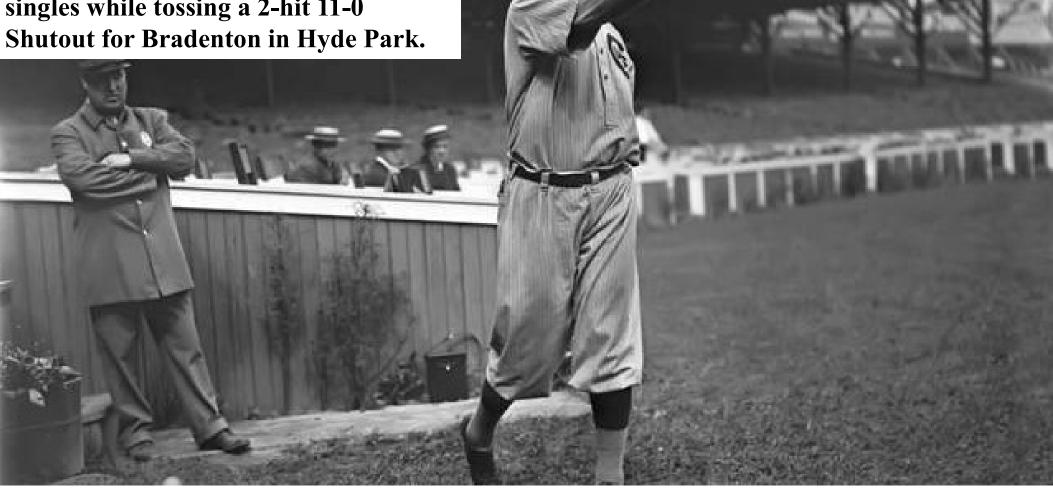
May 27 Doc Hoblitzell's 8th inning Grand Slam caps a 12-7 Mimosa win over Turin



July 10 Jake Stahl's 4th inning **GRAND SLAM is just** enough to carry Waukesha to a 5-4 win over Long Island




August 25 Orval Overall's GRAND SLAM surprises everyone as he also walks and singles while tossing a 2-hit 11-0 Shutout for Bradenton in Hyde Park.



September 6 Player-Manager Roy Hobbs hit a grand slam and drove in 5 runs with a single (2for-2). Reliever George Ferguson beaned Hobbs in his next at bat, knocking him out of the game, and was ejected as the Naps won 12-0 against Waukesha

1.1

September 13 Ty Cobb had a Grand Slam, 2 doubles and a single, driving in 6 runs as Buffalo thumps Turin 13-0







Teams scored double digit runs in 168 of our 1,231 games (one rainout) this year. Twice both teams scored in double digits (18-10 and 11-10). The most productive days came on

April 30 – Pittsburgh shuts out Long Island 22-0 July 8 – Hereford crushes Mexicali 20-2

> 10 Runs – 49 times 11 Runs – 37 times 12 Runs – 30 times 13 Runs – 18 times 14 Runs – 8 times 15 Runs – 9 times 16 Runs – 10 times 17 Runs – 4 times 18 Runs – 3 times 19+ Runs – 2 times Total – 170 times



Twenty-one (21) times a team cracked 20 or more base hits in one ball game this season. The most were the 25 banged out by Pittsburgh (4/30 @ LI) and Hereford (7/08 @ ME).

Hyde Park, Turin and South Starrucca each did it three times. Pittsburgh, Hereford, Mimosa and London each did it twice

Bradenton, Buffalo, Cleveland Spiders and Grand Rapids each did it once.









September 23 Hereford strands NINETEEN (19) runners but still wins in Buffalo by a 13-0 margin.



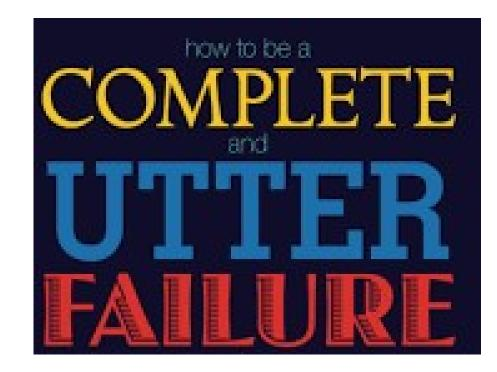
ALC: NOT CLARKED BY REAL PLACEMENT AND A REAL PLACEMENT.

* SLIDBOUT BUTWEET

CONTRACTOR OF THE OWNER.

Particular and the second seco

Twenty-three times this season, a team made six or more errors in one game, and in seven of those games they made a combined seven errors (Turin and Bergen twice, Bradenton, Long Island and Mexicali), but the toughest days were turned in by the Cleveland Naps (8 errors in 12 innings at Hyde Park); Long Island (8 errors in 12 innings in Bradenton on August 11) and Bergen (8 errors in regulation on June 18 versus Grand Rapids)







I made three (3) or more errors. In three (3) of those games, a player made four (4) errors:

June 29 – Kid Speer, Pitcher, CL August 11-Stuffy McInnis, 1B, LI Sept 4 – John Hummel, Shortstop, SO

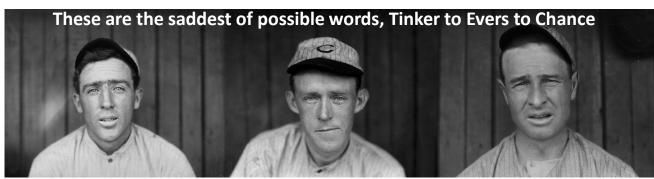




Bergen (June 7 at Waukesha, 4-1 win) and the Cleveland Naps (June 10 vs Grand Rapids in a 15-5 victory) each turned five double plays in a game.

Shortstop Freddie Parent and 1Bman Tim Jordan were involved in all five for Bergen,

as was Roy Hobbs, first baseman, for the Spiders.



We had NO TRIPLE PLAYS this season.





						>											
	10 - TCBA O	riging	190 🗖		X				400					ut la como d	100		
0-10	B910 - ICBA U	rigins	190			0-10	св910 - тсва о	rigins	190 🗆		\mathbf{X}	0-1	св910 - тсва о	rigins	190		
	The 20 -		with the										T I 00		241		
			Average						with the						with the		
	nignest	batung	Average		_		highest Or	1 Base	Percentag	je			nignest s	luggin	g Average		 . y
Rank	Name	Tm	Lg	AVG	PA	Rank	Name	Tm	Lg	OBP	PA	Rank	Name	Tm	Lg	SLG	PA
1	Cobb, T.	BU	TCBA	.383	671	1	Collins, E.	CL	TCBA	.466	661	1	Cobb, T.	BU	TCBA	.540	671
2	Collins, E.	CL	TCBA	.380	661	2	Cobb, T.	BU	TCBA	.437	671	2	Collins, E.	CL	TCBA	.481	661
3	Lajoie, N.	BR	TCBA	.342	510	3	Lajoie, N.	BR	TCBA	.398	510	3	Hoblitzell, D.	MI	TCBA	.462	584
4	Hoblitzell, D.	MI	TCBA	.336	584	4	Mitchell, M.	WA	TCBA	.397	617	4	Lajoie, N.	BR	TCBA	.461	510
5	Chase, H.	HP	TCBA	.326	522	5	Bush, D.	CS	TCBA	.396	704	5	Speaker, T.	PR	TCBA	.447	615
6	Mitchell, M.	WA	TCBA	.316	617	6	Doyle, L.	SO	TCBA	.385	552	6	Baker, H.	SO	TCBA	.447	579
7	Doyle, L.	SO	TCBA	.314	552	7	Wagner, H.	WA	TCBA	.384	621	7	Doyle, L.	SO	TCBA	.441	552
8	Lord, H.	HP	TCBA	.310	595	8	Bridwell, A.	CL	TCBA	.377	572	8	Mitchell, M.	WA	TCBA	.440	617
9	Crawford, S.	GW	TCBA	.308	676	9	Titus, J.	CS	TCBA	.376	661	9	Crawford, S.	GW	TCBA	.436	676
10	Hartzell, R.	HP	TCBA	.308	658	10	Hoblitzell, D.	MI	TCBA	.374	584	10	Wagner, H.	WA	TCBA	.423	621
11	Speaker, T.	PR	TCBA	.307	615	11	Evans, S.	SO	TCBA	.366	582	11	Dougherty, P.	ME	TCBA	.419	506
12	Hummel, J.	TU	TCBA	.306	593	12	Lennox, E.	TU	TCBA	.365	485	12	Hummel, J.	TU	TCBA	.406	593
13	Baker, H.	SO	TCBA	.304	579	13	Chase, H.	HP	TCBA	.365	522	13	Chase, H.	HP	TCBA	.393	522
14	Wagner, H.	WA	TCBA	.304	621	14	Ellis, R.	PR	TCBA	.363	636	14	Magee, S.	BU	TCBA	.390	589
15	Dougherty, P.	ME	TCBA	.303	506	15	Crawford, S.	GW	TCBA	.363	676	15	Tinker, J.	PR	TCBA	.385	553
16	Moriarty, G.	BU	TCBA	.300	521	16	Clarke, F.	MI	TCBA	.363	692	16	Lennox, E.	TU	TCBA	.382	485
17	Ellis, R.	PR	TCBA	.297	636	17	Egan, D.	MI	TCBA	.360	531	17	Davis, H.	BR	TCBA	.381	603
18	Hofman, S.	TU	TCBA	.294	603	18	Demmitt, R.	BE	TCBA	.358	518	18	Wilson, C.	SO	TCBA	.367	608
19	Bransfield, K.	CS	TCBA	.289	605	19	Baker, H.	SO	TCBA	.357	579	19	Ellis, R.	PR	TCBA	.366	636
20	Bridwell, A.	CL	TCBA	.287	572	20	Evers, J.	HH	TCBA	.354	480	20	Hofman, S.	TU	TCBA	.365	603
21	Gibson, G.	LT	TCBA	.280	563	21	Konetchy, E.	GW	TCBA	.353	669	21	Murphy, D.	PR	TCBA	.360	610
22	Lennox, E.	TU	TCBA	.279	485	22	Gibson, G.	LT	TCBA	.352	563	22	Murray, R.	TU	TCBA	.357	627
23	Egan, D.	MI	TCBA	.279	531	23	Hartzell, R.	HP	TCBA	.351	658		Steinfeldt, H.	CL	TCBA	.357	625
24	Bates, J.	GW	TCBA	.279	599	24	Davis, H.	BR	TCBA	.351	603	24	Clarke, F.	MI	TCBA	.353	692
25	Clarke, F.	MI	TCBA	.278	692	25	Speaker, T.	PR	TCBA	.347	615	25	Lord, H.	HP	TCBA	.351	595
26	Grant, E.	LT	TCBA	.274	684	26	Dougherty, P.	ME	TCBA	.347	506	26	Demmitt, R.	BE	TCBA	.349	518
27	Bush, D.	CS	TCBA	.274	704	27	Hofman, S.	TU	TCBA	.344	603	27	Bransfield, K.	CS	TCBA	.348	605
28	Jones, T.	SO	TCBA	.274	517	28	Magee, S.	BU	TCBA	.344	589	28	Hartzell, R.	HP	TCBA	.348	658
29	Murray, R.	TU	TCBA	.273	627	29	Bates, J.	GW	TCBA	.343	599	29	Bates, J.	GW	TCBA	.347	599
30	Davis, H.	BR	TCBA	.271	603	30	Steinfeldt, H.	CL	TCBA	.343	625	30	Moriarty, G.	BU	TCBA	.346	521

			with the Scored				The 30 p m	layers lost Hit				1			with the atted In		
Rank	Name	Tm	Lg	R	PA	Rank	Name	Tm	Lg	н	PA	Rank	Name	Tm	Lg	RBI	PA
1	Cobb, T.	BU	TCBA	122	671	1	Cobb, T.	BU	ТСВА	229	671	1	Baker, H.	SO	TCBA	111	579
2	Collins, E.	CL	TCBA	118	661	2	Collins, E.	CL	TCBA	210	661	2	Wilson, C.	SO	TCBA	106	608
3	Wagner, H.	WA	TCBA	117	621	3	Crawford, S.	GW	TCBA	189	676	3	Crawford, S.	GW	TCBA	104	676
4	Bush, D.	CS	TCBA	109	704	4	Hartzell, R.	HP	TCBA	187	658	4	Steinfeldt, H.	CL	TCBA	100	625
5	Byrne, B.	PR	TCBA	107	692	5	Hoblitzell, D.	MI	TCBA	179	584	5	Konetchy, E.	GW	TCBA	99	669
6	Murray, R.	TU	TCBA	106	627	6	Lord, H.	HP	TCBA	175	595	6	Speaker, T.	PR	TCBA	96	615
7	Evans, S.	SO	TCBA	104	582	7	Grant, E.	LT	TCBA	174	684	7	Collins, E.	CL	TCBA	88	661
8	Clarke, F.	MI	TCBA	99	692	8	Speaker, T.	PR	TCBA	171	615	8	Hoblitzell, D.	MI	TCBA	83	584
9	Crawford, S.	GW	TCBA	97	676	9	Mitchell, M.	WA	TCBA	169	617	9	Doyle, L.	SO	TCBA	82	552
10	Doyle, L.	SO	TCBA	96	552	10	Clarke, F.	MI	TCBA	167	692		Hummel, J.	TU	ТСВА	82	593
	Mitchell, M.	WA	TCBA	96	617	11	Ellis, R.	PR	TCBA	166	636		Schulte, W.	HP	TCBA	82	597
12	Bates, J.	GW	TCBA	94	599	12	Wagner, H.	WA	TCBA	163	621	12	Chase, H.	HP	TCBA	80	522
13	Hofman, S.	TU	TCBA	93	603	13	Hummel, J.	TU	TCBA	162	593		Davis, H.	BR	TCBA	80	603
14	Speaker, T.	PR	TCBA	92	615	14	Hofman, S.	TU	TCBA	159	603		Cobb, T.	BU	ТСВА	80	671
15	Devlin, A.	GW	TCBA	88	612	15	Lajoie, N.	BR	TCBA	158	510	15	Tinker, J.	PR	TCBA	79	553
16	Ellis, R.	PR	TCBA	87	636		Baker, H.	SO	TCBA	158	579	16	Mitchell, M.	WA	TCBA	77	617
17	Baker, H.	SO	TCBA	86	579		Bransfield, K.	CS	TCBA	158	605		Ellis, R.	PR	TCBA	77	636
	Sheckard, J.	HP	TCBA	86	660	18	Chase, H.	HP	TCBA	157	522	18	Raftery, T.	BE	TCBA	75	619
19	Leach, T.	CS	TCBA	85	702	19	Konetchy, E.	GW	TCBA	155	669	19	Burch, A.	LT	ТСВА	74	686
20	Murphy, D.	PR	TCBA	84	610		Leach, T.	CS	TCBA	155	702	20	Miller, D.	MI	ТСВА	72	585
21	Hoblitzell, D.	MI	TCBA	82	584		Bush, D.	CS	TCBA	155	704		Magee, S.	BU	ТСВА	72	589
	Lord, H.	HP	TCBA	82	595	22	Burch, A.	LT	TCBA	154	686		Stovall, G.	PR	ТСВА	72	612
23	Grant, E.	LT	TCBA	80	684	23	Doyle, L.	SO	TCBA	153	552	23	Lajoie, N.	BR	тсва	71	510
24	Bridwell, A.	CL	TCBA	79	572		Murray, R.	TU	TCBA	153	627		Gibson, G.	LT	ТСВА	71	563
	Burch, A.	LT	TCBA	79	686	25	Wilson, C.	SO	TCBA	149	608		Hartzell, R.	HP	TCBA	71	658
26	Davis, H.	BR	TCBA	78	603	26	Bates, J.	GW	TCBA	146	599	26	Niles, H.	WA	TCBA	70	533
	Wilson, C.	SO	TCBA	78	608		Murphy, D.	PR	TCBA	146	610		Hobbs, R.	CL	TCBA	70	610
	Hartzell, R.	HP	TCBA	78	658	28	Moriarty, G.	BU	TCBA	145	521	28	Titus, J.	CS	TCBA	69	661
29	Chase, H.	HP	TCBA	77	522		McConnell, A.	BU	TCBA	145	612			ers tie			
	2 play	ers tie	d at 76			30	Steinfeldt, H.	CL	TCBA	144	625		e pluj		- 1990 (1997) 		

U-TC	B910 - TCBA Ori	gins 1	909 🗖		
	The 32 pla	ayers v	vith the		
	most	Doubl	es		
Rank	Name	Tm	Lg	2B	PA
1	Cobb, T.	BU	TCBA	48	671
2	Wagner, H.	WA	TCBA	46	621
3	Lajoie, N.	BR	TCBA	45	510
4	Crawford, S.	GW	TCBA	42	676
5	Magee, S.	BU	TCBA	40	589
6	Dougherty, P.	ME	TCBA	36	506
	Baker, H.	SO	TCBA	36	579
8	Leach, T.	CS	TCBA	35	702
9	Raftery, T.	BE	TCBA	34	619
10	Steinfeldt, H.	CL	TCBA	30	625
11	Devlin, A.	GW	TCBA	29	612
	Sheckard, J.	HP	TCBA	29	660
13	McCormick, M.	ME	TCBA	28	439
	Tinker, J.	PR	TCBA	28	553
15	Titus, J.	CS	TCBA	27	661
16	Gibson, G.	LT	TCBA	26	563
	Bates, J.	GW	TCBA	26	599
	Hofman, S.	TU	TCBA	26	603
	Speaker, T.	PR	TCBA	26	615
	Collins, E.	CL	TCBA	26	661
21	Lyon, D.	HH	TCBA	24	527
	Abstein, B.	τu	TCBA	24	551
23	Lennox, E.	TU	TCBA	23	485
	Hinchman, B.	CL	TCBA	23	498
	Wood, W.	BR	TCBA	23	572
	Murphy, D.	PR	TCBA	23	610
	Sweeney, B.	LI	TCBA	23	614
	5 playe	rs tied	at 22		

The 37 players with the most TriplesRankNameTmLg3BPA1Mitchell, M.WATCBA196172Doolan, M.LTTCBA16577Baker, H.SOTCBA165794Magee, S.BUTCBA15589Davis, H.BRTCBA15603Crawford, S.GWTCBA15676
most TriplesRankNameTmLg3BPA1Mitchell, M.WATCBA196172Doolan, M.LTTCBA16577Baker, H.SOTCBA165794Magee, S.BUTCBA15589Davis, H.BRTCBA15603Crawford, S.GWTCBA15676
1 Mitchell, M. WA TCBA 19 617 2 Doolan, M. LT TCBA 16 577 Baker, H. SO TCBA 16 579 4 Magee, S. BU TCBA 15 589 Davis, H. BR TCBA 15 603 Crawford, S. GW TCBA 15 676
2 Doolan, M. LT TCBA 16 577 Baker, H. SO TCBA 16 579 4 Magee, S. BU TCBA 15 589 Davis, H. BR TCBA 15 603 Crawford, S. GW TCBA 15 676
Baker, H. SO TCBA 16 579 4 Magee, S. BU TCBA 15 589 Davis, H. BR TCBA 15 603 Crawford, S. GW TCBA 15 676
4 Magee, S. BU TCBA 15 589 Davis, H. BR TCBA 15 603 Crawford, S. GW TCBA 15 676
Davis, H. BR TCBA 15 603 Crawford, S. GW TCBA 15 676
Crawford, S. GW TCBA 15 676
7 Miller, D. MI TCBA 14 585
8 Tinker, J. PR TCBA 12 553
Raftery, T. BE TCBA 12 619
Clarke, F. MI TCBA 12 692
11 Heitmuller, H. TU TCBA 11 260
Stahl, J. WA TCBA 11 455
Hinchman, B. CL TCBA 11 498
Wilson, C. SO TCBA 11 608
Murray, R. TU TCBA 11 627
Cobb, T. BU TCBA 11 671
17 Murphy, D. PR TCBA 10 610
18 Knight, J. ME TCBA 9 437
Oldring, R. CL TCBA 9 454
Dougherty, P. ME TCBA 9 506
Lobert, H. HH TCBA 9 578
Hoblitzell, D. MI TCBA 9 584
McConnell, A. BU TCBA 9 612
Wagner, H. WA TCBA 9 621
Ellis, R. PR TCBA 9 636
Collins, E. CL TCBA 9 661
Leach, T. CS TCBA 9 702
10 players tied at 8

PU-TCB910 - TCBA Origins 19...

×

	The 30 pla most H				
Rank	Name	Tm	Lg	HR	PA
1	Speaker, T.	PR	TCBA	12	615
2	Hoblitzell, D.	MI	TCBA	9	584
	Meade, L.	BE	TCBA	9	599
4	Doyle, L.	SO	TCBA	8	552
	Cobb, T.	BU	TCBA	8	671
6	Hobbs, R.	CL	TCBA	7	610
7	McInnis, S.	LI	TCBA	6	311
	Hummel, J.	TU	TCBA	6	593
9	Becker, B.	SO	TCBA	5	544
	Wood, W.	BR	TCBA	5	572
	Wilson, C.	SO	TCBA	5	608
	Murray, R.	TU	TCBA	5	627
13	McLean, L.	TU	TCBA	4	330
	Stahl, J.	WA	TCBA	4	455
	Tinker, J.	PR	TCBA	4	553
	Schulte, W.	HP	TCBA	4	597
	Murphy, D.	PR	TCBA	4	610
	Collins, E.	CL	TCBA	4	661
19	Katon, N.	BU	TCBA	3	214
	Lord, B.	TU	TCBA	3	310
	McEneaney, J.	LI	TCBA	3	328
	Cree, B.	HH	TCBA	3	352
	McCormick, M.	ME	TCBA	3	439
	Tenney, F.	LT	TCBA	3	451
	Hoffman, D.	LT	TCBA	3	466
	Lennox, E.	TU	TCBA	3	485
	Demmitt, R.	BE	TCBA	3	518
	Engle, C.	HH	TCBA	3	520
	Chase, H.	HP	TCBA	3	522
	Mitchell, M.	WA	тсва	3	617

			with the				The 32 p	layers	with the				The 31 p	lavers	with the		
	ma	ost Wa	ks			most Hit By Pitch					most Stolen Bases						
Rank	Name	Tm	Lg	BB	PA	Rank	Name	Tm	Lg	HBP	PA	Rank	Name	Tm	Lg	SB	ASB
1	Bush, D.	CS	TCBA	110	704	1	Evans, S.	SO	TCBA	23	582	1	Collins, E.	CL	TCBA	68	92
2	Collins, E.	CL	TCBA	84	661	2	Titus, J.	CS	TCBA	21	661	2	Bescher, B.	CL	TCBA	66	85
3	Titus, J.	CS	TCBA	81	661	3	Lobert, H.	HH	TCBA	20	578	3	Mitchell, M.	WA	ТСВА	57	76
4	Clarke, F.	MI	TCBA	80	692	4	Barry, J.	ME	TCBA	18	525	4	Moriarty, G.	BU	TCBA	55	65
5	Konetchy, E.	GW	TCBA	79	669	5	Magee, S.	BU	TCBA	17	589		Bush, D.	CS	TCBA	55	69
6	Byrne, B.	PR	TCBA	76	692	6	Oldring, R.	CL	TCBA	16	454		Lord, H.	HP	TCBA	55	71
7	Mitchell, M.	WA	TCBA	73	617	7	Gessler, D.	MI	TCBA	15	472	7	Parent, F.	BE	TCBA	49	60
8	Wagner, H.	WA	TCBA	72	621		Jones, T.	SO	TCBA	15	517	1.000	Murray, R.	TU	TCBA	49	62
9	Bridwell, A.	CL	TCBA	69	572		Byrne, B.	PR	TCBA	15	692	9	Cobb, T.	BU	тсва	45	66
10	Evans, S.	SO	TCBA	68	582	10	Knabe, O.	GW	TCBA	14	423	10	Speaker, T.	PR	TCBA	44	59
	Leach, T.	CS	TCBA	68	702		Hoffman, D.	LT	TCBA	14	466	11	Chase, H.	HP	TCBA	42	53
12	McIntyre, M.	CS	TCBA	67	570	12	Stahl, J.	WA	TCBA	13	455	1.00	Lobert, H.	HH	TCBA	42	53
	Raftery, T.	BE	TCBA	67	619	13	Sullivan, B.	HP	TCBA	12	287	13	Barbeau, J.	BE	TCBA	39	50
14	Sheckard, J.	HP	TCBA	66	660		Keeler, W.	LT	TCBA	12	364	14	Burch, A.	LT	тсва	38	51
15	Hahn, E.	HH	TCBA	65	608		Elberfeld, K.	BR	TCBA	12	424		Byrne, B.	PR	тсва	38	52
16	Jordan, T.	BE	TCBA	64	379		Hinchman, B.	CL	TCBA	12	498	16	Chance, F.	ME	TCBA	36	39
17	Evers, J.	HH	TCBA	63	480		Niles, H.	WA	TCBA	12	533	1.000	Dougherty, P.	ME	тсва	36	48
18	Ellis, R.	PR	TCBA	62	636	18	Altizer, D.	WA	TCBA	11	295	18	Tinker, J.	PR	тсва	35	50
	Burch, A.	LT	TCBA	62	686		Collins, E.	CL	TCBA	11	661	19	Austin, J.	WA	тсва	34	50
20	Demmitt, R.	BE	TCBA	61	518	20	Roth, F.	BE	TCBA	10	354	20	Bates, J.	GW	тсва	33	39
	Davis, H.	BR	TCBA	61	603		Bescher, B.	CL	TCBA	10	484	21	Hoffman, D.	LT	тсва	32	42
	Steinfeldt, H.	CL	TCBA	61	625		Baker, H.	SO	TCBA	10	579		Magee, S.	BU	тсва	32	43
23	Hoffman, D.	LT	TCBA	59	466		Devlin, A.	GW	TCBA	10	612		McConnell, A.	BU	тсва	32	44
	Barbeau, J.	BE	TCBA	59	623	24	Howard, D.	ME	TCBA	9	246	24	Niles, H.	WA	TCBA	31	36
	Cobb, T.	BU	TCBA	59	671		Stephens, J.	MI	TCBA	9	437	25	Crawford, S.	GW	TCBA	30	36
26	Lennox, E.	TU	TCBA	58	485	26	Starr, C.	CS	TCBA	8	315		Wagner, H.	WA	тсва	30	45
	Engle, C.	HH	TCBA	58	520		Lajoie, N.	BR	TCBA	8	510	27	Davis, H.	BR	TCBA	29	34
	Lobert, H.	HH	TCBA	58	578		Davis, H.	BR	TCBA	8	603	1.000	Elberfeld, K.	BR	TCBA	29	38
29	Bescher, B.	CL	TCBA	57	484		4 play	ers tie	d at 7				3 playe				
	Egan, D.	MI	TCBA	57	531												

6	-	

D-TC	10 - TCBA Or	rigins '	190 🗖		
	The 34 pl	overe	with the		
	most S				
Rank	Name	Tm	Lg	SH	PA
1	Bransfield, K.	CS	TCBA	27	605
2	Purtell, B.	CS	тсва	22	423
	Bates, J.	GW	TCBA	22	599
	Leach, T.	CS	TCBA	22	702
5	Williams, J.	ME	TCBA	20	477
	Tannehill, L.	ME	TCBA	20	531
7	McConnell, G.	LI	TCBA	19	301
	Hummel, J.	TU	TCBA	19	593
	McBride, G.	BU	TCBA	19	602
	Bush, D.	CS	TCBA	19	704
11	Steinfeldt, H.	CL	TCBA	18	625
12	Huggins, M.	WA	TCBA	17	374
	Barbeau, J.	BE	TCBA	17	623
14	Titus, J.	CS	TCBA	16	661
15	Starr, C.	CS	TCBA	15	315
	Storke, A.	GW	TCBA	15	338
	Shean, D.	HP	TCBA	15	450
	Niles, H.	WA	TCBA	15	533
19	Osteen, C.	HH	TCBA	14	364
	Downey, T.	SO	TCBA	14	372
	Elberfeld, K.	BR	TCBA	14	424
	Murphy, D.	PR	TCBA	14	610
	Byrne, B.	PR	TCBA	14	692
24	Thomas, I.	PR	TCBA	13	328
	Austin, J.	WA	TCBA	13	521
	Barry, J.	ME	TCBA	13	525
	McIntyre, M.	CS	TCBA	13	570
	7 playe	rs tied	at 12		

📦 U-ТС	1910 - TCBA C	Drigins	s 1909		
	The 34 p most S				
	most S	acrific	e Files	and the	
Rank	Name	Tm	Lg	SF	PA
1	Wood, W.	BR	TCBA	13	572
2	Oldring, R.	CL	TCBA	12	454
	Wilson, C.	SO	TCBA	12	608
4	Hummel, J.	TU	TCBA	11	593
	Speaker, T.	PR	TCBA	11	615
	Steinfeldt, H.	CL	TCBA	11	625
	Ellis, R.	PR	TCBA	11	636
8	Davis, H.	BR	тсва	10	603
9	McLean, L.	τu	TCBA	9	330
	Merkle, F.	BU	тсва	9	606
11	Barry, J.	ME	тсва	8	525
	Hoblitzell, D.	MI	тсва	8	584
	Lord, H.	HP	ТСВА	8	595
	Hofman, S.	TU	TCBA	8	603
15	Wallace, B.	HP	TCBA	7	373
	Lennox, E.	τU	TCBA	7	485
	Chase, H.	HP	TCBA	ż	522
	Baker, H.	so	TCBA	7	579
	Collins, E.	CL	TCBA	÷ 7	661
	15 play				001
	i 5 piay	ors de	a at o		

Woody Wood leads in SF

🕞 U-TCB910 - TCBA Origins 1909... 📃 💷 💌

	The 440 most Awarded		s with the on Interfe		
Rank	Name	Tm	Lg	AFOE	PA
1	Bell, G.	GW	TCBA	1	87
	Bender, C.	BU	TCBA	1	115
	Moriarty, B.	MI	TCBA	1	121
	Howard, D.	ME	TCBA	1	246
	Lord, B.	TU	TCBA	1	310
	Roth, F.	BE	TCBA	1	354
	Clymer, O.	BE	TCBA	1	382
	Stahl, J.	WA	TCBA	1	455
	Dougherty, P.	ME	TCBA	1	506
	Lyon, D.	HH	TCBA	1	527
	Doyle, L.	SO	TCBA	1	552
	Tinker, J.	PR	TCBA	1	553
	Criger, L.	BU	TCBA	1	565
	Wagner, H.	WA	TCBA	1	621
	Ellis, R.	PR	TCBA	1	636
	Titus, J.	CS	тсва	1	661
	Grant, E.	LT	TCBA	1	684
	Clarke, F.	MI	TCBA	1	692
		ayers t	tied at 0		

	È		1	5	8	
--	---	--	---	---	---	--

						1									5		
🗗 U-ТС	B910 - TCBA O	rigins	190 🗖		X	🗗 U-ТС	в910 - тсва о	rigins	190 🗖		X	₽ U-1	СВ910 - ТСВА О	rigins	190 🗖		
	The 30 p						In call the second s		with the				The 43 p	Contraction of the second s			
	most	Total E	Bases				highest On	Base P	ius siuggi	ing			longest Hitti	ng Stre	ak Season		
Rank	Name	Tm	Lg	тв	PA	Rank	Name	Tm	Lg	OPS	PA	Rank	Name	Tm	Lg	G	PA
1	Cobb, T.	BU	TCBA	323	671	1	Cobb, T.	BU	TCBA	.978	671	1	Collins, E.	CL	TCBA	25	661
2	Crawford, S.	GW	TCBA	267	676	2	Collins, E.	CL	TCBA	.947	661	2	Wagner, H.	WA	TCBA	20	621
3	Collins, E.	CL	TCBA	266	661	3	Lajoie, N.	BR	TCBA	.859	510	3	Parent, F.	BE	TCBA	17	557
4	Speaker, T.	PR	TCBA	249	615	4	Mitchell, M.	WA	TCBA	.837	617		Hoblitzell, D.	MI	TCBA	17	584
5	Hoblitzell, D.	MI	TCBA	246	584	5	Hoblitzell, D.	MI	TCBA	.835	584		Mitchell, M.	WA	TCBA	17	617
6	Mitchell, M.	WA	TCBA	235	617	6	Doyle, L.	SO	TCBA	.825	552		Ellis, R.	PR	TCBA	17	636
7	Baker, H.	SO	TCBA	232	579	7	Wagner, H.	WA	TCBA	.807	621	7	McConnell, A.	BU	TCBA	15	612
8	Wagner, H.	WA	TCBA	227	621	8	Baker, H.	SO	TCBA	.804	579	8	Tinker, J.	PR	TCBA	14	553
9	Doyle, L.	SO	TCBA	215	552	9	Crawford, S.	GW	TCBA	.799	676	9	Moriarty, G.	BU	TCBA	13	521
	Hummel, J.	TU	TCBA	215	593	10	Speaker, T.	PR	TCBA	.794	615		Doyle, L.	SO	TCBA	13	552
11	Lajoie, N.	BR	TCBA	213	510	11	Dougherty, P.	ME	TCBA	.766	506		Speaker, T.	PR	TCBA	13	615
12	Clarke, F.	MI	TCBA	212	692	12	Chase, H.	HP	TCBA	.758	522		Grant, E.	LT	TCBA	13	684
13	Hartzell, R.	HP	TCBA	211	658	13	Hummel, J.	TU	TCBA	.748	593	13	Egan, D.	MI	TCBA	12	531
14	Leach, T.	CS	TCBA	208	702	14	Lennox, E.	TU	TCBA	.747	485		Miller, D.	MI	TCBA	12	585
15	Wilson, C.	SO	TCBA	206	608	15	Magee, S.	BU	TCBA	.734	589		Steinfeldt, H.	CL	TCBA	12	625
16	Ellis, R.	PR	тсва	204	636	16	Davis, H.	BR	TCBA	.731	603		Cobb, T.	BU	TCBA	12	671
17	Grant, E.	LT	TCBA	202	684	17	Ellis, R.	PR	TCBA	.729	636		Crawford, S.	GW	TCBA	12	676
18	Murphy, D.	PR	TCBA	201	610	18	Clarke, F.	MI	TCBA	.716	692		Clarke, F.	MI	TCBA	12	692
19	Murray, R.	τU	TCBA	200	627	19	Titus, J.	CS	TCBA	.712	661	19	Carrigan, B.	CS	TCBA	11	316
20	Tinker, J.	PR	TCBA	199	553	20	Hofman, S.	TU	TCBA	.709	603		Shean, D.	HP	TCBA	11	450
21	Lord, H.	HP	TCBA	198	595	21	Bridwell, A.	CL	TCBA	.709	572		Dooin, R.	SO	TCBA	11	452
	Davis, H.	BR	TCBA	198	603	22	Demmitt, R.	BE	TCBA	.707	518		Lajoie, N.	BR	TCBA	11	510
23	Magee, S.	BU	TCBA	197	589	23	Bush, D.	CS	TCBA	.705	704		Abstein, B.	TU	TCBA	11	551
20	Hofman, S.	TU	TCBA	197	603	24	Steinfeldt, H.	CL	TCBA	.700	625		Bates, J.	GW	TCBA	11	599
25	Dougherty, P.	ME	TCBA	195	506	25	Hartzell, R.	HP	TCBA	.698	658		Hartzell, R.	HP	TCBA	11	658
26	Bransfield, K.	CS	тсва	190	605	26	Murray, R.	TU	TCBA	.695	627		Burch, A.	LT	TCBA	11	686
20	Steinfeldt, H.	CL	тсва	190	625	27	Evers, J.	HH	TCBA	.694	480		Byrne, B.	PR	TCBA	11	692
28	Chase, H.	HP	тсва	189	522	28	Gibson, G.	LT	тсва	.692	563		16 play				and the second
20	Konetchy, E.	GW	тсва	188	669	29	Bates, J.	GW	TCBA	.690	599						
30	Miller, D.	MI	TCBA	187	585	30	Lord, H.	HP	TCBA	.682	595						
50	miller, D.	IVII	ICDA	107	305												



U-TC	B910 - TCBA Ori	gins 1	9 🗖		X	D-TC	CB910 - TCBA Ori	gins 1	909 MLB	- Pitc		😭υ-τα	CB910 - TCBA Ori	igins 1	909 MLB		
	The 31 pla mos	yers w t Wins					lowest Ear		s with the un Averaç					olayers t Strike	with the eouts		
Rank	Name	Tm	Lg	W	L	Rank	Name	Tm	Lg	ERA	IP	Rank	Name	Tm	Lg	SO	IP
1	Overall, O.	BR	TCBA	27	7	1	Overall, O.	BR	TCBA	1.12	322.0	1	Rucker, N.	LT	TCBA	272	304.1
2	Mathewson, C.	CL	TCBA	26	8	2	Krause, H.	HP	TCBA	1.32	231.0	2	Brown, T.	BE	TCBA	242	363.1
3	Camnitz, H.	BR	TCBA	24	12	3	Bender, C.	BU	TCBA	1.34	294.2	3	Overall, O.	BR	TCBA	238	322.0
4	McQuillan, G.	PR	TCBA	23	8	4	Mathewson, C.	CL	TCBA	1.37	314.2	4	Ames, R.	нн	TCBA	205	242.2
	Bender, C.	BU	TCBA	23	10	5	Walsh, E.	CS	TCBA	1.50	258.0	5	Bender, C.	BU	TCBA	186	294.2
	Rucker, N.	LT	TCBA	23	10	6	Brown, T.	BE	TCBA	1.54	363.1	6	Moore, E.	нн	TCBA	182	288.1
	Smith, F.	LT	TCBA	23	13	7 8	Powell, J.	MI LT	TCBA TCBA	1.60 1.72	264.1 341.0	7	Mathewson, C.	CL	TCBA	181	314.2
	Willis, V.	BR	TCBA	23	14	9	Smith, F. McQuillan, G.	PR	TCBA	1.72	280.0	8	Smith, F.	LT	TCBA	172	341.0
	Brown, T.	BE	TCBA	23	15	9 10	Reulbach, E.	MI	ТСВА	1.80	291.0	9	Waddell, R.	PR	TCBA	164	253.2
10	Morgan, C.	CS	тсва	22	16	11	Joss, A.	WA	тсва	1.89	262.2	10	Fromme, A.	PR	TCBA	160	298.2
11	Reulbach, E.	MI	TCBA	21	11	12	Summers, E.	BE	TCBA	1.92	300.2	11	Camnitz, H.	BR	TCBA	154	304.1
10000	Fromme, A.	PR	TCBA	21	13	12	Young, C.	TU	тсва	1.95	318.2	12	Moren, L.	ME	TCBA	150	279.0
13	Krause, H.	HP	TCBA	20	7	14	Maddox, N.	CS	TCBA	1.93	214.0	13	Mullin, G.	SO	TCBA	149	278.1
	Walsh, E.	CS	TCBA	20	8	14	Camnitz, H.	BR	TCBA	2.01	304.1	14	Johnson, W.	TU	TCBA	145	281.1
	Plank, E.	TU	TCBA	20	11	16	Leifield, L.	WA	тсва	2.01	224.1	15	Raymond, B.	BU	TCBA	143	308.0
16	Joss, A.	WA	TCBA	19	9	17	Moore, E.	НН	TCBA	2.05	288.1	16	Berger, H.	GW	TCBA	140	231.2
100	Young, C.	TU	TCBA	19	17	18	Moren, L.	ME	TCBA	2.00	279.0		Reulbach, E.	MI	TCBA	140	291.0
18	Waddell, R.	PR	TCBA	18	11	19	Cicotte, E.	GW	TCBA	2.00	170.0	18	McQuillan, G.	PR	TCBA	139	280.0
	Powell, J.	MI	TCBA	18	13	20	Plank, E.	TU	TCBA	2.14	289.2		Plank, E.	TU	TCBA	139	289.2
	Mullin, G.	SO	TCBA	18	15	20	Corridon, F.	PR	TCBA	2.14	188.2	20	Scott, J.	ME	TCBA	130	244.1
21	Lake, J.	LT	TCBA	17	6	22	Gaspar, H.	CS	TCBA	2.15	253.2	21	Bell, G.	GW	TCBA	127	224.2
	Willett, E.	SO	TCBA	17	14	23	Mullin, G.	so	TCBA	2.20	278.1	22	Krause, H.	HP	TCBA	126	231.0
	Raymond, B.	BU	TCBA	17	18	24	Fromme, A.	PR	TCBA	2.29	298.2	23	Ewing, B.	HP	TCBA	125	241.2
24	Ewing, B.	HP	TCBA	16	7	25	Rucker, N.	LT	TCBA	2.34	304.1	24	Wiltse, H.	BE	TCBA	121	276.2
	Berger, H.	GW	TCBA	16	10	26	Morgan, C.	CS	TCBA	2.34	326.2	25	Groom, B.	SO	TCBA	119	207.2
	Gaspar, H.	CS	тсва	16	11	27	Wiltse, H.	BE	TCBA	2.34	276.2	07	Pfiester, J.	CL	TCBA	119	222.2
	5 players	s tied a	at 15			28	Pfiester, J.	CL	TCBA	2.34	222.2	27	Walsh, E.	CS	TCBA	118	258.0
						29	Lake, J.	LT	TCBA	2.35	241.0	28	Lake, J.	LT	TCBA	116	241.0
						30	Willis, V.	BR	TCBA	2.37	295.2	29	Marquard, R.	BU	TCBA	113	122.2
								Div	100A	2.07	200.2		McIntire, H.	ME	TCBA	113	197.1

🗗 U-ТС	B910 - TCBA Ori	igins 1	190 🗖			₽0-то	B910 - TCBA Ori	gins 1	9		X	😭 U-ТС	8910 - TCBA Ori	gins 1	909		×
	The 31 p most G						The 34 pla most Com						The 34 p most	ayers Shuto			
Rank	Name	Tm	Lg	GS	IP-s	Rank	Name	Tm	Lg	CG	GS	Rank	Name	Tm	Lg	SHO	GS
1	Brown, T.	BE	TCBA	41	347.0	1	Morgan, C.	CS	TCBA	30	34	1	Overall, O.	BR	TCBA	9	37
2	Young, C.	TU	TCBA	40	318.2		Mathewson, C.	CL	TCBA	30	35	2	McQuillan, G.	PR	TCBA	8	31
3	Raymond, B.	BU	TCBA	39	305.0	3	McQuillan, G.	PR	TCBA	26	31	3	Bender, C.	BU	TCBA	7	32
4	Smith, F.	LT	TCBA	38	333.1	4	Walsh, E.	CS	TCBA	25	29		Fromme, A.	PR	TCBA	7	35
	Summers, E.	BE	TCBA	38	300.2		Bender, C.	BU	TCBA	25	32		Mathewson, C.	CL	TCBA	7	35
	Camnitz, H.	BR	TCBA	38	296.1		Smith, F.	LT	TCBA	25	38		Summers, E.	BE	TCBA	7	38
	Johnson, W.	TU	TCBA	38	272.2	7	Raymond, B.	BU	TCBA	24	39	7	Ewing, B.	HP	TCBA	6	31
	Mullin, G.	SO	TCBA	38	269.0		Brown, T.	BE	TCBA	24	41		Moren, L.	ME	TCBA	6	32
9	Overall, O.	BR	TCBA	37	313.2	9	Joss, A.	WA	TCBA	23	29		Powell, J.	MI	TCBA	6	33
	Willis, V.	BR	TCBA	37	288.2		Moore, E.	HH	TCBA	23	32		Raymond, B.	BU	TCBA	6	39
	Willett, E.	SO	тсва	37	246.1		Rucker, N.	LT	TCBA	23	35		Brown, T.	BE	TCBA	6	41
12	Plank, E.	τu	TCBA	36	285.0		Overall, O.	BR	TCBA	23	37	12	Maddox, N.	CS	TCBA	5	25
13	Mathewson, C.	CL	TCBA	35	309.2	13	Gaspar, H.	CS	TCBA	22	27		Bell, G.	GW	TCBA	5	28
	Rucker, N.	LT	TCBA	35	296.1		Fromme, A.	PR	TCBA	22	35		Plank, E.	ΤU	TCBA	5	36
	Fromme, A.	PR	TCBA	35	296.0		Reulbach, E.	MI	TCBA	22	35		Camnitz, H.	BR	TCBA	5	38
	Reulbach, E.	М	тсва	35	289.2	16	Maddox, N.	CS	TCBA	21	25		Young, C.	TU	TCBA	5	40
	Wiltse, H.	BE	тсва	35	273.2		Moren, L.	ME	TCBA	21	32	17	Mattern, A.	LT	TCBA	4	14
18	Morgan, C.	CS	ТСВА	34	306.2	18	Ames, R.	HH	тсва	20	28		Killian, E.	GW	TCBA	4	24
19	Powell, J.	MI	TCBA	33	262.1		Waddell, R.	PR	TCBA	20	32		Burns, B.	TU	TCBA	4	25
20	Bender, C.	BU	TCBA	32	279.0	20	Wiltse, H.	BE	TCBA	19	35		Joss, A.	WA	TCBA	4	29
	Moore, E.	HH	TCBA	32	273.1		Plank, E.	TU	TCBA	19	36		Walsh, E.	CS	TCBA	4	29
	Moren, L.	ME	TCBA	32	268.0		Summers, E.	BE	TCBA	19	38		Lake, J.	LT	TCBA	4	30
	Waddell, R.	PR	TCBA	32	253.2		Young, C.	TU	тсва	19	40		Scott, J.	ME	TCBA	4	31
24	McQuillan, G.	PR	тсва	31	275.2	24	White, D.	LI	TCBA	18	21		Waddell, R.	PR	TCBA	4	32
100	Scott, J.	ME	TCBA	31	243.2	25	Bell, G.	GW	TCBA	17	28		Morgan, C.	CS	TCBA	4	34
	Ewing, B.	HP	TCBA	31	237.2		Scott, J.	ME	TCBA	17	31		Reulbach, E.	MI	TCBA	4	35
27	Lake, J.	LT	TCBA	30	238.1		8 player	s tied	at 16				Rucker, N.	LT	TCBA	4	35
	Wright, L.	L	TCBA	30	200.2								Mullin, G.	SO	TCBA	4	38
	3 playe			0.00									Smith, F.	LT	TCBA	4	38
	o pluje													ers tied	at 3		

2	88						6						(
	U-TC	B910 - TCBA Orio	gins 1	909 MLB			₩0-тс	B910 - TCBA Ori	igins 1	909 MLB.	🗖		😭 и-тс	B910 - TCBA Orig	ins 19	09 MLB		
		The 20 m				_		The 20	playor	s with the				The 30 p	lavore	with the		
		The 30 pl most Inn								er 9 Inning	s			highest Strik			igs	
	Rank	Name	Tm	Lg	IP	G	Rank	Name	Tm	Lg	BB/9	IP	Rank	Name	Tm	Lg	SO/9	IP
	1	Brown, T.	BE	TCBA	363.1	47	1	Phillippe, D.	BR	TCBA	.9	113.0	1	Marquard, R.	BU	тсва	8.3	122.2
	2	Smith, F.	LT	TCBA	341.0	44	2	Mathewson, C.	CL	TCBA	1.3	314.2	2	Rucker, N.	LT	TCBA	8.0	304.1
	3	Morgan, C.	CS	TCBA	326.2	44	3	Joss, A.	WA	TCBA	1.4	262.2	3	Lafitte, E.	LI	TCBA	7.6	61.1
	4	Overall, O.	BR	TCBA	322.0	43	4	Maddox, N.	CS	TCBA	1.5	214.0	4	Ames, R.	нн	TCBA	7.6	242.2
1.1	5	Young, C.	TU	TCBA	318.2	40	5	Speer, K.	CL	TCBA	1.6	119.2	5	Steele, E.	ME	TCBA	6.7	71.2
	6	Mathewson, C.	CL	TCBA	314.2	38	6	Suggs, G.	ME	TCBA	1.6	56.1	6	Overall, O.	BR	TCBA	6.7	322.0
	7	Raymond, B.	BU	TCBA	308.0	42	7	McQuillan, G.	PR	TCBA	1.6	280.0	7	Suter, R.	MI	TCBA	6.5	98.0
	8	Rucker, N.	LT	TCBA	304.1	39	8	Olmstead, F.	HP	TCBA	1.6	60.0	8	Dygert, J.	МІ	TCBA	6.5	141.1
		Camnitz, H.	BR	TCBA	304.1	43	9	Brown, T.	BE	TCBA	1.7	363.1	9	Vickers, R.	LI	TCBA	6.2	65.1
1 8	10	Summers, E.	BE	TCBA	300.2	38	10	Sparks, T.	SO	TCBA	1.7	121.2	10	Adams, B.	ME	тсва	6.0	136.1
	11	Fromme, A.	PR	TCBA	298.2	37	11	Higgins, E.	LI	TCBA	1.8	171.0	11	Brown, T.	BE	тсва	6.0	363.1
	12	Willis, V.	BR	TCBA	295.2	42	12	Campbell, B.	WA	TCBA	1.9	174.1	12	Waddell, R.	PR	тсва	5.8	253.2
	13	Bender, C.	BU	TCBA	294.2	37	13	Leever, S.	MI	TCBA	1.9	80.2	13	Suggs, G.	ME	TCBA	5.8	56.1
	14	Reulbach, E.	MI	TCBA	291.0	37	14	Smith, C.	HP	TCBA	1.9	149.2	14	Collins, R.	BU	TCBA	5.7	77.1
	15	Plank, E.	TU	TCBA	289.2	38	15	Hughes, L.	PR	TCBA	2.0	115.1	15	Bender, C.	BU	тсва	5.7	294.2
	16	Moore, E.	нн	TCBA	288.1	39	16	Gaspar, H.	CS	TCBA	2.0	253.2	16	Moore, E.	HH	тсва	5.7	288.1
	17	Johnson, W.	TU	TCBA	281.1	44	17	Summers, E.	BE	TCBA	2.0	300.2	17	White, K.	нн	тсва	5.7	141.0
	18	McQuillan, G.	PR	TCBA	280.0	36	18	Stremmel, P.	LI	тсва	2.0	58.1	18	Bailey, B.	LT	тсва	5.5	133.1
	19	Moren, L.	ME	TCBA	279.0	36	19	Bender, C.	BU	TCBA	2.0	294.2	19	Berger, H.	GW	тсва	5.4	231.2
	20	Mullin, G.	SO	TCBA	278.1	44	20	Suter, R.	MI	TCBA	2.0	98.0	20	Hughes, T.	CL	TCBA	5.4	135.1
	21	Wiltse, H.	BE	TCBA	276.2	37	21	Berger, H.	GW	TCBA	2.1	231.2	21	Scanlan, D.	HP	TCBA	5.4	127.1
	22	Powell, J.	MI	TCBA	264.1	35	22	Leifield, L.	WA	TCBA	2.1	224.1	22	Ferguson, G.	WA	TCBA	5.4	112.1
	23	Joss, A.	WA	TCBA	262.2	35	23	Mattern, A.	LT	TCBA	2.1	128.1	23	Howell, H.	BE	TCBA	5.3	86.1
	24	Walsh, E.	CS	TCBA	258.0	31	24	Hughes, T.	CL	TCBA	2.1	135.1	24	Rhodes, C.	CS	TCBA	5.2	91.1
	25	Willett, E.	SO	TCBA	255.0	45	25	Arellanes, F.	BE	TCBA	2.2	244.0	25	Coveleski, H.	CL	TCBA	5.2	149.1
	26	Waddell, R.	PR	TCBA	253.2	32	26	Sallee, S.	HP	TCBA	2.2	231.1	26	Higginbotham, I.	ME	TCBA	5.2 5.2	99.0 314.2
	~	Gaspar, H.	CS	TCBA	253.2	36	27	Powell, J.	MI	TCBA	2.2 2.2	264.1	27	Mathewson, C.	CL	TCBA	5.∠ 5.2	314.2 207.2
	28	Scott, J.	ME	TCBA	244.1	32	28	Owen, F.	LI	TCBA	2.2	74.1	28 29	Groom, B.	SO	TCBA TCBA	5.2 5.2	207.2
	29	Arellanes, F.	BE	TCBA	244.0	44	29 30	Krause, H.	HP TU	TCBA TCBA	2.2	231.0 222.0	30	McIntire, H. Bell, G.	ME GW	ТСВА	5.2 5.1	197.1 224.2
	30	Ames, R.	HH	TCBA	242.2	32	30	Burns, B.	10	ICBA	2.2	222.0	30	Bell, G.	GW	ICBA	5.1	224.2
			_	_	_				_	_	_							

2 🔲	8	m	

.......

🖓 υ-το	B910 - TCBA Ori	gins 1	909 M[×
	The 30 highest S		rs with the uts to Wa		
Rank	Name	Tm	Lg	SO/BB	IP
1	Brown, T.	BE	TCBA	3.6	363.1
2	Mathewson, C.	CL	TCBA	3.5	314.2
3	Suter, R.	MI	TCBA	3.2	98.0
4	Phillippe, D.	BR	TCBA	3.0	113.0
	Suggs, G.	ME	TCBA	3.0	56.1
6	Bender, C.	BU	TCBA	2.8	294.2
7	Rucker, N.	LT	TCBA	2.7	304.1
8	Lafitte, E.	LI	TCBA	2.7	61.1
9	Overall, O.	BR	TCBA	2.6	322.0
10	Berger, H.	GW	TCBA	2.6	231.2
11	McQuillan, G.	PR	TCBA	2.6	280.0
12	Adams, B.	ME	TCBA	2.5	136.1
13	Steele, E.	ME	TCBA	2.5	71.2
14	Hughes, T.	CL	TCBA	2.5	135.1
15	Waddell, R.	PR	TCBA	2.4	253.2
16	Marquard, R.	BU	TCBA	2.4	122.2
17	Collins, R.	BU	TCBA	2.3	77.1
18	Howell, H.	BE	TCBA	2.3	86.1
19	Ames, R.	HH	TCBA	2.3	242.2
20	Moore, E.	HH	TCBA	2.1	288.1
21	Bell, G.	GW	TCBA	2.1	224.2
22	Krause, H.	HP	TCBA	2.1	231.0
23	Speer, K.	CL	TCBA	2.1	119.2
24	Smith, C.	HP	TCBA	2.1	149.2
25	Pfiester, J.	CL	TCBA	2.0	222.2
26	Vickers, R.	LI	TCBA	2.0	65.1
27	Smith, F.	LT	TCBA	1.9	341.0
28	Hughes, L.	PR	TCBA	1.9	115.1
29	Sparks, T.	SO	TCBA	1.9	121.2
30	Camnitz, H.	BR	тсва	1.9	304.1

· · · · · · ·

....

0-1C	B910 - TCBA Ori	gins 1	1909 MILB	- Pitc	hing
	The 31 pl				
Rank	most Ga	Tm	Lg	G	IF
1	Krause, H.	HP	TCBA	48	231.0
	Brown, T.	BE	TCBA	47	363.
2 3	Willett, E.	SO	TCBA	45	255.0
4	Smith, F.	LT	TCBA	44	341.0
	Morgan, C.	CS	TCBA	44	326.2
	Johnson, W.	TU	TCBA	44	281.1
	Mullin, G.	SO	TCBA	44	278.
	Arellanes, F.	BE	TCBA	44	244.0
9	Overall, O.	BR	TCBA	43	322.0
-	Camnitz, H.	BR	TCBA	43	304.
11	Raymond, B.	BU	TCBA	42	308.
	Willis, V.	BR	тсва	42	295.
13	Young, C.	TU	тсва	40	318.
	Sallee, S.	HP	тсва	40	231.
	Groom, B.	SO	тсва	40	207.
	Rowan, J.	TU	тсва	40	104.
	Brandom, C.	TU	TCBA	40	44.
18	Rucker, N.	LT	тсва	39	304.
	Moore, E.	HH	TCBA	39	288.
	Burns, B.	TU	тсва	39	222.
	Crandall, D.	SO	тсва	39	54.
	Hagerman, R.	SO	тсва	39	51.
23	Mathewson, C.	CL	TCBA	38	314.
	Summers, E.	BE	TCBA	38	300.
	Plank, E.	TU	тсва	38	289.
	Richie, L.	MI	TCBA	38	175.
	Higgins, E.	LI	TCBA	38	171.
	4 playe	rs tied	at 37		

😭 U-TCB910 - TCBA Origins 1909... 💼 📼 💌 The 36 players with the

	most Gan	nes Fin	ished		
Rank	Name	Tm	Lg	GF	GIR
1	Brandom, C.	TU	TCBA	29	40
2	Wood, W.	BR	TCBA	22	25
	Higginbotham, I.	ME	TCBA	22	28
	Hagerman, R.	SO	TCBA	22	39
5	Van Dyke, B.	HH	TCBA	21	23
6	Krause, H.	HP	TCBA	20	23
	Dubuc, J.	GW	TCBA	20	27
8	Upp, J.	WA	TCBA	18	20
9	Suggs, G.	ME	TCBA	17	19
	Works, R.	PR	TCBA	17	21
	Kroh, R.	SO	TCBA	17	25
	Liebhardt, G.	BU	TCBA	17	25
13	Arellanes, F.	BE	TCBA	16	18
	Quinn, J.	LT	TCBA	16	19
15	Olmstead, F.	HP	TCBA	14	20
	Phillippe, D.	BR	TCBA	14	22
	Knetzer, E.	BR	TCBA	14	23
18	Frock, S.	BU	TCBA	13	19
	Karger, E.	TU	TCBA	13	20
	Witherup, R.	GW	TCBA	13	21
	Suter, R.	MI	TCBA	13	26
22	Hall, S.	HH	TCBA	12	15
	Scanlan, D.	HP	TCBA	12	17
	Richie, L.	MI	TCBA	12	18
	Vickers, R.	LI	TCBA	12	27
	11 player	s tied	at 11		

🚔 📕 🗧 🖬

🗗 О-ТС	B910 - TCBA Orig	ins 19	09 M		ΞΣ	€0-тс	8910 - TCBA OI	igins	190 c
	The 40 pl mos	ayers v st Save						layers ost Ho	with the Ids
Rank	Name	Tm	Lg	SV	SOPP	Rank	Name	Tm	Lg
1	Wood, W.	BR	тсва	22	91.7	1	Groom, B.	SO	TCBA
2	Hagerman, R.	SO	TCBA	11	73.3		Castleton, R.	TU	TCBA
3	Kroh, R.	SO	TCBA	7	77.8		Crandall, D.	SO	TCBA
4	Suter, R.	MI	тсва	6	75.0	4	Sparks, T.	so	TCBA
	Brandom, C.	TU	тсва	6	60.0		Atkins, T.	LI	TCBA
6	Krause, H.	HP	TCBA	5	71.4		Rowan, J.	TU	TCBA
	Phillippe, D.	BR	TCBA	5	55.6	7	Booles, R.	SO	TCBA
1000	Arellanes, F.	BE	TCBA	5	50.0		Falkenberg, C.	SO	TCBA
9	Dorner, G.	BU	TCBA	4	100.0		Rose, C.	LI	TCBA
	Adams, B.	ME	TCBA	4	80.0		Suter, R.	MI	TCBA
	Liebhardt, G.	BU	тсва	4	66.7		Harmon, B.	SO	TCBA
	Works, R.	PR	TCBA	4	57.1		Hagerman, R.	SO	тсва
13	Bailey, B.	LT	TCBA	3	100.0		23 pla	yers to	ed at 1
	Carmichael, C.	BE	TCBA	3	100.0				100
	Cicotte, E.	GW	TCBA	3	100.0	0-10	B910 - TCBA Or	igins	190
	Otis, H.	CL	TCBA	3	100.0	-			
	Upp, J.	WA	TCBA	3	100.0		The 48 pl		
	Wood, J.	PR	TCBA	3	100.0		most B	lown S	aves
	Burns, B.	TU	TCBA	3 3	75.0	Rank	Name	Tm	Lg
	Higginbotham, I.	ME	TCBA TCBA	3	75.0 75.0	1	Arellanes, F.	BE	TCBA
	Higgins, E. Overall, O.	BR	тсва	3	75.0		Phillippe, D.	BR	TCBA
	Suggs, G.	ME	тсва	3	75.0	3	Pape, L.	WA	TCBA
	Richie, L.	MI	TCBA	3	60.0		Olmstead, F.	HP	TCBA
	16 play			2	00.0		Works, R.	PR	TCBA
	ro play	013 110	u ut z				Brandom, C.	TU	TCBA
						7	Fromme, A.	PR	TCBA
							Stremmel, P.	LI	TCBA
							Atkins, T.	LI	TCBA
							Crandall, D.	SO	TCBA

	₽0-тс	B910 - TCBA Ori	igins 1	909		
		The 30	plavore	with the		
		lowest Baser				
GIR	Rank	Name	Tm	Lg	BR/9	IP
15	1	Mathewson, C.	CL	TCBA	6.5	314.2
34	2	Overall, O.	BR	TCBA	7.0	322.0
36	3	Suggs, G.	ME	TCBA	7.0	56.1
3 15	4	Bender, C.	BU	TCBA	7.2	294.2
3 24	5	Brown, T.	BE	TCBA	7.3	363.1
31	6	Krause, H.	HP	TCBA	7.7	231.0
2 12	7	Walsh, E.	CS	TCBA	7.7	258.0
2 12 2 13 2 19 2 26 2 28	8	Smith, F.	LT	TCBA	8.1	341.0
2 19	9	Joss, A.	WA	TCBA	8.2	262.2
2 26	10	Kroh, R.	SO	TCBA	8.2	93.1
	11	Summers, E.	BE	TCBA	8.3	300.2
2 39	12	McQuillan, G.	PR	TCBA	8.4	280.0
	13	Young, C.	TU	TCBA	8.4	318.2
	14	Hagerman, R.	SO	TCBA	8.7	51.2
2 🔀		Camnitz, H.	BR	тсва	8.8	304.1
	16	Leever, S.	MI	TCBA	8.8	80.2
	17	Maddox, N.	CS	TCBA	8.9	214.0
	18	Reulbach, E.	MI	TCBA	9.0	291.0
GIR	19	Adams, B.	ME	TCBA	9.0	136.1
18	20	Phillippe, D.	BR	TCBA	9.4	113.0
22	21	Plank, E.	τu	TCBA	9.4	289.2
10	22	Pfiester, J.	CL	TCBA	9.5	222.2
20	23	Powell, J.	MI	TCBA	9.6	264.1
21	24	Gaspar, H.	CS	TCBA	9.6	253.2
40	25	Moren, L.	ME	тсва	9.6	279.0
2	26	Moore, E.	нн	TCBA	9.7	288.1
23	27	Arellanes, F.	BE	TCBA	9.7	244.0
23	28	Falkenberg, C.	SO	тсва	9.8	145.2
36	29	Fromme, A.	PR	TCBA	9.9	298.2
39	30	Leifield, L.	WA	TCBA	9.9	224.1
39						

HLD

BS

TCBA

Hagerman, R. SO

37 players tied at 1



	DOIO TODA O		1000 14			- Nu			1000					9	505		
0-IC	B910 - TCBA Or	rigins	1909 M			0-10	CB910 - TCBA O	rigins	1909								
															with the		
		•	s with the						rs with the				most Double	Plays a	t Second	Base	
	highest Fielding	Avera	ige at Sec	cond Bas	e		highest Ra	inge at	Second	Base		Rank	Name	Tm	Lg	DP	INN
Rank	Name	Tm	Lg	FLD	INN	Rank	Name	Tm	Lg	RNG	INN	1	McConnell, A.	BU	ТСВА	80	1262.1
1	McConnell, A.	BU	TCBA	.982	1262.1	1	Atz, J.	LI	TCBA	6.14	798.1	2	Collins, E.	CL	TCBA	68	1314.1
2	Miller, D.	MI	TCBA	.976	1218.2	2	Huggins, M.	WA	TCBA	5.99	810.0	3	Miller, D.	MI	TCBA	64	1218.2
3	Collins, E.	CL	TCBA	.973	1314.1	3	LaPorte, F.	TU	TCBA	5.84	593.0	4	Alperman, W.	LT	TCBA	61	982.0
4	Knabe, O.	GW	TCBA	.973	895.1	4	McConnell, A.	BU	TCBA	5.84	1262.1	5	Evers, J.	HH	TCBA	60	958.1
5	Atz, J.	LI	TCBA	.970	798.1	5	Miller, D.	MI	TCBA	5.83	1218.2	6	Williams, J.	ME	TCBA	56	1123.1
6	Lajoie, N.	BR	TCBA	.966	1035.0	6	Collins, E.	CL	TCBA	5.77	1314.1	7	Atz, J.	LI	TCBA	52	798.1
7	Evers, J.	HH	TCBA	.966	958.1	7	Williams, J.	ME	TCBA	5.43	1123.1		Doyle, L.	SO	TCBA	52	1072.0
8	Shean, D.	HP	TCBA	.962	977.1	8	Evers, J.	HH	TCBA	5.40	958.1	9	Lajoie, N.	BR	TCBA	50	1035.0
9	Williams, J.	ME	TCBA	.962	1123.1	9	Knabe, O.	GW	TCBA	5.38	895.1	10	Charles, C.	PR	TCBA	44	945.0
10	Doyle, L.	SO	TCBA	.961	1072.0	10	Doyle, L.	SO	TCBA	5.37	1072.0	11	Knabe, O.	GW	TCBA	41	895.1
11	Alperman, W.	LT	TCBA	.959	982.0	11	Shean, D.	HP	TCBA	5.37	977.1	12	Huggins, M.	WA	TCBA	37	810.0
12	Charles, C.	PR	TCBA	.954	945.0	12	Alperman, W.	LT	TCBA	5.33	982.0		Shean, D.	HP	TCBA	37	977.1
13	Huggins, M.	WA	TCBA	.952	810.0	13	Charles, C.	PR	TCBA	5.19	945.0	14	Meade, L.	BE	TCBA	30	801.2
14	Meade, L.	BE	TCBA TCBA	.941 .927	801.2 689.1	14	Meade, L.	BE	TCBA TCBA	5.02	801.2	15	Starr, C.	CS	TCBA	29	689.1
15 16	Starr, C.	CS TU	тсва	.927	593.0	15 16	Starr, C.	CS	TCBA	4.99 4.77	689.1 1035.0	16	LaPorte, F.	TU	TCBA	28	593.0
10	LaPorte, F.	10	ТСВА	.917	593.0	10	Lajoie, N.	BR	ТСВА	4.77	1035.0	17	Delahanty, J.	SO	TCBA	26	302.1
												18	Turner, T.	CS	TCBA	25	466.2
												19	French, C.	HP	TCBA	19	355.1
												20	Hulswitt, R.	BE	тсва	18	508.0
												21	Ward, J.	GW	тсва	17	376.2
												22	McEneaney, J.	LI .	TCBA	16	244.1
													Herzog, B.	LI	TCBA	16	246.2
												05	Osteen, C.	HH	TCBA	16	281.0
												25	Perring, G.	LT	TCBA	12	248.0
												26	Hummel, J.	TU	TCBA	11	348.0
												27	Schaefer, G.	MI	TCBA	10	144.0
												20	Pio, P.	TU	TCBA	10	274.0
												29	Killefer, R.	WA	TCBA	9	204.0
													Mowrey, M.	WA	TCBA	9	249.2

	The 10 highest Fieldir		rs with the rage at Th						rs with the at Third B				The 30 most Doubl		s with the at Third		
Rank	Name	Tm	Lg	FLD	INN	Rank	Name	Tm	Lg	RNG	INN	Rank	Name	Tm	Lg	DP	INN
1	Grant, E.	LT	ТСВА	.966	1391.2	1	Austin, J.	WA	ТСВА	2.74	1058.1	1	Grant, E.	LT	TCBA	29	1391.2
2	Lennox, E.	τu	тсва	.949	999.1	2	Lennox, E.	TU	тсва	2.69	999.1	2	Steinfeldt, H.	CL	TCBA	18	1285.1
3	Austin, J.	WA	тсва	.947	1058.1	3	Smith, L.	MI	TCBA	2.59	775.0	3	Lobert, H.	HH	TCBA	11	1226.0
4	Moriarty, G.	BU	TCBA	.944	1028.1	4	Devlin, A.	GW	TCBA	2.51	1147.2	12.1	Byrne, B.	PR	TCBA	11	1345.2
5	Devlin, A.	GW	TCBA	.941	1147.2	5	Baker, H.	SO	TCBA	2.49	1183.1	5	Devlin, A.	GW	TCBA	9	1147.2
6	Tannehill, L.	ME	TCBA	.937	1124.0	6	Purtell, B.	CS	TCBA	2.46	937.0		Baker, H.	SO	TCBA	9	1183.1
7	Lobert, H.	HH	TCBA	.935	1226.0	7	Lord, H.	HP	TCBA	2.45	1185.2		Lord, H.	HP	TCBA	9	1185.2
8	Steinfeldt, H.	CL	TCBA	.935	1285.1	8	Barbeau, J.	BE	TCBA	2.41	1287.2		Sweeney, B.	LI	TCBA	9	1201.0
9	Lord, H.	HP	TCBA	.931	1185.2	9	Byrne, B.	PR	TCBA	2.41	1345.2	9	Lennox, E.	TU	TCBA	8	999.1
10	Wood, W.	BR	TCBA	.930	1081.0	10	Sweeney, B.	LI	TCBA	2.41	1201.0		Moriarty, G.	BU	TCBA	8	1028.1
11	Byrne, B.	PR	TCBA	.930	1345.2	11	Grant, E.	LT	TCBA	2.38	1391.2	11	Purtell, B.	CS	TCBA	6	937.0
12	Sweeney, B.	LI	TCBA	.907	1201.0	12	Tannehill, L.	ME	TCBA	2.38	1124.0	40	Austin, J.	WA	TCBA	6	1058.1
13	Baker, H.	SO	TCBA	.899	1183.1	13	Lobert, H.	HH	TCBA	2.23	1226.0	13	Smith, L.	MI	TCBA	5	775.0
14	Purtell, B.	CS	TCBA	.898	937.0	14	Moriarty, G.	BU	TCBA	2.22	1028.1		Wood, W.	BR	TCBA TCBA	5 5	1081.0 1124.0
15	Smith, L.	MI	TCBA	.892	775.0	15	Steinfeldt, H.		TCBA	2.21	1285.1	16	Tannehill, L. Barbeau, J.	ME BE	тсва	5 4	124.0
16	Barbeau, J.	BE	TCBA	.891	1287.2	16	Wood, W.	BR	TCBA	2.11	1081.0	16 17	Pio, P.	TU	тсва	4	319.2
												11	Schaefer, G.	MI	тсва	3	351.1
												19	Downey, T.	SO	тсва	2	60.0
												19	Herzog, B.	LI	TCBA	2	70.1
													Dolan, C.	BR	тсва	2	174.2
													Tuckey, T.	CS	тсва	2	420.1
												23	McAleese, J.	ME	тсва	1	17.1
												20	Isbell, F.	WA	TCBA	1	34.0
													Ferris, H.	PR	TCBA	1	41.1
													Myers, H.	LI	TCBA	1	44.0
													Storke, A.	GW	TCBA	1	58.0
													Sajdak, D.	GW	TCBA	1	159.0
													Keefer, A.	ME	TCBA	1	231.2
													O'Leary, C.	MI	TCBA	1	237.2
	_		_	_			_		_				,				

€ U-ТС	B910 - TCBA (Origins	s 1909			🕞 U-ТС	B910 - TCBA (Origins	s 1909[D-T	B910 - TCBA Ori	gins 1	909		
	The 1 highest Fieldi		ers with the						ers with th at Shorts				The 31 p most Double		with the at Shorts	stop	
Rank	Name	Tm	Lg	FLD	INN	Rank	Name	Tm	Lg	RNG	INN	Rank	Name	Tm	Lg	DP	INN
1	Doolan, M.	LT	TCBA	.974	1367.1	1	McInnis, S.	LI	TCBA	6.73	647.0	1	McBride, G.	BU	ТСВА	96	1284.1
2	Wagner, H.	WA	TCBA	.961	1209.1	2	McBride, G.	BU	TCBA	6.26	1284.1	2	Doolan, M.	LT	тсва	90	1367.1
3	McBride, G.	BU	TCBA	.958	1284.1	3	Egan, D.	MI	тсва	6.23	1093.2	3	Egan, D.	MI	TCBA	77	1093.2
4	Egan, D.	MI	TCBA	.956	1093.2	4	Wallace, B.	HP	TCBA	6.13	793.0		Wagner, H.	WA	TCBA	77	1209.1
5	Bridwell, A.	CL	TCBA	.948	1127.0	5	Wagner, H.	WA	TCBA	5.98	1209.1		Bush, D.	CS	TCBA	77	1351.1
6	Tinker, J.	PR	TCBA	.938	1162.2	6	Bridwell, A.	CL	TCBA	5.97	1127.0	6	Bridwell, A.	CL	TCBA	74	1127.0
7	Parent, F.	BE	TCBA	.935	1049.1	7	Doolan, M.	LT	TCBA	5.76	1367.1	7	Tinker, J.	PR	TCBA	66	1162.2
8	McInnis, S.	LI	TCBA	.933	647.0	8	Elberfeld, K.	BR	TCBA	5.72	923.1	8	McInnis, S.	LI	TCBA	57	647.0
9	Bush, D.	CS	TCBA	.930	1351.1	9	Fletcher, A.	HH	TCBA	5.65	810.1		Parent, F.	BE	TCBA	57	1049.1
10	Barry, J.	ME	TCBA	.929	774.2	10	Downey, T.	SO	TCBA	5.53	779.1	10	Fletcher, A.	HH	TCBA	55	810.1
11	Downey, T.	SO	TCBA	.928	779.1	11	Bush, D.	CS	TCBA	5.51	1351.1	11	Downey, T.	SO	TCBA	52	779.1
12	Wagner, H.	TU	TCBA	.928	1037.1	12	Wagner, H.	TU	TCBA	5.47	1037.1	12	Elberfeld, K.	BR	TCBA	50	923.1
	Wallace, B.	HP	TCBA	.928	793.0	13	Barry, J.	ME	TCBA	5.45	774.2	13	Wallace, B.	HP	TCBA	49	793.0
14	Storke, A.	GW	TCBA	.923	655.0	14	Parent, F.	BE	TCBA	5.45	1049.1	14	Barry, J.	ME	TCBA	45	774.2
15	Fletcher, A.	HH	TCBA	.922	810.1	15	Storke, A.	GW	TCBA	5.43	655.0	15	Wagner, H.	TU	TCBA	43	1037.1
16	Elberfeld, K.	BR	TCBA	.922	923.1	16	Tinker, J.	PR	TCBA	5.43	1162.2	16	Storke, A.	GW	TCBA	38	655.0
												17	Ball, N.	SO	TCBA	34	512.0
													Osteen, C.	HH	TCBA	34	525.1
													Knight, J.	ME	TCBA	34	566.2
												20	Hartzell, R.	HP	TCBA	31	564.2
												21	Dahlen, B.	GW	TCBA	29	528.2
												22	Moriarty, B.	MI	TCBA	18	228.1
													Nicholls, S.	BE	TCBA	18	261.2
												24	Herzog, B.	LI	TCBA	17	289.0
												25	Myers, H.	LI	TCBA	15	224.0
												26	Stem, F.	BR	TCBA	14	231.2
													Hummel, J.	TU	TCBA	14	282.2
												28	Zimmerman, H.	BR	TCBA	10	187.2
												29	McElveen, P.	CL	TCBA	9	139.1
													2 play	ers tie	d at 8		
		_						_			_					_	_

Rank	Name	Tm	Lg	FLD	INN
1	Hofman, S.	TU	ТСВА	1.000	1153.1
	Magee, S.	BU	тсва	1.000	1147.0
3	Wilson, C.	SO	TCBA	.996	739.0
4	Crawford, S.	GW	TCBA	.996	1337.2
5	Sheckard, J.	HP	TCBA	.993	1258.1
6	Burch, A.	LT	TCBA	.991	737.1
7	Engle, C.	HH	TCBA	.991	992.1
8	Speaker, T.	PR	TCBA	.991	1247.0
9	Miller, W.	BR	TCBA	.988	681.0
10	Leach, T.	CS	TCBA	.987	1383.0
11	Oldring, R.	CL	TCBA	.984	858.0
12	Hoffman, D.	LT	TCBA	.983	902.2
13	Gessler, D.	MI	TCBA	.981	843.2
14	Niles, H.	WA	TCBA	.973	888.0
15	McCormick, M.	ME	тсва	.957	756.0

	The 15 highest Ra		s with the Center Fi	eld	
Rank	Name	Tm	Lg	RNG	INN
1	Miller, W.	BR	тсва	3.34	681.0
2	Hofman, S.	TU	тсва	3.14	1153.1
3	Leach, T.	CS	тсва	3.06	1383.0
4	Engle, C.	HH	TCBA	3.05	992.1
5	Speaker, T.	PR	TCBA	3.04	1247.0
6	Crawford, S.	GW	TCBA	3.01	1337.2
7	Magee, S.	BU	TCBA	2.96	1147.0
8	Hoffman, D.	LT	TCBA	2.93	902.2
9	Niles, H.	WA	TCBA	2.91	888.0
10	Wilson, C.	SO	TCBA	2.89	739.0
11	Sheckard, J.	HP	TCBA	2.86	1258.1
12	Gessler, D.	MI	TCBA	2.81	843.2
13	Burch, A.	LT	тсва	2.80	737.1
14	McCormick, M.	ME	TCBA	2.64	756.0
15	Oldring, R.	CL	тсва	2.51	858.0

	۲he 32 p most Double		with the n Center F	Field											
Rank	Name	Tm	Lg	DP	INN										
1	Engle, C.	HH	тсва	5	992.1										
	Magee, S.	BU	TCBA	5	1147.0										
3 Sheckard, J. HP TCBA 4 1															
Leach, T. CS TCBA 4 13															
5	Miller, W.	BR	TCBA	3	681.0										
	Burch, A.	LT	TCBA	3	737.1										
	Gessler, D. MI TCBA 3														
	Hofman, S. TU TCBA 3														
	Crawford, S.	GW	TCBA	3	1337.2										
10	Downey, R.	BR	TCBA	2	195.0										
	Murphy, D.	PR	тсва	2	244.2										
	Hahn, E.	HH	TCBA	2	339.0										
	Thomas, R.	BR	тсва	2	376.1										
	Raftery, T.	BE	тсва	2	476.2										
	Wilson, C.	SO	тсва	2	739.0										
	McCormick, M.	ME	тсва	2	756.0										
	Niles, H.	WA	TCBA	2	888.0										
Speaker, T. PR TCBA 2															
		yers ti	ed at 1												

U-TCB910 - TCBA Origins 1909 ... 🗖

The 16 players with the highest Fielding Average in Right Field Rank Name Tm Lg FLD INN Cobb, T. BU TCBA .989 1232.1 1 2 Clarke, F. TCBA .987 667.0 MI 3 Bates, J. GW TCBA .986 1139.2 4 Mitchell, M. WA TCBA .983 1180.2 5 Cree, B. HH TCBA .978 579.0 6 TCBA 630.0 Burch, A. LT .977 7 Titus, J. CS TCBA .977 1351.2 8 Ellis, R. PR TCBA 1292.2 .977 9 Murray, R. TU TCBA .973 1198.2 10 тсва Schulte, W. HP .972 1090.0 11 Demmitt, R. BE TCBA .970 637.0 12 Beaumont, G. MI TCBA .967 612.0 13 Browne, G. тсва .958 654.0 ш 14 Bescher, B. CL TCBA .952 637.2 15 Paskert, D. HH TCBA .936 642.2 16 Becker, B. тсва .929 763.2 SO

🔐 U-TCB910 - TCBA Origins 190... 🗖

	The 37 most Doubl		s with the s in Right		
Rank	Name	Tm	Lg	DP	INN
1	Bates, J.	GW	TCBA	9	1139.2
	Murray, R.	TU	TCBA	9	1198.2
	Ellis, R.	PR	TCBA	9	1292.2
4	Mitchell, M.	WA	TCBA	8	1180.2
5	Evans, S.	SO	TCBA	7	387.0
6	Cobb, T.	BU	TCBA	6	1232.1
7	Seymour, C.	BR	TCBA	5	511.2
	Clarke, F.	MI	TCBA	5	667.0
	Titus, J.	CS	TCBA	5	1351.2
10	Cree, B.	нн	TCBA	4	579.0
	Becker, B.	SO	TCBA	4	763.2
12	Bescher, B.	CL	TCBA	3	637.2
	Paskert, D.	HH	TCBA	3	642.2
14	Herzog, B.	LI	TCBA	2	81.0
	Milan, C.	ME	TCBA	2	249.0
	Clement, W.	LT	TCBA	2	358.0
	Downey, R.	BR	TCBA	2	419.0
	Lelivelt, J.	ME	TCBA	2	480.1
	Browne, G.	LI	TCBA	2	654.0
	18 pl	ayers t	tied at 1		

🕞 U-TCB910 - TCBA Origins 1909 ML... 🗖 亘

X

Rank	Name	Tm	Lg	RNG	INN
1	Demmitt, R.	BE	тсва	2.32	637.0
2	Bates, J.	GW	TCBA	2.27	1139.2
3	Paskert, D.	HH	TCBA	2.27	642.2
4	Titus, J.	CS	TCBA	2.23	1351.2
5	Mitchell, M.	WA	TCBA	2.16	1180.2
6	Schulte, W.	HP	TCBA	2.04	1090.0
7	Cree, B.	HH	TCBA	2.04	579.0
8	Ellis, R.	PR	TCBA	2.03	1292.2
9	Clarke, F.	MI	TCBA	2.02	667.0
10	Bescher, B.	CL	TCBA	1.98	637.2
11	Cobb, T.	BU	TCBA	1.93	1232.1
12	Murray, R.	TU	тсва	1.88	1198.2
13	Browne, G.	LI	тсва	1.87	654.0
14	Becker, B.	SO	тсва	1.85	763.2
15	Burch, A.	LT	тсва	1.83	630.0
16	Beaumont, G.	MI	тсва	1.74	612.0

	The 30 highest Field		rs with the verage at				The 17 highest Field		ers with th verage at				The 16 highest Fieldir		rs with the	st Rase	
Rank	Name	Tm	Lg	FLD	INN	Rank	Name	Tm	Lg	FLD	INN	Benk	2000 B			FLD	INN
1	Plank, E.	TU	TCBA	1.000	289.2	1	Meyers, C.	PR	TCBA	.995	594.0	Rank 1	Name Hoblitzell, D.	 MI	Lg TCBA	.996	1166.0
	Campbell, B.	WA	TCBA	1.000	174.1	2	Street, G.	BR	TCBA	.994	955.2	2	Bransfield, K.	CS	TCBA	.995	1219.2
	Wood, J.	PR	TCBA	1.000	164.0	3	Criger, L.	BU	TCBA	.993	1324.2	3	Davis, H.	BR	TCBA	.995	1248.0
4	Willis, V.	BR	TCBA	.990	295.2	4	Sullivan, B.	HP	TCBA	.992	692.0	4	Jones, T.	SO	тсва	.993	1092.1
5	Burns, B.	TU	TCBA	.984	222.0	5	Gibson, G.	LT	TCBA	.991	1128.0	5	Stovall, G.	PR	тсва	.992	1345.1
6 7	Morgan, C.	CS	TCBA	.980	326.2	6	Powers, M.	CS	TCBA TCBA	.987	744.2	6	Abstein, B.	TU	TCBA	.991	1155.1
8	Sallee, S. Harmon, B.	HP SO	TCBA TCBA	.977 .977	231.1 98.0	7 8	Schlei, A. Thomas, I.	CL PR	тсва	.986	604.2 782.1	7	Konetchy, E.	GW	тсва	.991	1355.2
9	Quinn, J.	LT	тсва	.976	134.2	9	Carrigan, B.	CS	тсва	.978	645.0	8	Stahl, J.	WA	TCBA	.990	885.2
10	Rowan, J.	τυ	TCBA	.976	104.2	10	Stephens, J.	MI	TCBA	.969	1025.2	9	Jordan, T.	BE	TCBA	.990	753.2
11	Maddox, N.	CS	TCBA	.973	214.0	11	Marshall, D.	LI	TCBA	.969	938.0	10	Tenney, F.	LT	TCBA	.989	985.0
12	Pelty, B.	HP	TCBA	.972	215.0	12	Dooin, R.	SO	TCBA	.966	1014.0	11	Chase, H.	HP	TCBA	.988	1064.2
13	Brown, T.	BE	тсва	.971	363.1	13	McLean, L.	τu	TCBA	.959	752.2	12	Chance, F.	ME	TCBA	.987	721.2
14	Gray, D.	CL	TCBA	.971	113.2	14	Bresnahan, R.	GW	ТСВА	.954	648.2	13 14	Merkle, F. Hobbs, R.	BU CL	TCBA TCBA	.982 .980	1286.1 1314.2
15	Smith, F.	LT	TCBA	.969	341.0	15	Schmidt, B.	ME	TCBA	.951	816.2	14	McConnell, G.	LI	TCBA	.979	647.1
16	Summers, E.	BE	TCBA	.969	300.2	16	Roth, F.	BE	TCBA	.947	803.1	16	Lyon, D.	нн	TCBA	.976	997.1
17	Bender, C.	BU	TCBA	.967	294.2	17	Graham, P.	CL	TCBA	.946	665.2		Lyon, D.				
	Ewing, B.	HP	TCBA	.967	241.2	-				<u> </u>	10						
19	Reulbach, E.	MI	TCBA	.966	291.0	U-TCE	3910 - TCBA Ori	gins 1	909 ML		D 🔀						
20	Powell, J. Lush, J.	MI HH	TCBA TCBA	.965 .964	264.1 202.2	10		-		а. — Л.							
22	White, K.	НН	тсва	.964	141.0	1000 C			rs with the								
23	Corridon, F.	PR	TCBA	.960	188.2	highe	st Opposition Sto	olen Ba	ase Perce	ntage at C	atcher						
24	Coombs, J.	BR	TCBA	.959	163.0	Rank	Name	Tm	Lg	OSBP	OSB						
25	Walsh, E.	CS	TCBA	.958	258.0	1	Bresnahan, R.	GW	TCBA	81.5	110						
	Gaspar, H.	CS	TCBA	.958	253.2	2	Roth, F.	BE	TCBA	80.1	141						
27	Mullin, G.	SO	TCBA	.958	278.1	3	Schmidt, B.	ME	TCBA	77.4	113						
28	Pfiester, J.	CL	тсва	.957	222.2	4	Marshall, D.	LI	TCBA	76.3	135						
29	Killian, E.	GW	TCBA	.957	188.2	5	Graham, P.	CL	TCBA	75.2	97 90						
30	Berger, H.	GW	TCBA	.955	231.2	6 7	Powers, M. Carrigan, B.	CS CS	TCBA TCBA	75.0 73.9	68						
						8	Criger, L.	BU	TCBA	73.8	127						
						9	Meyers, C.	PR	TCBA	73.5	50						
						10	Thomas, I.	PR	TCBA	72.3	60						
						11	McLean, L.	TU	TCBA	71.1	64						
						12	Sullivan, B.	HP	TCBA	70.6	60						
						13	Dooin, R.	so	TCBA	70.5	79						
						14	Schlei, A.	CL	TCBA	68.1	62						
						15	Stephens, J.	МІ	TCBA	67.7	109						
						16	Gibson, G.	LT	TCBA	65.9	83						
						17	Street, G.	BR	тсва	58.1	43						
								_									

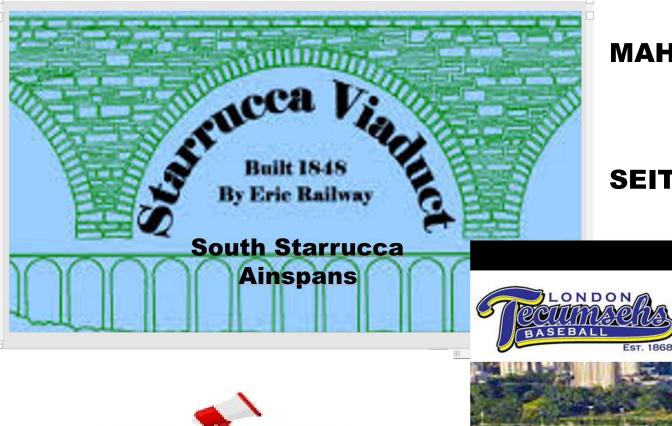


1910 GOLD GLOVE WINNERS: P-Ed Plank, TU C-Gabby Street, BR 1B-Doc Hoblitzel, MI 2B-Amby McConnell, BU 3B-Jimmy Austin (WA) & Ed Lennox (TU) SS-George McBride, BU LF-Danny Murphy (PR) & Matty McIntyre (CS) CF-Solly Hofman, TU RF-Johnny Bates, GW









MAHLEY DIVISION CHAMPS

VS

PEOPLE LOVE LONDON

SEITZ DIVISION CHAMPS

LONDON ONTARIO CANADA



Team		1	2	3	4	5	6	7	8	9	R	н		E								
South Starrucca Ainspans		0	0	0	1	0	0	0	0	0	1	8		1								
London Tecumsehs		0	0	0	0	0	0	0	2	0.55	2	5		0								
SOUTH STARRUCCA FT	AB	R	н	RBI	BB	SO	LOP	3 A	VG		ONE	ON			FT	AB	R	H	RBI	BB	SO L	OB AVG
D. Jones, If	4	0	0	0	0	2		3.0	000	[). Ho	offm	an,	cf	S 1911	4	0	1	0	0	0	1 .250
S. Evans, rf	4	0	2	0	0	0		1.5	500	E	E. Gr	ant,	3b			4	1	1	0	0	0	0.250
L. Doyle, 2b	4	1	1	0	0	1	(250	ŀ	A. Bu	rch,	rf			3	1	1	0	1	1	0.333
H. Baker, 3b	4	0	2	0	0	0	(.5	500	(G. Gi	bsor	n, c			1	0	1	0	2	0	01.000
C. Wilson, cf	3	0	0	1	0	0		2 .0	000	١	N. K	eele	r, lf	8	I	3	0	1	1	0	0	3 .333
T. Jones, 1b	3	0	0	0	0	2		1.0	000	F	. Te	nnev	v. 1	b		4	0	0	0	0	0	6 .000
H. Wolter, ph	1	0	0	0	0	0		1.0	000	١	N. A	peri	mar	n, 2b		3	0	0	0	0	1	2 .000
T. Downey, ss	3	0	1	0	0	1			333		4. D					3	0	0	0	0	0	0.000
R. Dooin, c	2	0	1	0	0	0	(.5	500		. Sn					2	0	0	0	1	1	0.000
G. Mullin, p	2	0	1	0	0	0			500		Total		0.04235			27	2	5	1	4	3	100 100 100 100 100 100 100 100 100 100
R. Kroh, p	0	0	ō	ō	0	0		5	-		Batti					100	1	1	5	~	27.31	
Totals	30	1		1	0	6						-	Kee	ler (1	1							
South Starrucca Ainspans at London Tecumseh	16						17.7							101 (1	.,							
Batting:										S	: w.	Kee	eler									0 /
B: H. Baker (1)														on (1	1							
BI: C. Wilson (1)											eam				.,							
S: R. Dooin , G. Mullin											asef											
F: C. Wilson											B: A		-									
eam LOB: 5															1)							
BaseRunning:													,,,,,,,,,,,,,,,,,,,,,,,,,,,,,,,,,,,,,,,	nan (:	1)							
CS: S. Evans (1)											ieldi											
										Ľ	P: 1											
ielding:																						
R. Dooin (1)																						
								P	Pitch	ing												
OUTH STARRUCCA (GAME	1) T		FT	GS	С	IP	н	R	ER	BB	so i	BF 1	IR	ERA								
5. Mullin, L, 0-1	R			6	3	7.1	5	2	0	4	3 :	31	0	.00								
R. Kroh	L					.2	0	0	0	0	0	2	2	.00								
otals					1	8.0	5	2	0	4	3 3	33	2									
							_							-								
ONDON (GAME 1)	T		FT	G S	C	IP	H	R	ER.	BB :	50	BF	IR	ERA								
. Smith, W, 1-0	R			7	3	9.0	8	1	1	0		33	0	1.00								
otals					1	9.0	8	1	1	0	6	33	0									
IB: G. Mullin																						
CAME DATA																						
SAME DATA	ondau	Co	ator	nhei	- 20	10	000															
Day Game played on Wedn			sten	nder	29	, 19	09															
Regulation Game, Time: 2- BBW Update #30	4:100	·																				
DDVV UDDATE # 5U																						

Starrucca gets a new passport photo and heads north of the border to play this one!

London had the most wins in the league this season, and Starrucca had the least amount of wins for a Division Leader. We hook up via Zoom with several League Members in the Luxury Boxes looking on.

GAME 1:

Spans George Mullin starts off with 7 shutout innings. He's dealin'. But Frankie Smith of London mostly matches him, giving up a single run on a sac fly thru 8.

Tecumsehs in their last at bats, and they dink and dunk and scrap around, putting TWO unearned runs on the board.

And just like that, in a game Starr led all the way, they are now trudging back to the dugout, 2-1 LOSERS.

Team				1	2	3	4	5	6	7	8	9	R	Н											
South Starrucca Ains	pans			0	0	0	0	2	0	0	2	0	4	6											
London Tecumsehs				3	0	0	0	0	0	0	0	2	5	10	2										
SOUTH STARRUCCA	FT	AB	R	н	RBI	BB	so	LOE	3 A	VG			LO	NDO	N		FT	AB	R	Ĥ	RBI	BB	so	LOB	AVG
D. Jones, If		4	0	0	1	1	1	-	2.0	000			D.	Hoff	man, i	cf		5	1	2	0	0	0	0	
S. Evans, rf		3	0	1	1	1	0	3	3.4	429			E. (Gran	t, 3b			4	1	1	1	0	1	1	.250
L. Doyle, 2b		4	1	1	0	0	0		1.2	250			Α.	Burcl	h, rf			4	0	1	0	0	0	0	.286
H. Baker, 3b		4	1	1	2	0	1	1	1.3	375			G.	Gibs	on, c			4	1			0	1	2	.400
C. Wilson, cf		4	0	2	0	0	2	(D	286			В	Dav	idson	, pr		0	0	0	0	0	0	0	c
T. Jones, 1b		4	0	0	0	0	1	1	1.0	000			В	Ber	gen, d	0		0	0	0	0	0	0	0	
O. Stanage, c	I	2	1	0	0	1	1	(). C	000			W.	Keel	er, If			4	0	1	1	0	0	1	.286
H. Wolter, pr		0	0	0	0	0	0	(). C	000			F. 1	Tenn	ey, 11	C		4	0	3	0	0	1	0	.375
R. Dooin, c		1	0	0	0	0	0	(o .:	333			W	. Cle	ment	, pr		0	1	0	0	0	0	0	1-1×//2
E. Abbaticchio, ss		1	0	1	0	1	0	(0 1.0	000					rman			4	0		0	0	3	3	.000
T. Downey, pr-ss		1	1	0	0	0	0	(D .:	250			М.	Dool	an, ss	5		3	0	0	0	0	1	1	.000
E. Willett, p		0	0	0	0	0	0	(D.	-					ring,			0	0	0	0	0	0	0	-
B. Unglaub, ph		1	0	0	0	0	0		1.0	000					ninger			1	0	0	0	0	0	1	.000
South Starrucca Ainspans at Londo	on Tecumsel	15																						-	0 >
R. Kroh, p		0	0	0	0	0	0	0	13.1	-			N. F	ucke	er, p			3	0	0	0	0	1	1	.000
N. Ball, ph		0	0	0	0	0	0	0		-			J.	Quin	n, p			0	0	0	0	0	0	0	-
D. Crandall, p		1	0	0	0	0	0	1	.0	00			N.	Clar	ke, ph	n	Ι	1	1	1	1	0	0	01	.000
R. Hagerman, p		1	0	0	0	0	0	0	.0	00			Tota					37	5	10	3	0	8		
Totals	-	31	4	6	4	4	6						Batt	ina:											
Batting:															rant (1), F	. Tenn	ey (1)							
HR: H. Baker (1)																		larke (1)						
RBI: D. Jones (1), S.	Evans	(1). H	. Ba	ker	2(2)	5												eler (2		Cla	rke i	(1)			
S: T. Downey , N. Bal		(-// ··			-(-)									m LC		(-//			//						
GIDP: H. Baker (1)															ning:										
Team LOB: 6																n (1		urch (2	21						
Fielding:																		Keeler							
E: L. Doyle 2(2), E. A	hhatice	hin (1	١т	Do	who	v (1	۱ D	ц.,	aar	man	(1)				onna	111 (2), vv. r	reelei	(1)						
L. L. DOVIE 2(2), L. A	DDatice	110 (1	.), 1.	DU	whe	y (1), ¬		iger	man	(1)			ding:											
															perma	an (1), N. R	lucker	(1)						
													DP:	1											
													EJE	CTIO	NS :	M. I	Doolan								
										Pit															

GAME 2:

Tecumsehs come out swingin in this one.....they put 3 runs on the board right off the bat, and knock out Span Starting pitcher Willett after just 2 innings. Starrucca should have done some pregame fielding drills, as they will make FIVE errors in this game. We fight our way back, and in the 8th inning, Home Run Baker does what his nickname says: He hits a 2 run homer to take the lead for Starrucca; 4-3. Span bullpen has tossed goose eggs since the 3rd inning. This also gave Mgr Hebscher an opportunity to tell us the story on how Baker got his moniker of HomeRun. Seems he was in a World Series or Playoff game early in his career and powered out TWO homeruns in the series, which was mostly unheard of in that day. The nickname stuck with him his whole career.

Bot 8; with the new lead in hand, we bring in Hagerman from the pen and ask him to get six outs. Hagerman was 2nd in the league in Saves, finishing behind only Woody Wood for the Rolaids Relief Saves Award. He gets em 1-2-3 in the 8th. 9th inning, he's not as lucky. London strings together a bunch of oddball plays, some Starrucca errors, a 2 out pinch hit Triple by Nig Clarke. They were down to their last out, and again, push across the game-winner in their last at bat. The tension of the games is palpable. 5-4 London win.

					P	itchi	ng				
SOUTH STARRUCCA (GAME 2)	т	FTG SC	IP	н	R	ER	BB	SO	BF	IR	ERA
E. Willett	R	41	2.0	5	3	0	0	1	11	0	.00
R. Kroh	L		2.0	1	0	0	0	0	7	0	.00
D. Crandall	R		3.0	2	0	0	0	6	10	0	.00
R. Hagerman, SOP BS, 1; L, 0-1	R		1.2	2	2	1	0	1	9	0	5.40
Totals			8.2	10	5	1	0	8	37	0	
LONDON (GAME 2)	T	FTG SC	IP	н	R	ER	BB	SO	BF	IR	ER/
N. Rucker	L	50	7.0	6	4	4	4	5	32	0	5.14
J. Quinn, W, 1-0	R		2.0	0	0	0	0	1	5	1	.00
Totals			9.0	6	4	4	4	6	37	1	
HR: N. Rucker (1)											
GAME DATA											
Day Game played on Thursday, Se	eptem	ber 30, 190)9								
Regulation Game, Time: 45:25m											
BBW Update #30											
PbP Update #10											

London Tecumsehs at South Starrucca Ains	pans																					<u></u>		×	
Team	1	2	3	4	5	5	6	7	8	9	10	11	12											- 1	
London Tecumsehs	0	0	0	0	(C	0	1	0	0	0	0	0											- 1	
South Starrucca Ainspans	0	1	0	0	(C	0	0	0	0	0	0	0											- 1	
Team	13	14	15	16	17	7	D		Н		E	LOE	3 D	р										- 1	
London Tecumsehs	13		0	0)	R 2		10		E 2	13		3										- 1	
South Starrucca Ainspans	1		0	0		1	3		14		2	17		2										- 1	
South Starrucca Amsparis	1	U	U	U	2	L)		14		2	1/	2 2	2											GAME
						Lor	dor	Тес	umse	hs (Gam	e 3)													
NAME	FT	A	В	RH	IRB	I 2B	3E	B HR	ТВ	SO	BB	IBB H	HBP	SH :	SF	SB	CS G	DP	AVG	PO	Α	ΕI	DP P	В	THREE
D. Hoffman, cf			6	0 () (0 0	C) ()	0	0	1	0	1	0	0	0	0	0	.200	2	0	0	0		
E. Grant, 3b			7	0 3	3 (D C	C	0 (3	0	1	0	0	0	0	2	0	0	.333	2	6	0	0	- 1	
A. Burch, rf-1b			6	0 () :	1 C	C	0 (0	0	1	1	0	0	1	0	0	0	.154	6	1	0	0	.	
G. Gibson, c			6	0 () (D C	C	0 (0	1	1	1	0	0	0	0	0	0	.182	11	2	0	1	0	
W. Alperman, 2b			6	1 () () (C	0 (0	1	1	0	0	0	0	0	0	1	.000	3	5	1	0	·	
P. Deininger, If			7	0 3	3 (D C	C	0 (3	0	0	0	0	0	0	0	1	0	.375	0	2	0	0	- 1	
E. Hebscher, 1b			5	0 () (D C	C) ()	0	1	0	0	0	0	0	0	0	1	.000	17	3	0	1	- 1	
F. Smith, p			1	0 () (D C	C	0 (0	0	0	0	0	0	0	0	0	0	.000					- 1	
W. Keeler, ph-rf			1	0 :	1 (D C	C) ()	1	0	0	0	0	0	0	0	0	0	.375	0	0	0	0		
M. Doolan, ss			6	0 :	1 (01	C) ()	2	0	0	0	0	0	0	0	0	0	.083	3	13	0	3		
N. Clarke, ph			0	0 () (D C	C) ()	0	0	1	1	0	0	0	0	0	0	1.000	0	0	0	0		
W. Good, ss			0	0 () (0 0	C	0 (0	0	0	0	0	0	0	0	0	0	1 <u>-</u> 1	0	0	0	0		
J. Lake, p			2	0 () (D C	C) ()	0	2	0	0	0	0	0	0	0	0							
G. Perring, ph			1	0 :		0 1	C		2	0	0	0	0	0	0	0	0	0 :	1.000	0	0	0	0		
J. Quinn, p			1	0 (D C	100		0	0	0	0	0	0	0	0	0	0	.000						
C. Autry, 1b			2	1 :		D C			1	0	0	0	0	0	0	0	0	0	.500	4	1	0	2		
W. Clement, ph			1			D C			0	0	0	0	0	0	0	0	0	0	.000	0	0	0	0		
A. Mattern, p				-		<u> </u>			0	0	0	0	0	0	0	0	0	0	-						
Totals		5	8	2 10) :	1 2	C	0 (12	5	6	3	1	0	1	2	1	2							
NAME	FT	G SC	IP	Н	RE	R 2	3 3	B HR	BF	SO	BB	IBB	HB	SH	SF	WP	BK	IR	ERA						
J. Lake		65 7	7.0	7	1	0	1	0 0	27	4	0	0	0	1	0	0	0	0	.00	0	2	1	1		
J. Quinn		4	1.2	2	0	0	0	1 0) 2	2	0	1	0	0	0	0	.00	1	0	0	0		
F. Smith			3.1	4	1	1	3	0 0			. 4	3	1	0	0	0	0	1		1	1	0	0		
A. Mattern, L, 0-1			2		1	1	0	0 0				2	0		0	0	0	0	5.40	0	1	0	0		
Totals		16	5.2	14	3	2	4	1 0	70	5	5 10	7	1	2	0	0	0	1		50	37	2	3	0	

London Tecumsehs at South Starrucca Ains	spans																						<u> </u>		×
						Sou	th S	tarr	ucca	i Ains	pan	ıs (C	Game	3)											
NAME	FT		AB	R	HF	RBI	2B	3B	HR	TB S	SO	BB	IBB	HBP S	SH_	SF	SB	CS C	SDP	AVG	PO	A	E	DP	PB
D. Jones, lf			8	0	2	0	0	0	0	2	1	0	0	0	0	0	0	0	0	.125	3	0	0	0	
S. Evans, rf			6	2	1	0	0	0	0	1	0	1	0	1	0	0	0	0	0	.308	8	0	0	0	
L. Doyle, 2b			8	0	3	1	1	0	0	4	1	0	0	0	0	0	0	0	0	.313	3	4	0	1	
H. Baker, 3b			7	0	4	0	2	0	0	6	0	1	1	0	0	0	1	0	1	.467	1	2	1	0	
C. Wilson, cf			5	0	0	0	0	0	0	0	1	3	3	0	0	0	0	0	0	.167	7	0	0	0	
T. Jones, 1b			5	1	0	0	0	0	0	0	1	2	2	0	1	0	0	0	1	.000	16	3	0	2	
T. Downey, ss			2	0	1	0	0	0	0	1	0	0	0	0	1	0	0	0	0	.333	1	1	0	1	
H. Wolter, ph			0	0	0	0	0	0	0	0	0	1	1	0	0	0	0	0	0	.000	0	0	0	0	
E. Willett, p			1	0	0	0	0	0	0	0	0	0	0	0	0	0	0	0	0	.000					
T. Sparks, p			0	0	0	0	0	0	0	0	0	0	0	0	0	0	0	0	0	-					
B. Unglaub, ph			1	0	0	0	0	0	0	0	0	0	0	0	0	0	0	0	1	.000	0	0	0	0	
D. Crandall, p			0	0	0	0	0	0	0	0	0	0	0	0	0	0	0	0	0	.000					
G. Mullin, p			1	0	0	1	0	0	0	0	0	1	0	0	0	0	0	0	0	.333					
R. Dooin, c			3	0	1	1	0	0	0	1	1	0	0	0	0	0	0	0	0	.333	5	1	0	0	0
B. Becker, ph			1	0	0	0	0	0	0	0	0	0	0	0	0	0	0	0	0	.000	0	0	0	0	
E. Abbaticchio, ss			2	0	0	0	0	0	0	0	0	1	0	0	0	0	0	1	0	.333	2	2	0	1	
R. Kroh, p			3	0	0	0	0	0	0	0	0	0	0	0	0	0	0	0	0	.000					
O. Stanage, ph-c			4	0	2	0	1	1	0	5	0	0	0	0	0	0	0	0	0	.333	3	0	1	0	0
Totals			57	3	14	3	4	1	0	20	5	10	7	1	2	0	1	1	3						
NAME	FT	G SC	IP	н	R	ER	2B	3B	HR	BF	SO	BB	IBB	HB	SH	SF	WP	BK	IR	ERA					
R. Kroh	311	74		5	1	1	2	0	0	33			0	1	0	0	0	0	0		1	1	0	0	
E. Willett			3.0	3	1	1	0	0	0	14	1	_	0	0	0	0	0	0	0		0	2	0		
T. Sparks			1.0	0	0	ō	0	0	0	3	0		1	0	0	1	0	0	3		0	0	0		
D. Crandall			2.1	1	0	0	0	0	0	10	1		1	0	0	0	0	0	0		0	0	0		
G. Mullin, W, 1-1			1.2	1	0	0	0	0	0	6	0		1	0	0	0	0	0	1		1	1	0		
Totals			17.0		2	2	2	0	0	66	5		3	1	0	1	0	0	4		51	17	2		0
						1				8.5.								1	0		1005	- 1.1			
GAME DATA																									
Day Game played on Satu			ber 2	, 19	909																				
Regulation Game, Time:	: 61:	08m																							
BBW Update #30																									
PbP Update #10																									
-																									

GAME THREE

GAME 3:

We switch for the next 3 games to Starrucca's Home ballpark, where WE will now get last at bats, and we need it in this game, twice!

The game sees each team push across a lone run in the Regulation 9 innings. We going to extras! We get so deep into xtra innings that it resembles a vote for the Speaker of the House. It just goes on and on and on!

In the 13th, London scratches out a run.....but Starrucca matches it in the bot 13th.

The game keeps going on like a losing vote for Kevin McCarthey!

Bot 17th: Al Mattern is on the mound for London, he's the last one standing in the Tecumseh bullpen. We finally find somebody we can get to. Mattern used the Intentional Walk to get out of a jam in the 16th, but here in the 17th when he tries it again, it bites him in the ass. He ends up loading the bases, and then, WALKING in the winning run with the bases loaded!!!

Spans win one, finally, 3-2. Note: every game so far has been a 1 run game decided in a teams last at bats.

Both mgrs. have lowered their life expectancy by 5 years!

London Tecumsehs at South Starrucca Ains	pans																					,			×
Team		1 2	2 3	3	4	5	e	5	7	8	9		R	Н		E		LO	B D	P					
London Tecumsehs		1 3	3 C)	0	1	C)	0	1	1		7	11		0	8	8	8	0					
South Starrucca Ainspans		0 0) 1	L	0	0	1		0	0	0		2	5		1		i.	7	3					
						_	ond	on	Tocu	msel		Carr	0 4)								_			_	_
NAME	FT		AB	R	ur	RBI						BB		HBP	сц	CE	CD	CS (200	AVG	PO	А	E	DP	DD
D. Hoffman, cf	FI.		3	2	0		20	0			0	2	0	0	0	0	0		0	.167	7	0	0	0	PD
E. Grant, 3b			4	1	3	2	1	0	0	4	0	1	0	0	0	0	0	0	0	.421	0	1	0	0	
			4	0	1	2	0	1	0	3	0	1	0	0	0	0	0	0	0	.176	5	0	0	0	
A. Burch, rf				1	1	0	0	0	0	1	0	1	0	0	0	0	0	0	0	.200	4	0	0	0	0
G. Gibson, c			4	0	2	0	0	0	0	2	0	0	0	0	0	0	0	0	1	.385		0	0	0	0
W. Keeler, If			4	-			0	0	0		0	1	0		0		0	0	0	.333	2 7		0	0	
F. Tenney, 1b				1	1	1	0		0	1	0	0	0	0		0		0	0	.222	0	0		0	
E. Hebscher, 2b			4	2	0	0	0	1	0	0		0	0	0	0	0	0	0	0		2	2	0	0	
M. Doolan, ss								0	100		1				0	0	0			.063	2	3	0	0	
N. Rucker, p			4	0	1	1	0	0	0	1	0	0	0	0	0	0	0	0	1	.143					
Totals			36	7	11	6	1	2	0	16	1	6	0	0	0	0	0	0	2						
NAME	FT	G SC	C IP	Н	R	ER	2B	3B	HR	BF	SO	BB	IBB	HB	SH	SF	WP	BK	IR	ERA					
N. Rucker, W, 1-0		68	39.0	5	2	2	1	0	0	36	3	4	0	0	0	0	0	0	0	3.38	0	2	0	0	
Totals			9.0	5	2	2	1	0	0	36	3	4	0	0	0	0	0	0	0		27	8	0	0	0
				_		Cou	th C	to be		Aine		e 10	Game	43		_							_		
NAME	FT		AB	R		RBI		3B		1.000	SO			HBP	сц	CE	CD	CS (AVG	PO	A	E	DP	DD
D. Jones, If			3	0	0		20	0	0	10	1	1	0	0	0	0	0	0	0	.105	3	0	0	0	FD
S. Evans, rf			3	0	0	0	0	0	0	0	0	1	0	0	0	0	0	0	0	.250	0	0	0	0	
L. Doyle, 2b			4	1	2	1	1	0	0	3	0	0	0	0	0	0	0	0	0	.350	2	9	0	3	
H. Baker, 3b			3	0	1	0	0	0	0	1	0	1	0	0	0	0	0	0	0	.444	1	2	0	1	
C. Wilson, cf			4	0	0	0	0	0	0	0	2	0	0	0	0	0	0	0	0	.125	2	0	0	0	
T. Jones, 1b			4	0	2	1	0	0	0	2	0	0	0	0	0	0	0	0	0	.125	13	0	1	2	
O. Stanage, c			4	0	0	0	0	0	0	0	0	0	0	0	0	0	0	0	0	.200	2	0	0	0	0
E. Abbaticchio, ss			3	0	0	0	0	0	0	0	0	1	0	0	0	0	0	0	0	.167	4	5	0	2	U
C. Falkenberg, p			1	1	0	0	0	0	0	0	0	0	0	0	0	0	0	0	0	.000		2	0	2	
N. Ball, ph			1	0	0	0	0	0	0	0	0	0	0	0	0	0	0	0	0	.000	0	0	0	0	
T. Sparks, p			0	0	0	0	0	0	0	0	0	0	0	0	0	0	0	0	0	.000	U	U	0	U	
J. Delahanty, ph			1	0	0	0	0	0	0	0	0	0	0	0	0	0	0	0	0	.000	0	0	0	0	
			0	0	0	0	0	0	0	0	0	0	0	0	0	0	0	0	0	.000	U	U	U	U	
B. Groom, p B. Unglaub, ph			1	0	0	0	0	0	0	0	0	0	0	0	0	0	0	0	0	.000	0	0	0	0	
Totals			32	2	5	2	1	0	0	6	3	4	0	0	0	0	0	0	0	.000	U	U	0	0	
TULAIS				2	5	2	T	U	0	0	2	4	U	U	U	U	U	0	U						
NAME	FT	G SC		H		ER	2B	3B	HR		SO	BB	IBB	HB	SH	SF	WP		IR	ERA					
C. Falkenberg, L, 0-1		37	7 5.0	5	5	2	1	0	0	25	0	6	0	0	0	0	0	0	0	3.60	0	2	0	0	
T. Sparks			2.0	1	0	0	0	0	0	7	0	0	0	0	0	0	0	0	0	.00	0	0	0	0	
B. Groom			2.0	5	2	2	0	2	0	10	1	0	0	0	0	0	0	0	0	9.00	0	0	0	0	
Totals			9.0	11	7	4	1	2	0	42	1	6	0	0	0	0	0	0	0		27	18	1	3	0
k																									

GAME 4:

This game broke the pattern...it was just a common 7-2 shellacking by London where Starrucca never led and stayed far behind the whole game.....London now up 3 games to 1, and things weren't looking good for the Ainspans. One more Span loss would send them home for the off season.

																	_							
pans																						—		3
1	. 2	3	8	4	5	6		7	8	9	10	11	12											
C) 0					0		0	1	0	0	0	0											
C) 0	0		0	0	2		0	0	0	0	0	0											
13	3 14	8	R		Н		Е		LOB	DP														
C) ()		2		6		1	_	5	0														
C) 1		3		8		0		12	1														
					L	ond	on '	Теси	imsel	hs ((Gam	ie 5)												
FT		AB	R	HR	BI	2B 3	3B	HR	TB	SO	BB	IBB	HBP :	SH	SF	SB (CS G	SDP	AVG	PO	Α	Е	DP	PB
		6	0	2	0	0	0	0	2	0	0	0	0	0	0	0	0	0	.208	3	0	0	0	
		6	0	0	1	0	0	0	0	0	0	0	0	0	0	0	0	0	.320	1	4	0	0	
		5	0	0	0	0	0	0	0	1	1	0	0	0	0	0	0	0	.136	5	0	0	0	
		4	0	1	0	0	0	0	1	0	1	0	0	0	0	0	0	0	.211	6	0	0	0	1
		0	0	0	0	0	0	0	0	0	0	0	0	0	0	0	1	0 1	1.000	0	0	0	0	
		0	0	0	0	0	0	0	0	0	0	0	0	0	0	0	0	0	-	1	0	0	0	0
		1	0	0	0	0	0	0	0	1	0	0	0	0	0	0	0	0	.500	0	0	0	0	0
		5	1	0	0	0	0	0	0	1	0	0	0	0	0	0	0	0	.278	0	1	0	0	
		4	0	0	0	0	0	0	0	0	1	0	0	0	0	0	0	0	.250	18	2	0	0	
		5	0	2	1	0	0	0	2	1	0	0	0	0	0	0	0	0	.286	2	3	1	0	
		5	0	0	0	0	0	0	0	0	0	0	0	0	0	0	0	1	.048	1	4	0	0	
		2	0	0	0	0	0	0	0	0	0	0	0	0	0	0	0	0	.000					
		1	1	1	0	0	0	0	1	0	0	0	0	0	0	0	0	0	.444	0	0	0	0	
		1	0	0	0	0	0	0	0	0	0	0	0	0	0	0	0	0	.000					
		0	0	0	0	0	0	0	0	0	0	0	0	0	0	0	0	0	-					
		1	0	0	0	0	0	0	0	0	0	0	0	0	0	0	0	0	.000	0	0	0	0	
		0	0	0	0	0	0	0	0	0	0	0	0	0	0	0	0	0	6010 100 100 100000 100					
		46	2	6	2	0	0	0	6	4	3	0	0	0	0	0	1	1						
FT	G SC		Н									IBB	HB	SH		WP	BK							
	56		7	2	2	2	0	0			2	0	0	0	0	0	0			1	4	0	0	
		4.2	1	0	0	0	0	0	17	0	1	0	1	0		0	0	0	.00	1	1	0	0	
		.1	0	0	0	0	0	0	1	0	0	0	0	0	0	0	0	1	.00	0	0	0	0	
		1.0	0	1	1	0	0	0	7		_ 2	0	1	1	0	0	0	0	6.75	0	1	0	0	
		13.0	8	3	3	2	0	0	54	4	5	0	2	1	0	0	0	1		39	20	1	0	
	1 () () () () () () () () () () () () ()	1 2 0 0 13 14 0 0 1 FT	1 2 3 0 0 0 13 14 0 0 0 1 FT AB 6 6 5 4 0 0 1 5 4 0 0 1 5 2 1 5 4 5 5 2 1 1 0 1 0 1 5 2 1 1 0 1 0 1 0 1 0 46 FT G SC IP 56 7.0 4.2 .1 1.0 .1	1 2 3 0 0 0 13 14 R 0 0 2 0 1 3 FT AB R 6 0 6 0 7 4 0 0 0 0 1 0 0 1 0 0 1 0 0 1 0 0 1 1 0 0 1 1 1 0 0 1 1 1 1 0 0 1 1 1 1 0 0 1 1 0 0 0 1 1 1 0 0 0 0 1 1 0 0 0 1 1 0 0 1 1 1 1 <t< td=""><td>1 2 3 4 0 0 0 0 13 14 R 0 0 0 2 0 0 0 2 0 13 14 R 10 0 0 2 0 13 14 R 10 0 0 2 0 6 0 2 0 6 0 0 0 6 0 0 0 6 0 0 0 1 0 0 0 14 0 1 0 14 0 0 0 1 0 0 0 1 1 1 1 1 1 1 1 1 0 0 0 1 1 1 1 1 1 1 1 1 0 0 0 1</td></t<> <td>1 2 3 4 5 0 0 0 0 1 0 0 0 0 0 13 14 R H 0 0 2 6 0 1 3 8 FT AB R HRBI 6 0 2 0 6 0 1 0 0 FT AB R HRBI 6 0 2 0 6 0 0 1 0 7 AB R HRBI 0 6 0 2 0 0 6 0 0 1 0 6 0 0 0 0 1 0 0 0 0 1 0 0 0 0 1 0 0 0 0 1 1 1 0 0 1 0 0<td>1 2 3 4 5 6 0 0 0 0 1 0 0 0 0 0 2 6 0 1 3 8 8 14 0 0 2 6 3 3 13 14 R H 1 0 0 0 2 6 3 3 FT AB R HRBI 2B 3 6 0 2 0 0 0 6 0 1 0 0 0 6 0 0 1 0 0 6 0 0 0 0 0 6 0 0 0 0 0 6 0 0 0 0 0 6 0 0 0 0 0 1 0 0 0 0 0 1 0 0 0 0<</td><td>1 2 3 4 5 6 0 0 0 0 1 0 0 0 0 0 2 6 1 0 0 2 6 1 1 1 1 1 0 0 2 6 1 1 3 8 0 E 6 0 2 0 0 0 0 FT AB R HRBI 2B 3B 6 0 1 0 0 FT AB R HRBI 2B 3B 6 0 1 0 0 6 0 2 0 0 0 0 0 0 0 6 0 2 0 <td< td=""><td>1 2 3 4 5 6 7 0 0 0 0 1 0 0 13 14 R H E 0 1 0 0 2 6 1 1 1 1 0 1 3 8 0 0 1 1 1 0 1 3 8 0 1 <</td><td>1 2 3 4 5 6 7 8 0 0 0 0 1 0 0 1 0 0 0 0 2 0 0 13 14 R H E LOB 0 0 2 6 1 5 0 1 3 8 0 12 FT AB R HRBI 2B 3B HR TB 6 0 2 0 0 0 0 2 0 0 0 2 6 0 2 0 0 0 0 0 0 2 6 0 0 1 0 <td< td=""><td>1 2 3 4 5 6 7 8 9 0 0 0 0 1 0 0 1 0 0 1 0 0 0 0 0 0 0 2 0 0 0 0 13 14 R H E LOB DP 0 0 2 6 1 5 0 0 1 3 8 0 12 1 LOB R HRBI 2B 3B R TB SO FT AB R HRBI 2B 3B HR 1 0</td><td>1 2 3 4 5 6 7 8 9 10 0 0 0 0 1 0 0 1 0 0 0 0 0 0 1 0 0 1 0 0 13 14 R H E LOB DP 0 0 0 2 6 1 5 0 0 12 1 0 0 2 6 1 5 0 0 12 1 FT AB R HRBI 2B 3B HR TB 50 50 6 0 2 0 0 0 0 0 0 0 0 6 0 1 0</td><td>1 2 3 4 5 6 7 8 9 10 11 0 0 0 1 0 0 1 0 0 0 0 0 0 0 0 0 2 0 0 0 0 0 13 14 R H E LOB DP 1 0 0 0 0 0 2 6 1 5 0 1 0</td><td>1 2 3 4 5 6 7 8 9 10 11 12 0 0 0 0 1 0 0 1 0<td>1 2 3 4 5 6 7 8 9 10 11 12 0 0 0 0 1 0 0 1 0<td>1 2 3 4 5 6 7 8 9 10 11 12 0 0 0 0 1 0 0 1 0<td>1 2 3 4 5 6 7 8 9 10 11 12 0 0 0 0 1 0 0 1 0<td>1 2 3 4 5 6 7 8 9 10 11 12 0 0 0 0 1 0 0 0 0 0 0 13 14 R H E LOB DP D</td><td>1 2 3 4 5 6 7 8 9 10 11 12 0 0 0 0 1 0 0 0 0 0 0 0 0 0 0 2 0 0 0 0 0 0 13 14 R H E LOB DP 0</td><td>1 2 3 4 5 6 7 8 9 10 11 12 0 0 0 0 0 2 0 1 0 0 0 0 13 14 R H E LOB DP 5 0 <</td><td>1 2 3 4 5 6 7 8 9 10 11 12 0 0 0 0 0 1 0<td>1 2 3 4 5 6 7 8 9 10 11 12 0 0 0 0 1 0<td>1 2 3 4 5 6 7 8 9 10 11 12 0 0 0 0 1 0 0 1 0<td>1 2 3 4 5 6 7 8 9 10 11 12 0 0 0 0 0 1 0</td></td></td></td></td></td></td></td></td<></td></td<></td></td>	1 2 3 4 0 0 0 0 13 14 R 0 0 0 2 0 0 0 2 0 13 14 R 10 0 0 2 0 13 14 R 10 0 0 2 0 6 0 2 0 6 0 0 0 6 0 0 0 6 0 0 0 1 0 0 0 14 0 1 0 14 0 0 0 1 0 0 0 1 1 1 1 1 1 1 1 1 0 0 0 1 1 1 1 1 1 1 1 1 0 0 0 1	1 2 3 4 5 0 0 0 0 1 0 0 0 0 0 13 14 R H 0 0 2 6 0 1 3 8 FT AB R HRBI 6 0 2 0 6 0 1 0 0 FT AB R HRBI 6 0 2 0 6 0 0 1 0 7 AB R HRBI 0 6 0 2 0 0 6 0 0 1 0 6 0 0 0 0 1 0 0 0 0 1 0 0 0 0 1 0 0 0 0 1 1 1 0 0 1 0 0 <td>1 2 3 4 5 6 0 0 0 0 1 0 0 0 0 0 2 6 0 1 3 8 8 14 0 0 2 6 3 3 13 14 R H 1 0 0 0 2 6 3 3 FT AB R HRBI 2B 3 6 0 2 0 0 0 6 0 1 0 0 0 6 0 0 1 0 0 6 0 0 0 0 0 6 0 0 0 0 0 6 0 0 0 0 0 6 0 0 0 0 0 1 0 0 0 0 0 1 0 0 0 0<</td> <td>1 2 3 4 5 6 0 0 0 0 1 0 0 0 0 0 2 6 1 0 0 2 6 1 1 1 1 1 0 0 2 6 1 1 3 8 0 E 6 0 2 0 0 0 0 FT AB R HRBI 2B 3B 6 0 1 0 0 FT AB R HRBI 2B 3B 6 0 1 0 0 6 0 2 0 0 0 0 0 0 0 6 0 2 0 <td< td=""><td>1 2 3 4 5 6 7 0 0 0 0 1 0 0 13 14 R H E 0 1 0 0 2 6 1 1 1 1 0 1 3 8 0 0 1 1 1 0 1 3 8 0 1 <</td><td>1 2 3 4 5 6 7 8 0 0 0 0 1 0 0 1 0 0 0 0 2 0 0 13 14 R H E LOB 0 0 2 6 1 5 0 1 3 8 0 12 FT AB R HRBI 2B 3B HR TB 6 0 2 0 0 0 0 2 0 0 0 2 6 0 2 0 0 0 0 0 0 2 6 0 0 1 0 <td< td=""><td>1 2 3 4 5 6 7 8 9 0 0 0 0 1 0 0 1 0 0 1 0 0 0 0 0 0 0 2 0 0 0 0 13 14 R H E LOB DP 0 0 2 6 1 5 0 0 1 3 8 0 12 1 LOB R HRBI 2B 3B R TB SO FT AB R HRBI 2B 3B HR 1 0</td><td>1 2 3 4 5 6 7 8 9 10 0 0 0 0 1 0 0 1 0 0 0 0 0 0 1 0 0 1 0 0 13 14 R H E LOB DP 0 0 0 2 6 1 5 0 0 12 1 0 0 2 6 1 5 0 0 12 1 FT AB R HRBI 2B 3B HR TB 50 50 6 0 2 0 0 0 0 0 0 0 0 6 0 1 0</td><td>1 2 3 4 5 6 7 8 9 10 11 0 0 0 1 0 0 1 0 0 0 0 0 0 0 0 0 2 0 0 0 0 0 13 14 R H E LOB DP 1 0 0 0 0 0 2 6 1 5 0 1 0</td><td>1 2 3 4 5 6 7 8 9 10 11 12 0 0 0 0 1 0 0 1 0<td>1 2 3 4 5 6 7 8 9 10 11 12 0 0 0 0 1 0 0 1 0<td>1 2 3 4 5 6 7 8 9 10 11 12 0 0 0 0 1 0 0 1 0<td>1 2 3 4 5 6 7 8 9 10 11 12 0 0 0 0 1 0 0 1 0<td>1 2 3 4 5 6 7 8 9 10 11 12 0 0 0 0 1 0 0 0 0 0 0 13 14 R H E LOB DP D</td><td>1 2 3 4 5 6 7 8 9 10 11 12 0 0 0 0 1 0 0 0 0 0 0 0 0 0 0 2 0 0 0 0 0 0 13 14 R H E LOB DP 0</td><td>1 2 3 4 5 6 7 8 9 10 11 12 0 0 0 0 0 2 0 1 0 0 0 0 13 14 R H E LOB DP 5 0 <</td><td>1 2 3 4 5 6 7 8 9 10 11 12 0 0 0 0 0 1 0<td>1 2 3 4 5 6 7 8 9 10 11 12 0 0 0 0 1 0<td>1 2 3 4 5 6 7 8 9 10 11 12 0 0 0 0 1 0 0 1 0<td>1 2 3 4 5 6 7 8 9 10 11 12 0 0 0 0 0 1 0</td></td></td></td></td></td></td></td></td<></td></td<></td>	1 2 3 4 5 6 0 0 0 0 1 0 0 0 0 0 2 6 0 1 3 8 8 14 0 0 2 6 3 3 13 14 R H 1 0 0 0 2 6 3 3 FT AB R HRBI 2B 3 6 0 2 0 0 0 6 0 1 0 0 0 6 0 0 1 0 0 6 0 0 0 0 0 6 0 0 0 0 0 6 0 0 0 0 0 6 0 0 0 0 0 1 0 0 0 0 0 1 0 0 0 0<	1 2 3 4 5 6 0 0 0 0 1 0 0 0 0 0 2 6 1 0 0 2 6 1 1 1 1 1 0 0 2 6 1 1 3 8 0 E 6 0 2 0 0 0 0 FT AB R HRBI 2B 3B 6 0 1 0 0 FT AB R HRBI 2B 3B 6 0 1 0 0 6 0 2 0 0 0 0 0 0 0 6 0 2 0 <td< td=""><td>1 2 3 4 5 6 7 0 0 0 0 1 0 0 13 14 R H E 0 1 0 0 2 6 1 1 1 1 0 1 3 8 0 0 1 1 1 0 1 3 8 0 1 <</td><td>1 2 3 4 5 6 7 8 0 0 0 0 1 0 0 1 0 0 0 0 2 0 0 13 14 R H E LOB 0 0 2 6 1 5 0 1 3 8 0 12 FT AB R HRBI 2B 3B HR TB 6 0 2 0 0 0 0 2 0 0 0 2 6 0 2 0 0 0 0 0 0 2 6 0 0 1 0 <td< td=""><td>1 2 3 4 5 6 7 8 9 0 0 0 0 1 0 0 1 0 0 1 0 0 0 0 0 0 0 2 0 0 0 0 13 14 R H E LOB DP 0 0 2 6 1 5 0 0 1 3 8 0 12 1 LOB R HRBI 2B 3B R TB SO FT AB R HRBI 2B 3B HR 1 0</td><td>1 2 3 4 5 6 7 8 9 10 0 0 0 0 1 0 0 1 0 0 0 0 0 0 1 0 0 1 0 0 13 14 R H E LOB DP 0 0 0 2 6 1 5 0 0 12 1 0 0 2 6 1 5 0 0 12 1 FT AB R HRBI 2B 3B HR TB 50 50 6 0 2 0 0 0 0 0 0 0 0 6 0 1 0</td><td>1 2 3 4 5 6 7 8 9 10 11 0 0 0 1 0 0 1 0 0 0 0 0 0 0 0 0 2 0 0 0 0 0 13 14 R H E LOB DP 1 0 0 0 0 0 2 6 1 5 0 1 0</td><td>1 2 3 4 5 6 7 8 9 10 11 12 0 0 0 0 1 0 0 1 0<td>1 2 3 4 5 6 7 8 9 10 11 12 0 0 0 0 1 0 0 1 0<td>1 2 3 4 5 6 7 8 9 10 11 12 0 0 0 0 1 0 0 1 0<td>1 2 3 4 5 6 7 8 9 10 11 12 0 0 0 0 1 0 0 1 0<td>1 2 3 4 5 6 7 8 9 10 11 12 0 0 0 0 1 0 0 0 0 0 0 13 14 R H E LOB DP D</td><td>1 2 3 4 5 6 7 8 9 10 11 12 0 0 0 0 1 0 0 0 0 0 0 0 0 0 0 2 0 0 0 0 0 0 13 14 R H E LOB DP 0</td><td>1 2 3 4 5 6 7 8 9 10 11 12 0 0 0 0 0 2 0 1 0 0 0 0 13 14 R H E LOB DP 5 0 <</td><td>1 2 3 4 5 6 7 8 9 10 11 12 0 0 0 0 0 1 0<td>1 2 3 4 5 6 7 8 9 10 11 12 0 0 0 0 1 0<td>1 2 3 4 5 6 7 8 9 10 11 12 0 0 0 0 1 0 0 1 0<td>1 2 3 4 5 6 7 8 9 10 11 12 0 0 0 0 0 1 0</td></td></td></td></td></td></td></td></td<></td></td<>	1 2 3 4 5 6 7 0 0 0 0 1 0 0 13 14 R H E 0 1 0 0 2 6 1 1 1 1 0 1 3 8 0 0 1 1 1 0 1 3 8 0 1 <	1 2 3 4 5 6 7 8 0 0 0 0 1 0 0 1 0 0 0 0 2 0 0 13 14 R H E LOB 0 0 2 6 1 5 0 1 3 8 0 12 FT AB R HRBI 2B 3B HR TB 6 0 2 0 0 0 0 2 0 0 0 2 6 0 2 0 0 0 0 0 0 2 6 0 0 1 0 <td< td=""><td>1 2 3 4 5 6 7 8 9 0 0 0 0 1 0 0 1 0 0 1 0 0 0 0 0 0 0 2 0 0 0 0 13 14 R H E LOB DP 0 0 2 6 1 5 0 0 1 3 8 0 12 1 LOB R HRBI 2B 3B R TB SO FT AB R HRBI 2B 3B HR 1 0</td><td>1 2 3 4 5 6 7 8 9 10 0 0 0 0 1 0 0 1 0 0 0 0 0 0 1 0 0 1 0 0 13 14 R H E LOB DP 0 0 0 2 6 1 5 0 0 12 1 0 0 2 6 1 5 0 0 12 1 FT AB R HRBI 2B 3B HR TB 50 50 6 0 2 0 0 0 0 0 0 0 0 6 0 1 0</td><td>1 2 3 4 5 6 7 8 9 10 11 0 0 0 1 0 0 1 0 0 0 0 0 0 0 0 0 2 0 0 0 0 0 13 14 R H E LOB DP 1 0 0 0 0 0 2 6 1 5 0 1 0</td><td>1 2 3 4 5 6 7 8 9 10 11 12 0 0 0 0 1 0 0 1 0<td>1 2 3 4 5 6 7 8 9 10 11 12 0 0 0 0 1 0 0 1 0<td>1 2 3 4 5 6 7 8 9 10 11 12 0 0 0 0 1 0 0 1 0<td>1 2 3 4 5 6 7 8 9 10 11 12 0 0 0 0 1 0 0 1 0<td>1 2 3 4 5 6 7 8 9 10 11 12 0 0 0 0 1 0 0 0 0 0 0 13 14 R H E LOB DP D</td><td>1 2 3 4 5 6 7 8 9 10 11 12 0 0 0 0 1 0 0 0 0 0 0 0 0 0 0 2 0 0 0 0 0 0 13 14 R H E LOB DP 0</td><td>1 2 3 4 5 6 7 8 9 10 11 12 0 0 0 0 0 2 0 1 0 0 0 0 13 14 R H E LOB DP 5 0 <</td><td>1 2 3 4 5 6 7 8 9 10 11 12 0 0 0 0 0 1 0<td>1 2 3 4 5 6 7 8 9 10 11 12 0 0 0 0 1 0<td>1 2 3 4 5 6 7 8 9 10 11 12 0 0 0 0 1 0 0 1 0<td>1 2 3 4 5 6 7 8 9 10 11 12 0 0 0 0 0 1 0</td></td></td></td></td></td></td></td></td<>	1 2 3 4 5 6 7 8 9 0 0 0 0 1 0 0 1 0 0 1 0 0 0 0 0 0 0 2 0 0 0 0 13 14 R H E LOB DP 0 0 2 6 1 5 0 0 1 3 8 0 12 1 LOB R HRBI 2B 3B R TB SO FT AB R HRBI 2B 3B HR 1 0	1 2 3 4 5 6 7 8 9 10 0 0 0 0 1 0 0 1 0 0 0 0 0 0 1 0 0 1 0 0 13 14 R H E LOB DP 0 0 0 2 6 1 5 0 0 12 1 0 0 2 6 1 5 0 0 12 1 FT AB R HRBI 2B 3B HR TB 50 50 6 0 2 0 0 0 0 0 0 0 0 6 0 1 0	1 2 3 4 5 6 7 8 9 10 11 0 0 0 1 0 0 1 0 0 0 0 0 0 0 0 0 2 0 0 0 0 0 13 14 R H E LOB DP 1 0 0 0 0 0 2 6 1 5 0 1 0	1 2 3 4 5 6 7 8 9 10 11 12 0 0 0 0 1 0 0 1 0 <td>1 2 3 4 5 6 7 8 9 10 11 12 0 0 0 0 1 0 0 1 0<td>1 2 3 4 5 6 7 8 9 10 11 12 0 0 0 0 1 0 0 1 0<td>1 2 3 4 5 6 7 8 9 10 11 12 0 0 0 0 1 0 0 1 0<td>1 2 3 4 5 6 7 8 9 10 11 12 0 0 0 0 1 0 0 0 0 0 0 13 14 R H E LOB DP D</td><td>1 2 3 4 5 6 7 8 9 10 11 12 0 0 0 0 1 0 0 0 0 0 0 0 0 0 0 2 0 0 0 0 0 0 13 14 R H E LOB DP 0</td><td>1 2 3 4 5 6 7 8 9 10 11 12 0 0 0 0 0 2 0 1 0 0 0 0 13 14 R H E LOB DP 5 0 <</td><td>1 2 3 4 5 6 7 8 9 10 11 12 0 0 0 0 0 1 0<td>1 2 3 4 5 6 7 8 9 10 11 12 0 0 0 0 1 0<td>1 2 3 4 5 6 7 8 9 10 11 12 0 0 0 0 1 0 0 1 0<td>1 2 3 4 5 6 7 8 9 10 11 12 0 0 0 0 0 1 0</td></td></td></td></td></td></td>	1 2 3 4 5 6 7 8 9 10 11 12 0 0 0 0 1 0 0 1 0 <td>1 2 3 4 5 6 7 8 9 10 11 12 0 0 0 0 1 0 0 1 0<td>1 2 3 4 5 6 7 8 9 10 11 12 0 0 0 0 1 0 0 1 0<td>1 2 3 4 5 6 7 8 9 10 11 12 0 0 0 0 1 0 0 0 0 0 0 13 14 R H E LOB DP D</td><td>1 2 3 4 5 6 7 8 9 10 11 12 0 0 0 0 1 0 0 0 0 0 0 0 0 0 0 2 0 0 0 0 0 0 13 14 R H E LOB DP 0</td><td>1 2 3 4 5 6 7 8 9 10 11 12 0 0 0 0 0 2 0 1 0 0 0 0 13 14 R H E LOB DP 5 0 <</td><td>1 2 3 4 5 6 7 8 9 10 11 12 0 0 0 0 0 1 0<td>1 2 3 4 5 6 7 8 9 10 11 12 0 0 0 0 1 0<td>1 2 3 4 5 6 7 8 9 10 11 12 0 0 0 0 1 0 0 1 0<td>1 2 3 4 5 6 7 8 9 10 11 12 0 0 0 0 0 1 0</td></td></td></td></td></td>	1 2 3 4 5 6 7 8 9 10 11 12 0 0 0 0 1 0 0 1 0 <td>1 2 3 4 5 6 7 8 9 10 11 12 0 0 0 0 1 0 0 1 0<td>1 2 3 4 5 6 7 8 9 10 11 12 0 0 0 0 1 0 0 0 0 0 0 13 14 R H E LOB DP D</td><td>1 2 3 4 5 6 7 8 9 10 11 12 0 0 0 0 1 0 0 0 0 0 0 0 0 0 0 2 0 0 0 0 0 0 13 14 R H E LOB DP 0</td><td>1 2 3 4 5 6 7 8 9 10 11 12 0 0 0 0 0 2 0 1 0 0 0 0 13 14 R H E LOB DP 5 0 <</td><td>1 2 3 4 5 6 7 8 9 10 11 12 0 0 0 0 0 1 0<td>1 2 3 4 5 6 7 8 9 10 11 12 0 0 0 0 1 0<td>1 2 3 4 5 6 7 8 9 10 11 12 0 0 0 0 1 0 0 1 0<td>1 2 3 4 5 6 7 8 9 10 11 12 0 0 0 0 0 1 0</td></td></td></td></td>	1 2 3 4 5 6 7 8 9 10 11 12 0 0 0 0 1 0 0 1 0 <td>1 2 3 4 5 6 7 8 9 10 11 12 0 0 0 0 1 0 0 0 0 0 0 13 14 R H E LOB DP D</td> <td>1 2 3 4 5 6 7 8 9 10 11 12 0 0 0 0 1 0 0 0 0 0 0 0 0 0 0 2 0 0 0 0 0 0 13 14 R H E LOB DP 0</td> <td>1 2 3 4 5 6 7 8 9 10 11 12 0 0 0 0 0 2 0 1 0 0 0 0 13 14 R H E LOB DP 5 0 <</td> <td>1 2 3 4 5 6 7 8 9 10 11 12 0 0 0 0 0 1 0<td>1 2 3 4 5 6 7 8 9 10 11 12 0 0 0 0 1 0<td>1 2 3 4 5 6 7 8 9 10 11 12 0 0 0 0 1 0 0 1 0<td>1 2 3 4 5 6 7 8 9 10 11 12 0 0 0 0 0 1 0</td></td></td></td>	1 2 3 4 5 6 7 8 9 10 11 12 0 0 0 0 1 0 0 0 0 0 0 13 14 R H E LOB DP D	1 2 3 4 5 6 7 8 9 10 11 12 0 0 0 0 1 0 0 0 0 0 0 0 0 0 0 2 0 0 0 0 0 0 13 14 R H E LOB DP 0	1 2 3 4 5 6 7 8 9 10 11 12 0 0 0 0 0 2 0 1 0 0 0 0 13 14 R H E LOB DP 5 0 <	1 2 3 4 5 6 7 8 9 10 11 12 0 0 0 0 0 1 0 <td>1 2 3 4 5 6 7 8 9 10 11 12 0 0 0 0 1 0<td>1 2 3 4 5 6 7 8 9 10 11 12 0 0 0 0 1 0 0 1 0<td>1 2 3 4 5 6 7 8 9 10 11 12 0 0 0 0 0 1 0</td></td></td>	1 2 3 4 5 6 7 8 9 10 11 12 0 0 0 0 1 0 <td>1 2 3 4 5 6 7 8 9 10 11 12 0 0 0 0 1 0 0 1 0<td>1 2 3 4 5 6 7 8 9 10 11 12 0 0 0 0 0 1 0</td></td>	1 2 3 4 5 6 7 8 9 10 11 12 0 0 0 0 1 0 0 1 0 <td>1 2 3 4 5 6 7 8 9 10 11 12 0 0 0 0 0 1 0</td>	1 2 3 4 5 6 7 8 9 10 11 12 0 0 0 0 0 1 0

GAME FIVE

PLondon Tecumsehs at South Starrucca Ainsp	oans																						-		×
						Sout	th S	tarr	ucca	Ains	pan	s (C	ame	5)											
NAME	FT		AB	R	HR	BI	2B	3B	HR	TB S	50	BB	IBB H	HBP S	SH	SF	SB	CS C	SDP	AVG	PO	A	ΕI	DP	PB
D. Jones, lf			4	0	1	0	0	0	0	1	0	2	0	0	0	0	0	0	0	.130	7	0	0	0	
S. Evans, rf			4	1	0	0	0	0	0	0	0	1	0	0	0	0	0	0	0	.200	4	0	0	0	
E. Willett, p			1	0	0	0	0	0	0	0	0	0	0	0	0	0	0	0	0	.000					
L. Doyle, 2b			6	1	1	0	0	0	0	1	1	0	0	0	0	0	0	0	0	.308	0	4	0	0	
H. Baker, 3b			6	0	2	0	0	0	0	2	1	0	0	0	0	0	0	0	0	.417	0	4	0	0	
C. Wilson, cf			6	0	1	2	1	0	0	2	1	0	0	0	0	0	0	0	0	.136	5	0	0	0	
T. Jones, 1b			4	1	0	0	0	0	0	0	0	0	0	2	0	0	0	0	0	.100	16	1	0	1	
T. Downey, ss			3	0	0	0	0	0	0	0	1	0	0	0	0	0	0	0	0	.222	3	3	0	1	
H. Wolter, ph			1	0	0	0	0	0	0	0	0	0	0	0	0	0	0	0	0	.000	0	0	0	0	
E. Abbaticchio, ss			1	0	0	0	0	0	0	0	0	0	0	0	1	0	0	0	0	.143	1	2	0	0	
R. Dooin, c			3	0	2	0	0	0	0	2	0	0	0	0	0	0	0	0	0	.444	2	0	0	0	0
J. Devore, pr	Ι		0	0	0	0	0	0	0	0	0	0	0	0	0	0	0	0	0	-	0	0	0	0	
O. Stanage, c			2	0	0	0	0	0	0	0	0	1	0	0	0	0	0	0	0	.167	3	1	0	0	0
G. Mullin, p			2	0	1	0	1	0	0	2	0	0	0	0	0	0	0	0	0	.400					
B. Unglaub, ph			1	0	0	0	0	0	0	0	0	0	0	0	0	0	0	0	0	.000	0	0	0	0	
R. Hagerman, p			0	0	0	0	0	0	0	0	0	0	0	0	0	0	0	0	0	.000					
B. Becker, ph-rf			2	0	0	1	0	0	0	0	0	1	0	0	0	0	0	0	0	.000	0	0	0	0	
Totals			46	3	8	3	2	0	0	10	4	5	0	2	1	0	0	0	0						
NAME	FT	G SC	IP	Н	R	ER	2B	3B	HR	BF	SO	BB	IBB	HB	SH	SF	WP	BK	IR	ERA					
G. Mullin	_	66	7.0	3	1	1	0	0	0	26	2	3	0	0	0	0	0	0	0	.56	0	2	0	1	
R. Hagerman, SOP BS, 2			3.0	2	1	1	0	0	0	11	1	0	0	0	0	0	0	0	0	3.86	1	1	0	0	
E. Willett, W, 1-0			4.0	1	0	0	0	0	0	12	1	0	0	0	0	0	0	0	0	1.00	0	1	0	0	
Totals			14.0	6	2	2	0	0	0	49	4	3	0	0	0	0	0	0	0		42	19	0	1	0
GAME DATA Day Game played on Mon Regulation Game, Time: BBW Update #30 PbP Update #10			er 4,	190	9																				

GAME FIVE

GAME 5:

We return to our post-regulation ways....but to get there, we needed a clutch 2 run double to drive in the tying runs by Chief Wilson. Wilson was 2nd in the league in RBI's and he never drove in 2 more important than this pair. We play the 10th, 11th, 12th, 13th, and then the 14th. Fans are getting restless and the mgrs. are burning out. Both of us had opportunities to score, and just couldn't push the run across. Willie Keeler threw out a runner at Home from leftfield, trying to score the winning run. Tecumseh shortstop Mickey Dooan threw a runner out at the plate to keep the game going.

Finally, in the 14th, London was left with Al Mattern again as the last pitcher in their bullpen. And Mattern is nothing if not consistant; for his second game in a row, he first loaded the bases, and then walked another batter, driving in the game winning run!

Spans win! Spans Win! 3-2! They've left a dozen runners on base, but finally push one across.

At this point, we've been going for 3 and a half hours, and a dozen reboots with Zoom. We were burned out. Starrucca was holding on by the skin of their teeth. They won TWO games, in xtra innings, when the opposing pitcher WALKED the batter with the bases loaded, to lose the game! Without that wildness, we would have been swept and sent on our way. We now live to fight another day.

These first five games though had to have been one of the most tense, yet satisfying contests I can remember having. Both mgrs. pulled out all the stops, used as many players on the roster that they could, and saw the lead turn around in the blink of an eye.

South Starrucca Ainspans at London Tecum	sehs																					3	-		×
Team		1	2	3	4	5	e	5	7	8	9		R	H	ł	E		LO	B D	P					r
South Starrucca Ainspans		3		C	2	0	C)	0	0	1		6	8	3	C			6	1					
London Tecumsehs	0	0	0 (C	3	0	C)	0	1	0		4	10	D	2	2	0	7	0					
					- 3	Sou	th S	tarr	ucca	Ains	pan	s (0	Same	6)											
NAME	FT		AB	R	HF	RBI	2B	3B	HR	ΤВ	SO	BB	IBB	HBP	SH	SF	SB	CS	GDP	AVG	PO	Α	Е	DP	PB
D. Jones, If			4	1	2	0	0	0	0	2	0	0	0	1	0	0	0	0	0	.185	1	0	0	0	
S. Evans, rf			4	1	2	2	0	1	0	4	0	0	0	1	0	0	0	0	0	.250	2	0	0	0	
L. Doyle, 2b			5	0	0	0	0	0	0	0	1	0	0	0	0	0	0	0	0	.258	2	2	0	0	
H. Baker, 3b			4	1	1	2	0	0	1	4	0	0	0	0	0	0	0	0	0	.393	3	1	0	0	
C. Wilson, cf			4	1	1	0	1	0	0	2	0	0	0	0	0	0	0	0	0	.154	3	0	0	0	
T. Jones, 1b			3	0	0	0	0	0	0	0	1	0	0	0	1	0	0	0	0	.087	8	2	0	1	- 1
T. Downey, ss			4	1	1	1	0	0	0	1	0	0	0	0	0	0	0	0	0	.231	2	5	0	1	
R. Dooin, c			4	0	0	0	0	0	0	0	1	0	0	0	0	0	0	0	0	.308	4	0	0	0	0
R. Kroh, p			2	0	0	0	0	0	0	0	0	1	0	0	0	0	0	0	0	.000					
D. Crandall, p			1	1	1	0	0	0	0	1	0	0	0	0	0	0	0	0	0	.500					
E. Willett, p			0	0	0	0	0	0	0	0	0	0	0	0	0	0	0	0	0	.000					
Totals			35	6	8	5	1	1	1	14	3	1	0	2	1	0	0	0	0						
NAME	FT	GS	C IP	н	R	ER	2B	3B	HR	BF	SO	BB	IBB	ΗВ	SH	SF	WP	BK	IR	ERA					
R. Kroh, W, 1-0		4	77.1	8	4	4	2	0	0	32	3	2	0	0	0	0	0	0	0	2.37	2	1	0	0	
D. Crandall, SOP H, 1			1.0	1	0	0	0	0	0	4	1	0	0	0	0	0	0	0	2	.00	0	0	0	0	
E. Willett, SOP S, 1			.2	1	0	0	0	0	0	2	0	0	0	0	0	0	0	0	1	.93	0	1	0	1	
Totals			9.0	10	4	4	2	0	0	38	4	2	0	0	0	0	0	0	3		27	12	0	1	0

South Starrucca Ainspans at London	Tecumsehs																							×
					l	onc	lon	Tecu	msel	ns (Gam	ie 6)												
NAME	FT	AB	R	H	RBI	2B	3B	HR	ΤВ	SO	BB	IBB	HBP	SH	SF	SB	CS	GDP	AVG	PO	Α	Е	DP	PB
D. Hoffman, cf		5	0	2	0	0	0	0	2	0	0	0	0	0	0	0	0	0	.241	4	0	0	0	
E. Grant, 3b		5	1	1	0	0	0	0	1	0	0	0	0	0	0	0	0	1	.300	0	2	0	0	
A. Burch, rf		4	0	0	0	0	0	0	0	0	0	0	0	0	0	0	0	0	.115	1	0	1	0	
G. Gibson, c		4	1	2	0	1	0	0	3	1	0	0	0	0	0	0	0	0	.261	2	0	0	0	0
B. Davidson, pr		0	0	0	0	0	0	0	0	0	0	0	0	0	0	0	0	0	-	0	0	0	0	
B. Bergen, c		0	0	0	0	0	0	0	0	0	0	0	0	0	0	0	0	0	-	1	0	0	0	0
W. Keeler, lf		2	1	2	2	0	0	0	2	0	2	0	0	0	0	0	0	0	.350	1	0	0	0	
W. Alperman, 2b		4	1	1	1	1	0	0	2	0	0	0	0	0	0	0	0	0	.059	3	6	0	0	
E. Hebscher, 1b		4	0	1	1	0	0	0	1	0	0	0	0	0	0	0	0	0	.278	14	2	1	0	
M. Doolan, ss		3	0	0	0	0	0	0	0	0	0	0	0	0	0	0	0	0	.042	0	1	0	0	
P. Deininger, ph		1	0	0	0	0	0	0	0	1	0	0	0	0	0	0	0	0	.400	0	0	0	0	
J. Lake, p		3	0	0	0	0	0	0	0	2	0	0	0	0	0	0	0	0	.000					
N. Clarke, ph		1	0	1	0	0	0	0	1	0	0	0	0	0	0	0	0	0	.667	0	0	0	0	
Totals		36	4	10	4	2	0	0	12	4	2	0	0	0	0	0	0	1						
NAME	FT	G SC IP	Н	R	ER	2B	3B	HR	BF	SO	BB	IBB	HB	SH	SF	WP	BK	IR	ERA					
J. Lake, L, O-1		51 9.0	8	6	5	1	1	1	39	3	1	0	2	1	0	0	0	0	2.81	1	5	0	0	
Totals		9.0	8	6	5	1	1	1	39	3	1	0	2	1	0	0	0	0		27	16	2	0	0

GAME 6:

After a nite of not much rest, we reconvene: Starrucca breaks fast out of the gate....scoring 3 big runs in the top of the first! We obviously needed our rest before this one.

We take a 5-0 lead into the bottom of the 4th, and figure we can coast.

2 runs came on another homerun by Home Run Baker! (I'm just glad his nickname wasn't "Bunt Single Baker" as we would still be at home plate trying to beat one out!)

¹Thinking again that we could coast, London proved to us that we couldn't.

They come back with 3 fast runs, now 5-3, and we end up winning this one 6-4, the game being in doubt right up til the last batter.

Interesting Tidbit: Ed's story on HomeRun Bakers nickname.....came true today; he hit TWO out so far in the series. The only two of the entire match.

The series is now TIED at 3 games apiece.....we go to the Finale with either team showing satisfaction at a series well played and ultra competitive.

South Starrucca Ainspans at London Tecur	nsehs																						-		×
Team		1	2	3	4	5	e	5	7	8	9		R	н		E		LOE	3 D	P					
South Starrucca Ainspans		0	2	0	0	0	0)	0	1	0		3	7		0		e	5	0					
London Tecumsehs		0	0	0	0	0	()	0	0	0		0	4		1		e	5	0					
						Sou	th S	tarr	ucca	Ains	pan	s (C	Game	7)											
NAME	FT		AB	R	Н	RBI	2B	200.00	HR	1.00		BB	IBB		SH	SF	SB	CS (SDP	AVG	PO	А	Е	DP	PB
D. Jones, If			4	0	0	0	0	0	0	0	2	0	0	0	0	0	0	0	0	.161	2	0	0	0	
S. Evans, rf			4	0	1	1	0	0	0	1	1	0	0	0	0	0	0	0	0	.250	1	0	0	0	
L. Doyle, 2b			4	0	0	0	0	0	0	0	1	0	0	0	0	0	0	0	0	.229	2	6	0	0	
H. Baker, 3b			4	1	1	0	0	0	0	1	1	0	0	0	0	0	0	0	0	.375	0	2	0	0	
C. Wilson, cf			4			1	1	0	0	2	1	0	0	0	0	0	0	0	0	.167	3	0	0	0	
T. Jones, 1b			4			ō	0	0	0	1	1	0	0	0	0	0	0	0	0	.111	10	4	0	0	
O. Stanage, c			3			1	0	0	0	2	0	0	0	0	0	1	0	0	0	.267	1	2	0	0	0
J. Devore, pr			0			0	0	0	0	ō	0	0	0	o	0	0	0	0	0	.207	ō	ō	0	0	· ·
R. Dooin, c			0			0	0	0	0	0	0	0	0	0	0	0	0	0	0	.308	0	0	0	0	0
			1			0	0	0	0	0	0	1	0	0	0	0	0	0	0	.125	1	0	0	0	0
E. Abbaticchio, ss						0	0	0	0	0	0	0	0	0	0	0	0	0	0		0	0	0	0	
N. Ball, ph			1	7					1.00		100			1					1.00	.000	U	0	0	0	
C. Falkenberg, p			0	e – 7		0	0	0	0	0	0	0	0	0	0	0	0	0	0	.000					
R. Hagerman, p			0		2.25	0	0	0	0	0	0	0	0	0	0	0	0	0	0	.000		•	~		
B. Unglaub, ph			1			0	0	0	0	0	0	0	0	0	0	0	0	0	0	.000	0	0	0	0	
E. Willett, p			0			0	0	0	0	0	0	0	0	0	0	0	0	0	0	.000					
G. Mullin, p			1		-	0	0	0	0	0	0	0	0	0	1	0	0	0	0	.333					
T. Downey, ss			_ 2		_ 1	0	0	1	0	3	0	0	0	0	0	0	0	0	0	.267	3	0	0	0	
Totals			33	3	7	3	1	1	0	10	7	1	0	0	1	1	0	0	0						
NAME	FT	G	SC IF			ER	2B	3B				BB	IBB	HB S		SF		BK	IR	ERA					
G. Mullin, W, 2-1			65 6.0	3	0	0	0	0	0	22	1	2	0	0	0	0	0	0	0	.41	3	2	0	0	
C. Falkenberg, SOP H, 1			.1	0	0	0	0	0	0	2	0	0	0	1	0	0	0	0	0	3.38	0	0	0	0	
R. Hagerman, SOP H, 1			1.2	1	0	0	0	0	0	6	0	1	0	0	0	0	0	0	1	2.84	0	0	0	0	
E. Willett, SOP S, 2			1.0	0	0	0	0	0	0	3	0	0	0	0	0	0	0	0	0	.84	1	0	0	0	
Totals			9.0	4	0	0	0	0	0	33	1	3	0	1	0	0	0	0	1		27	16	0	0	0
South Starrucca Ainspans at London Tecum	nsehs		1.000	- 1								_					14		1.20		-	2.0	-		×
										imsel															
NAME	FT		AB			RBI	2B		HR			BB		HBP S				second second		AVG	PO	A		DP	PB
D. Hoffman, cf			2			0	0	0	0	1	0	2	0	0	0	0	0	1	0	.258	6	0	0	0	
E. Grant, 3b			4	0 E	100	0	0	0	0	2	0	0	0	0	0	0	0	1	0	.324	0	2	0	0	
A. Burch, rf			4			0	0	0	0	0	0	0	0	0	0	0	0	0	0	.100	3	0	0	0	1
G. Gibson, c			4			0	0	0	0	0	1	0	0	0	0	0	0	0	0	.222	7	0	0	0	0
W. Keeler, lf			3		_	0	0	0	0	1	0	0	0	1	0	0	0	0	0	.348	1	0	0	0	
F. Tenney, 1b			3	0	0	0	0	0	0	0	0	1	0	0	0	0	0	0	0	.211	8	1	0	0	
W. Alperman, 2b			3	0	0	0	0	0	0	0	0	0	0	0	0	0	0	0	0	.050	2	3	0	0	
M. Doolan, ss			2	0	0	0	0	0	0	0	0	0	0	0	0	0	0	0	0	.038	0	3	0	0	
N. Clarke, ph			1	0	0	0	0	0	0	0	0	0	0	0	0	0	0	0	0	.500	0	0	0	0	
G. Perring, ss			0	0	0	0	0	0	0	0	0	0	0	0	0	0	0	0	0	1.000	0	0	1	0	
N. Rucker, p			2	0	0	0	0	0	0	0	0	0	0	0	0	0	0	0	0	.111					
P. Deininger, ph			1			0	0	0	0	0	0	0	0	0	0	0	0	0	0	.364	0	0	0	0	
A. Mattern, p			0			0	0	0	0	0	0	0	0	0	0	0	0	0	0	1000			3	080	
Totals			29			0	0	0	0	4	1	3	0	1	0	0	0	2	0						
NAME	FT	G	SC IF	н	R	ER	2B	3B	HR	BF	SO	BB	IBB	HB S	SH	SF	WP	вк	IR	ERA					
N. Rucker, L, 1-1			63 8.0			3	1	1	0	32	6	1	0	0	1	1	0	0	0	3.38	0	0	0	0	
A. Mattern			1.0			0	0	0	0	4	1	0	0	0	0	0	0	0	0	4.91	0	0	0	0	1
Totals			9.0			3	1	1	0	36	7	1	0	0	1	1	0	0	0	4.91	27	9	1	0	0
			12.4	8 8	1	1	- 50	10.5	1.20	100	82)	1	1.1		100	1	50		100		100	1.22		12	1

GAME 7:

George Mullin and 3 Span Relievers shut down the London offense today. They got caught stealing twice as they were trying anything they could to get a rally started. Mullin pitched great in a 3-0 win, the Tecumsehs just looking a little tired and worn out at the plate today. Starrucca comes from behind to take the

series 4 games to 3 !

Hats off to London GM who kept his boys running and shined from the field as at least 3-4 outfielders gunned out Span runners at the plate!

Starrucca wins and will now advance to the World Series against the winner of Bradenton/Pittsburgh.



McCORKINDALE DIVISION CHAMPS

VS

KIRWIN DIVISION CHAMPS



Jittsburgh Relelz

The Rebels (93-61) and Buckeyes (97-57) would open the best-of-seven series in Shaffer Stadium. Bradenton had won 5 of 8 games between the teams in the regular season and pitched a bit better (2.57 vs 2.65) than the Rebels, who out-fielded the Buckeyes (3rd @ .970 vs 4th @ .965). Both teams hit .246 this year but Pittsburgh averaged 4.4 runs per game, outscoring their opponents 684 to 516. Bradenton averaged only 4.1 runs per game, and outscored their opposition 633 to 540.

Pittsburgh out-homered Bradenton 25-11 this year and stole 8 more bases than the Buckeyes (224 to 216).

Weds September 29

Art Fromme (21-13, 2.29) and Orval Overall (27-7, 1.12) would carry their teams' hopes to the mound in the opener. The game was scoreless until the 6th inning when Rube Ellis singled to give the Rebels the lead. Bradenton then took the lead in the home half, scoring on a SF by Kid Elberfeld and a 2-run Gabby Street 1B.

A bunt DP killed a 7th inning Pittsburgh threat.

The Buckeyes chased Fromme with a 4-run 7th, taking a commanding 7-1 lead.

Deciding a 6-run lead with 6 outs to go was safe, Bradenton gave Overall the rest of the afternoon off.

Colby Jack Coombs took the mound and faced only 4 hitters - they all singled! Deacon Phillippe relieved and immediately gave up a 2-run single to the hot hitting Ellis, cutting the lead to 7-4. Chief Meyers doubled on the next pitch and it was a 7-6 contest. Baldy Flanagan pinch hit, tying the score with a SF. Vic Willis finally got the 3rd out. In the top of the 9th, Tris Speaker broke the tie with an RBI double. Meyers squeezed home an insurance run. Rebel Oakes dropped a fly ball in LF to make it 10-7. Baldy Flanagan then capped the scoring with an RBI triple.

PIT 11-15-3 WP-Frank Corridon

BR 7- 9-2 LP-Vic Willis

Team 1 2 3 4 5 6 7 8 9 R H E LOB DP Pittsburgh Rebels 0 0 0 0 0 1 0 6 4 11 15 3 7 0 Bradenton Buckeyes 0 0 0 0 3 4 0 0 7 9 2 9 1 Pittsburgh Rebels 0 0 0 7 9 2 9 1 Pittsburgh Rebels 0				ב			
Bradenton Buckeyes 0 0 0 3 4 0 0 7 9 2 9 1 NAME FT AB R H RBI 2B 3B HR TB SO BB IBB BHP SH SF SB CS GD 0							
NAME FT AB R H RBI 2B 3B HR TB SO BB IBB HBP SF SB CS GDP AVG PO A E B. Byrne, 3b 5 2 3 0 0 0 1 0							
NAME FT AB R H RBI 2B 3B HR TB <so< th=""> BB IBB HBP SF SB CS GDP AVG PO A E B. Byrne, 3b 5 2 3 0 0 0 3 1 0</so<>							
B. Byrne, 3b 5 2 3 0 0 0 3 1 0 <t< td=""><td></td><td></td><td></td><td></td><td></td><td></td><td></td></t<>							
D. Murphy, If 3 2 1 0 0 0 1 0 1 0 1 0 0 0 3.33 1 0 1 T. Speaker, cf 4 2 2 2 1 0 0 3 1 1 1 0	DP	OP	P	Ρ	C	1	PF
T. Speaker, cf 4 2 2 2 1 0 0 3 1 1 1 0	0	0	0	0	D		
J. Tinker, ss 5 1 2 0 1 0 0 3 0 <	0	0	0	0	C		
R. Ellis, rf 4 2 4 3 0 0 1 0 <t< td=""><td>0</td><td>0</td><td>0</td><td>0</td><td>C</td><td></td><td></td></t<>	0	0	0	0	C		
C. Meyers, c 4 1 1 3 1 0 0 2 2 0 0 1 0 0 0 2 2 0 0 1 0 0 0 2 2 0 0 1 0 <t< td=""><td>0</td><td>0</td><td>0</td><td>0</td><td>C</td><td></td><td></td></t<>	0	0	0	0	C		
G. Stovall, 1b 4 1 0 0 0 0 0 0 1 0 0 0 0 1 0 0 0 0 1 0 0 0 0 1 0 0 0 0 0 0 1 0	0	0	0	0	C		
C. Charles, 2b 3 0 0 0 0 0 1 0	0	0	0	0	C		(
B. Flanagan, ph-2b 2 0 2 2 0 1 0 4 0	0	0	0	0	C		
A. Fromme, p 3 0 <	0	0	0	0	C		
A. Fromme, p 3 0 <t< td=""><td>0</td><td>0</td><td>0</td><td>0</td><td>C</td><td></td><td></td></t<>	0	0	0	0	C		
Totals 38 11 15 10 3 1 0 20 5 3 1 0 4 0 0 0 1 NAME FT G SC IP H R ER 2B 3B HR BF SO BB IBB HB SH SF WP BK IR ERA A. Fromme 30 6.1 7 7 5 0 0 32 1 5 1 0 0 0 7.11 1 2 0							
NAME FT G SC IP H R ER 2B 3B HR BF SO BB IBB HB SH SF WP BK IR ERA A. Fromme 30 6.1 7 7 5 0 0 32 1 5 1 0 0 0 7.11 1 2 0							
A. Fromme 30 6.1 7 7 5 0 0 0 32 1 5 1 0 0 1 0 0 0 7.11 1 2 0							
E Corridon W 1-0 22 2 0 0 0 0 11 0 0 0 0 0 0 2 00 0 0 0	0	0	0	0	C		
	0	0	0	0	C		
Totals 9.0 9 7 5 0 0 43 1 5 1 0 0 1 0 2 27 11 3	0	0	0	0	C		(

Pittsburgh Rebels at Bradenton Buckeye	s																					-		×
						Brac	lent	on B	ucke	yes	(Ga	me 1)											
NAME	FT	AB	R	н	RBI	2B	3B	HR	тв	so	BB	IBB	HBP	SH	SF	SB	CS	GDP	AVG	PO	А	Е	DP	PB
R. Oakes, If		4	1	0	0	0	0	0	0	0	1	0	0	0	0	0	0	0	.000	1	0	1	0	
C. Seymour, rf		4	1	1	0	0	0	0	1	0	1	0	0	0	0	0	1	0	.250	3	1	0	0	
N. Lajoie, 2b		4	0	0	0	0	0	0	0	1	1	0	0	0	0	1	0	0	.000	3	2	1	0	
H. Davis, 1b		5	2	2	1	0	0	0	2	0	0	0	0	0	0	0	0	0	.400	10	4	0	1	
W. Miller, cf		5	2	2	1	0	0	0	2	0	0	0	0	0	0	1	0	0	.400	1	0	0	0	
W. Wood, 3b		2	0	0	0	0	0	0	0	0	0	0	0	0	0	0	0	0	.000	0	1	0	0	
H. Zimmerman, ph-3b		1	1	0	0	0	0	0	0	0	1	1	0	0	0	0	0	0	.000	0	0	0	0	
J. Coombs, p		0	0	0	0	0	0	0	0	0	0	0	0	0	0	0	0	0	-					
D. Phillippe, p		0	0	0	0	0	0	0	0	0	0	0	0	0	0	0	0	0	-					
V. Willis, p		0	0	0	0	0	0	0	0	0	0	0	0	0	0	0	0	0	-					
R. Thomas, ph		1	0	1	0	0	0	0	1	0	0	0	0	0	0	0	0	0	1.000	0	0	0	0	
K. Elberfeld, ss		4	0	0	1	0	0	0	0	0	0	0	0	0	1	1	0	0	.000	1	4	0	1	
G. Street, c		3	0	2	3	0	0	0	2	0	1	0	0	0	0	0	0	0	.667	7	1	0	1	0
O. Overall, p		3	0	1	0	0	0	0	1	0	0	0	0	0	0	0	0	0	.333					
F. Stem, ph-3b		1	0	0	0	0	0	0	0	0	0	0	0	0	0	0	0	0	.000	0	1	0	0	
Totals		37	7	9	6	0	0	0	9	1	5	1	0	0	1	3	1	0						
NAME	FT	G SC IP	н	R	ER	2B	3B	HR	BF	SO	BB	IBB	HB	SH	SF	WP	BK	IR	ERA					
O. Overall		63 7.0	6	1	1	1	0	0	27	4	1	1	0	1	0	0	0	0	1.29	1	1	0	0	
J. Coombs		.0	4	4	4	0	0	0	4	0	0	0	0	0	0	0	0	0	-	0	0	0	0	
D. Phillippe, SOP BS, 1		.2	3	2	2	1	0	0	5	0	0	0	0	2	0	0	0	3	27.00	0	0	0	0	
V. Willis, L, O- 1		1.1	2	4	2	1	1	0	9	1	2	0	0	1	0	0	0	1	13.50	0	0	0	0	
Totals		9.0	15	11	9	3	1	0	45	5	3	1	0	4	0	0	0	4		27	15	2	1	0

GAME ONE

Thursday September 30

George McQuillan (23-8, 1.80) and Howie Camnitz (24-12, 2.01) took the mound for what might be the final game of the season in Shaffer Stadium.

Pittsburgh again struck first, scoring in the 2nd inning on an infield single by George Stovall. Baldy Flanagan then added insurance with a 2-run double. Tris Speaker robbed Nap LaJoie of extra bases to end the 3rd inning, but crashed into the CF wall (1 day - the travel day).

Bradenton loaded the bases in the bottom of the 4th inning with no one out. McQuillan then struck out Woody Wood and induced a GDP from Gabby Street.

That was that, and Pittsburgh had completed the sweep in Shaffer Stadium

PIT 3-4-1 WP-George McQuillan BR 0-5-3 LP-Howie Camnitz

Team	1	2	3	4	5	e	5	7	8	9		R	H	ł	E		LOE	B D	P					
Pittsburgh Rebels	C	3	0	0	0	()	0	0	0		3	4	ł	1		4	2	1					
Bradenton Buckeyes	C	0	0	0	0	C)	0	0	0		0	5	5	3		8	3	0					
						Pit	tsbu	ırgh	Rebe	els (Gan	ne 2)												
NAME	FT	AB	R	HF	RBI	2B	3B	HR	тв	SO	BB	IBB	HBP	SH	SF	SB	CS G	SDP	AVG	PO	А	Е	DP	PI
B. Byrne, 3b		3	0	0	0	0	0	0	0	0	0	0	0	1	0	0	0	0	.375	0	3	0	0	
D. Murphy, lf-cf		4	0	0	0	0	0	0	0	2	0	0	0	0	0	0	0	0	.143	2	0	0	0	
T. Speaker, cf		2	0	0	0	0	0	0	0	0	0	0	0	0	0	0	0	0	.333	1	0	0	0	
T. McMillan, If		1	0	1	0	0	0	0	1	0	1	0	0	0	0	0	0	0	1.000	1	0	0	0	
J. Tinker, ss		3	0	0	0	0	0	0	0	0	0	0	0	1	0	0	0	0	.250	1	4	0	1	
R. Ellis, rf		4	1	1	0	0	0	0	1	0	0	0	0	0	0	0	0	0	.625	2	0	0	0	
C. Meyers, c		4	1	0	0	0	0	0	0	1	0	0	0	0	0	0	0	0	.125	9	1	0	0	
G. Stovall, 1b		4	1	1	1	0	0	0	1	1	0	0	0	0	0	0	0	0	.125	9	0	0	1	
B. Flanagan, 2b		3	0	1	2	1	0	0	2	0	0	0	0	0	0	0	0	0	.600	1	3	1	1	
G. McQuillan, p		_ 2	0	0	0	0	0	0	0	0	0	0	0	1	0	0	0	0	.000					
Totals		30	3	4	3	1	0	0	5	4	1	0	0	3	0	0	0	0						
NAME	FT	G SC IP	Н	R	ER	2B	3B	HR	BF	SO	BB	IBB	HB	SH	SF	WP	BK	IR	ERA					
G. McQuillan, W, 1-0		82 9.0	5	0	0	1	0	0	35	8	3	0	1	0	0	0	0	0	.00	1	0	0	0	
Totals		9.0	5	0	0	1	0	0	35	8	3	0	1	0	0	0	0	0		27	11	1	1	
INJURIES : T. Speaker	(1 d	ay)																						
Pittsburgh Rebels at Bradenton Buckey	es																				_	-		

																						_	_	_
						Brad	dent	ton E	Bucke	eyes	Ga	ame (2)											
NAME	FT	AB	R	Η	RBI	2B	3B	HR	ТВ	SO	BB	IBB	HBP	SH	SF	SB	CS	GDP	AVG	PO	Α	Е	DP	PB
R. Thomas, rf		4	0	0	0	0	0	0	0	2	0	0	0	0	0	0	0	0	.200	4	0	0	0	
R. Oakes, If		3	0	2	0	1	0	0	3	0	1	0	0	0	0	0	0	0	.286	1	1	0	0	
N. Lajoie, 2b		4	0	0	0	0	0	0	0	1	0	0	0	0	0	0	0	0	.000	2	5	1	0	
H. Davis, 1b		3	0	1	0	0	0	0	1	0	1	0	0	0	0	0	0	0	.375	12	1	0	0	
W. Miller, cf		4	0	1	0	0	0	0	1	0	0	0	0	0	0	0	1	0	.333	3	0	0	0	
K. Elberfeld, ss		3	0	1	0	0	0	0	1	2	0	0	1	0	0	0	0	0	.143	0	2	1	0	
W. Wood, 3b		3	0	0	0	0	0	0	0	1	1	0	0	0	0	0	0	0	.000	0	3	0	0	
G. Street, c		4	0	0	0	0	0	0	0	1	0	0	0	0	0	0	0	1	.286	5	1	0	0	1
H. Camnitz, p		2	0	0	0	0	0	0	0	0	0	0	0	0	0	0	0	0	.000					
H. Zimmerman, ph		1	0	0	0	0	0	0	0	1	0	0	0	0	0	0	0	0	.000	0	0	0	0	
J. Coombs, p		0	0	0	0	0	0	0	0	0	0	0	0	0	0	0	0	0	-					
Totals		31	0	5	0	1	0	0	6	8	3	0	1	0	0	0	1	1						
NAME	FT	G SC IP	Н	R	ER	2B	3B	HR	BF	SO	BB	IBB	HB	SH	SF	WP	BK	IR	ERA					
H. Camnitz, L, 0-1		65 7.0	4	3	0	1	0	0	27	2	0	0	0	3	0	0	0	0	.00	0	2	1	0	
J. Coombs		2.0	0	0	0	0	0	0	7	2	1	0	0	0	0	0	0	0	18.00	0	0	0	0	
Totals		9.0	4	3	0	1	0	0	34	4	1	0	0	3	0	0	0	0		27	15	3	0	1

Bradenton Buckeyes at Pittsburgh Re	bels							(3).															-		×	
Team		12	3		4	5	6	1	7	8	9		R	Н		E		LOB	D	P						i
Bradenton Buckeyes		0 0	0		0	2	0		0	0	2		4	11		1		10	(0						
Pittsburgh Rebels		2 0	1		0	0	3		0	0			6	10		1		9		3						
							Brad	lent	on E	Bucke	yes	(Ga	me 3)												
NAME	FT		AB	R	ΗF	RBI	2B	3B	HR	TB :	50	BB	IBB H	HBP S	5H 3	SF S	SB (CS G	DP	AVG	PO	А	Е	DP	PB	
K. Elberfeld, ss			4	0	1	0	0	0	0	1	0	1	0	0	0	0	0	0	0	.182	1	0	0	0		ł
N. Lajoie, 2b			5	1	2	0	1	0	0	3	0	0	0	0	0	0	0	0	2	.154	1	2	0	0		l
H. Davis, 1b			4	1	1	0	0	0	0	1	0	1	0	0	0	0	0	0	0	.333	7	1	0	0		l
C. Seymour, rf			4	0	2	3	1	0	0	3	0	1	0	0	0	0	0	0	0	.375	0	0	1	0		l
H. Zimmerman, 3b			5	0	0	0	0	0	0	0	0	0	0	0	0	0	0	0	1	.000	0	1	0	0		l
R. Oakes, cf			2	0	0	0	0	0	0	0	0	2	0	0	0	0	0	0	0	.222	4	0	0	0		l
W. Wood, If			3	0	1	0	0	0	0	1	0	1	0	0	0	0	0	0	0	.125	3	0	0	0		
G. Street, c			3	0	0	0	0	0	0	0	0	0	0	0	0	0	0	0	0	.200	6	0	0	0	0	
R. Thomas, ph			1	0	0	0	0	0	0	0	0	0	0	0	0	0	0	0	0	.167	0	0	0	0		
J. Archer, c			0	0	0	0	0	0	0	0	0	0	0	0	0	0	0	0	0	Ξ.	1	0	0	0	0	
O. Overall, p			3	1	3	1	0	0	1	6	0	0	0	0	0	0	0	0	0	.667						
D. Phillippe, p			0	0	0	0	0	0	0	0	0	0	0	0	0	0	0	0	0	-	10	-				
E. Gardner, ph			1	1	1	0	0	0	0	1	0	0	0	0	0	0	0	0		.000	0	0	0	0		
Totals			35	4	11	4	2	0	1	16	0	6	0	0	0	0	0	0	3							
NAME	FT	G SC		Н				3B			SO		IBB	HB S		SF V		3K	IR	ERA	1211		0.12.5	120		
O. Overall, L, 0-1		28		10	6	5	2	2	0	31	5	3	0	2	0	1	1	0	0	4.38	0	4	0	0		
D. Phillippe			2.2	0	0	0	0	0	0	8	1	0	0	0	0	1	0	0	3	5.40	1	0	0	0	_	
Totals			8.0	10	6	5	2	2	0	39	6	3	0	2	0	2	1	0	3		24	8	1	0	0	
EJECTIONS : O. Overa																										_
Bradenton Buckeyes at Pittsburgh Re	ebels											10-											-	0		×
													me 3			0.5										
NAME	FT		AB	R		RBI	-		HR		SO		Contraction of the local division of the loc	HBP	successive sectors in the	-	-	-	GDF						P PI	3
B. Byrne, 3b			5	1	2	0	0	0	0	2	1		0	0	0	0	-	0	0			0			0	
D. Murphy, If			2	1	1	0	0	1	0	3	0		0	1	0	0		0	0	A		0			0	
T. McMillan, pr-lf			1	1	0	0	0	0	0	0	0		0	0	0	0		0	0			0		-	0	
T. Speaker, cf			5	2	3	2	1	0	0	4			0	0	0	0		0	0			1			0	
J. Tinker, ss			2	0	1	1	0	0	0	1	0		0	1	0	1		0	0			8			3 0	
R. Ellis, rf			3	0	0	1	0	0	0	0	1		0	0	0	1		0				0			3	
G. Stovall, 1b			2	0	0	0	0	0	0	4			0	0	0	0		0	C			1			0	
B. Flanagan, 2b F. Corridon, p			1	0	0	0	0	0	0	0			0	0	0	0		0	0					1	U	
I. Thomas, c			4	0	0	0	0	0	0	0			0	0	0	0		0	c			0		0	0 0	0
R. Waddell, p			2	0	0	0	0	0	0	0			0	0	0	0		0	c			·		0	0	2
C. Charles, 2b			2	1	1	0	1	0	0	2	0		0	0	0	0		0	Ċ				8 12	0	1	
Totals			32	6	10	4	2	2	0	16	6		0	2	0	2	1	0	C		0			0	1	
NAME	FT	G SC	IP	н	P	ER	28	38	HR	BE	SO	BB	IBB	нв	SH	SE	WP	вк	IF	R ERA						
R. Waddell, W, 1-0			5 5.1	7	2	1	20	0	1	25	0		0	0	0	0		0	1		-		11	0	0	
F. Corridon, SOP S, 1		TC	3.2	4	2	2	0	0	0	16	0		0	0	0	0		0	1					0	1	
Totals			9.0		4	3	2	0	1	41	0		0	0	0	0		0	1	-	27	15			_	0
		dave																								

INJURIES : D. Murphy (0 days)

Saturday October 2

Orval Overall returned to face Rube Waddell (18-11, 2.8) as the series shifted to Pittsburgh.

Pittsburgh again struck first, scoring on a Joe Tinker SF and an E-9 on a Rube Ellis flyball to take a 2-0 lead in the bottom of the 1st.

Bradenton loaded the bases in the top of the 3rd, but could not score

A wild pitch in the bottom of the 3rd made it 3-0. The last 16 runs in the series have now been scored by Pittsburgh.

Overall put an end to that himself when he led off the Bradenton 5th inning with a home run, 3-1. Cy Williams added an RBI single to make it 3-2.

Frank Corridon relieved in the 6th inning, and Overall singled into CF, but lead-footed Woody Wood was thrown out at the plate by the rejuvenated Tris Speaker.

In the bottom of the 6th, Overall beaned Danny Murphy, × forcing him from the game (0 days). Speaker then doubled home 2 runs to pad the lead, 5-2. When Overall beaned Joe Tinker with the next pitch, he was EJECTED! Deacon Phillipe relieved, surrendering a SF to Rube Ellis, 6-2.

Bradenton rallied in the 9th, scoring 2 runs on a Cy Williams single, and had the tying run at the plate when Heinie Zimmerman bounced into a game ending DP.

BR 4-11-1 LP-Orval Overall PIT 6-10-1 WP-Rube Waddell SV-Frank Corridon

Bradenton Buckeyes at Pittsburgh R	ebels																					9. 7	-		×
Team		1 2	3		4	5	e	5	7	8	9		R	H	ł	E		LO	B D	Р					
Bradenton Buckeyes		0 0	0	(3	0	()	0	1	0		4	10)	1		1	8	1					
Pittsburgh Rebels		0 0	0		0	0	(0	1	0	0		1	8	3	1		8	8	1					
							Bra	der	nton	Buck	eye	s (G	ame	4)											
NAME	FT	A	٨B	R	н	RBI	2B	3B	HR	ΤВ	SO	BB	IBB	HBP	SH	SF	SB	CS	GDP	AVG	PO	А	Е	DP	PB
R. Thomas, cf			3	0	0	0	0	0	0	0	0	1	0	0	1	0	0	0	1	.111	5	0	0	0	
R. Oakes, If			4	1	2	0	1	0	0	3	1	1	0	0	0	0	0	0	0	.308	1	0	0	0	
C. Seymour, rf			5	1	1	0	0	0	0	1	0	0	0	0	0	0	0	0	0	.308	2	0	0	0	- 1
N. Lajoie, 2b			4	1	2	1	1	0	0	3	0	0	0	0	0	0	0	0	0	.235	2	1	0	1	
H. Davis, 1b			4	1	2	1	0	0	0	2	0	0	0	0	0	0	0	0	0	.375	9	2	0	1	
W. Wood, 3b			4	0	1	1	1	0	0	2	0	0	0	0	0	0	0	0	0	.167	0	0	0	0	
K. Elberfeld, ss			4	0	1	1	0	0	0	1	0	0	0	0	0	0	0	0	0	.200	1	6	1	1	
G. Street, c			4	0	1	0	1	0	0	2	0	0	0	0	0	0	0	0	0	.214	5	0	0	0	1
H. Camnitz, p			2	0	0	0	0	0	0	0	1	2	0	0	0	0	0	0	0	.000					
Totals		3	34	4	10	4	4	0	0	14	2	4	0	0	1	0	0	0	1						
NAME	FT	G SC	IP	н	R	ER	2B	3B	HR	BF	SO	BB	IBB	НВ	SH	SF	WP	BK	IR	ERA					
H. Camnitz, W, 1-1		72 9	.0	8	1	0	1	1	0	36	4	1	0	0	1	0	0	0	0	.00	2	3	0	0	
Totals		9	.0	8	1	0	1	1	0	36	4	1	0	0	1	0	0	0	0		27	12	1	1	1
Bradenton Buckeyes at Pittsburgh R	obols	-						17															_		×
biademon buckeyes at Pittsburgh N	ebels																							0	
				1122									me 4												
NAME	FT	/	AB_	R		RBI		<u>3B</u>			SO						SB		GDP	AVG	PO	<u>A</u>		DP	PB
B. Byrne, 3b			4	0	0	0	0	0	0	0	1	0	0	0	0	0	0	0	1	.294	0	2	0	0	
D. Murphy, If			4	0	1	0	0	0	0	1	1	0	0	0	0	0	0	0	0	.231	4	0	0	0	
T. Speaker, cf			4	0	2	0	0	1	0	4	0		0	0	0	0	0	0	0	.467	4	1	0	0	
J. Tinker, ss			4	0	0	0	0	0	0	0	1	0	0	0	0	0	0	0	0	.214	2	3	0	1	
R. Ellis, rf			3	0	2	0	0	0	0	2	0	1	0	0	0	0	0	0	0	.500	1	0	1	0	1
C. Meyers, c			4	0	0	0	0	0	0	0	0	0	0	0	0	0	0	0	0	.083	3	0	0	0	0
G. Stovall, 1b			4	0	0	0	0	0	0	0	1	0	0	0	0	0	0	0	0	.200	12	1	0	1	
C. Charles, 2b			4	1	3	0	1	0	0	4	0		0	0	0	0	0	0	0	.444	1	0	0	0	
A. Fromme, p			1	0	0	0	0	0	0	0	0		0	0	1	0	0	0	0	.000					
B. Flanagan, ph			1	0	0	0	0	0	0	0	0		0	0	0	0	0	0	0	.375	0	0	0	0	
J. Wood, p			0	0	0	0	0	0	0	0	0	1.	0	0	0	0	0	0	0	-					
R. Works, p			0	0	0	0	0	0	0	0	0		0	0	0	0	0	0	0	120					
C. Blankenship, ph		_	1	0	0	0	0	0	0	0	0		0	0	0	0	0	0	0	.000	0	0	0	0	
Totals			34	1	8	0	1	1	0	11	4	1	0	0	1	0	0	0	1						
NAME	_ FT	G SC		Н		ER					SO				SH		WP	BK	IR	ERA					
A. Fromme, L, 0-1		507	.0	7	3	3	4	0	0	28	1	2	0	0	1	0	0	0	0	5.40	0	3	0	1	
J. Wood		1	.0	2	1	0	0	0	0	5	0	0	0	0	0	0	0	0	0	.00	0	2	0	0	
R. Works			.0	1	0	0	0	0		6	1	2	0	0	0	0	0	0	0	.00	0	0	0	0	
Totals		9	.0	10	4	3	4	0	0	39	2	4	0	0	1	0	0	0	0		27	12	1	1	0

Sunday October 3

It was do-or-die for the Buckeyes, who turned again to Howie Camnitz to opposed Art Fromme. The game was scoreless until the 4th inning, when Bradenton plated 3 runs (LaJoie 1B, Woody Wood 2B and Kid Elberfeld GO). Baldy Flanagan pinch hit in the 7th for Pittsburgh and the play was ruled an E-6, scoring a run. Joe Wood gave up an RBI single to Harry Davis in the top of the 8th to close the scoring, as Bradenton kept the series alive. BR 4-10-1 WP-Howie Camnitz PIT 1- 8-1 LP-Art Fromme

Bradenton Buckeyes at Pittsburgh Rebel	s																						2	-		×
Team		1	2	3		4	5	6	5	7	8	9		R	Н		E		LOB	D	P					
Bradenton Buckeyes		0	0	0	0	1	3	1		0	1	10		16	16		C		6		0					
Pittsburgh Rebels		0	0	0	C.	0	0	C)	0	2	0		2	6		4	ł.	12		3					
							E	Brad	ente	on B	ucke	ves	(Ga	me 5)											
NAME	FT		A	٨B	R	н		2В	3B			SO		2010/06/201	HBP	SH	SF	SB	CS G	DP	AVG	PO	А	Е	DP	PB
R. Thomas, rf				5	2	2	2	0	0	0	2	0	0	0	0	1	0	0	0	0	.214	1	0	0	0	
R. Oakes, If				6	2	3	4	0	1	0	5	0	0	0	0	0	0	1	0	0	.368	2	0	0	0	
N. Lajoie, 2b				2	0	0	0	0	0	0	0	0	1	1	0	0	0	0	0	0	.211	1	3	0	0	
F. Stem, ph-1b				2	1	0	0	0	0	0	0	0	1	0	0	0	0	0	0	0	.000	2	1	0	0	
H. Davis, 1b				3	1	2	1	0	0	0	2	0	1	0	0	0	0	0	1	0	.421	6	2	0	0	
E. Gardner, 2b				0	0	0	0	0	0	0	0	0	0	0	0	0	0	0	0	0 :	1.000	0	0	0	0	
D. Gainer, ph	Ι			2	1	1	2	0	0	0	1	0	0	0	0	0	0	0	0	0	.500	0	0	0	0	
W. Donovan, p				0	0	0	0	0	0	0	0	0	0	0	0	0	0	0	0	0	-					
C. Seymour, cf				2	0	0	0	0	0	0	0	1	0	0	0	0	0	0	0	0	.267	4	0	0	0	
W. Miller, ph-cf				3	2	3	0	1	0	0	4	0	0	0	0	0	0	0	0	0	.500	1	0	0	0	
K. Elberfeld, ss				3	1	0	2	0	0	0	0	0	0	0	1	0	1	0	0	0	.167	3	4	0	0	
W. Wood, 3b				3	1	1	2	0	0	0	1	0	2	0	0	0	0	0	0	0	.200	0	3	0	0	
G. Street, c				4	1	2	0	0	0	0	2	0	0	0	0	0	0	0	0	1	.278	4	0	0	0	1
J. Archer, pr-c				1	1	0	0	0	0	0	0	0	0	0	0	0	0	0	0	1	.000	0	0	0	0	0
V. Willis, p				5	3	2	2	1	0	0	3	0	0	0	0	0	0	0	0	0	.400					
H. Zimmerman, 2b				0	0	0	0	0	0	0	0	0	0	0	0	0	0	0	0	0	.000	1	0	0	0	
Totals			4			16		2	1	0	20	1	5	1	1	1	1	1	1	2	19476	-			100	
NAME	FT	GS	C.	IP				2B	3B	цр	DE	so	BB	TDD	НВ	сu	CE	WP	вк	IR	EDA					
			52 8		H 6	2		1	0		36	4	5	IBB 1		<u>5</u> 0	0	0		0	ERA 2.89	2	0	0	0	
V. Willis, W, 1-1		C			0		1		0	0	5	0		0	1	0	0		0	0	.00	2	0	0	0	
W. Donovan Totals				.0	6	0	0	0	0	0	41	4	1	1	2	0	0	0	0	0	.00	27	13	0	0	-
Bradenton Buckeyes at Pittsburgh Rebel			9	.0	0	2	1	1	0	0	41	4	0	1	2	U	0	U	0	0		21	15	_ 0		1 ×
Porademon backeyes at Pritsburgh Reber	, 						_		_	_		_	_	_											0	
											Repe															
NAME	-							2B	3B	HR														-		1000
	FT	-	4	AB	R		-			0			BB	IBB			SF	etracionageniamo in	CS G		AVG	PO	A		DP	PB
B. Byrne, 3b	FT		#	4	0	1	0	0	0	0	1	1	1	0	0	0	0	1	0	0	.286	3	2	1	1	PB
B. Byrne, 3b D. Murphy, lf	FT			43	0	1 0	0	0	0	0	1 0	1 0	1 1	0 0	0 0	0	0	1 0	0 0	0 0	.286 .188					PB
B. Byrne, 3b D. Murphy, lf D. Newton, p	FT			4 3 0	0 0 0	1 0 0	0 0 0	0000	0 0 0	0 0	1 0 0	1 0 0	1 1 0	0 0 0	0 0 0	0 0 0	0 0 0	1 0 0	0 0 0	0 0 0	.286 .188	3 2	2 0	1 0	1 0	PB
B. Byrne, 3b D. Murphy, lf D. Newton, p J. Tannehill, ph	_FT			4300	0 0 0 0	1 0 0 0	0 0 0	000000	0 0 0 0	0 0 0	1 0 0 0	1 0 0 0	1 1 0 0	0 0 0	0 0 0 1	0 0 0	0 0 0 0	1 0 0 0	0 0 0	0 0 0 0	.286 .188 -	3 2 0	2 0 0	1 0 0	1 0 0	PB
B. Byrne, 3b D. Murphy, lf D. Newton, p J. Tannehill, ph T. Speaker, cf	_FT			4 3 0 2	0 0 0 0	1 0 0 0	0 0 0 0	000000000000000000000000000000000000000	0 0 0 0	0 0 0 0	1 0 0 0 0	1 0 0 0	1 1 0 0	0 0 0 0 1	0 0 0 1 0	0 0 0 0	0 0 0 0	1 0 0 0	0 0 0 0	0 0 0 0	.286 .188 - - .412	3 2 0 1	2 0 0 0	1 0 0 0	1 0 0 0	
B. Byrne, 3b D. Murphy, lf D. Newton, p J. Tannehill, ph T. Speaker, cf B. Madden, c	FT			4 3 0 2 2	0 0 0 0 0	1 0 0 0 0 0	0 0 0 0 0	0 0 0 0 0	0 0 0 0 0	000000000000000000000000000000000000000	1 0 0 0 0 0	1 0 0 0 0 1	1 1 0 0 1 0	0 0 0 1 0	0 0 1 0 0	0 0 0 0 0	0 0 0 0 0	1 0 0 0 0 0	0 0 0 0 0	0 0 0 0 0	.286 .188 - .412 .000	3 2 0 1 0	2 0 0 0 0	1 0 0 0 0	1 0 0 0 0	РВ 0
B. Byrne, 3b D. Murphy, If D. Newton, p J. Tannehill, ph T. Speaker, cf B. Madden, c J. Tinker, ss	FT			4 3 0 2 2 3	0 0 0 0 0 0 0	1 0 0 0 0 0 0	0 0 0 0 0 0	0 0 0 0 0 0	0 0 0 0 0 0		1 0 0 0 0 0 0	1 0 0 0 1 0	1 1 0 1 0 0	0 0 0 1 0	0 0 1 0 0 0	0 0 0 0 0 0	0 0 0 0 0 0	1 0 0 0 0 0 0	0 0 0 0 0 0	0 0 0 0 0 0 0	.286 .188 - .412 .000 .176	3 2 0 1 0 2	2 0 0 0 0 5	1 0 0 0 0 0	1 0 0 0 0 1	
B. Byrne, 3b D. Murphy, If D. Newton, p J. Tannehill, ph T. Speaker, cf B. Madden, c J. Tinker, ss T. McMillan, ss	FT			4 3 0 2 2 3 1	0 0 0 0 0 0 0 1	1 0 0 0 0 0 0 1	0 0 0 0 0 0 0	0 0 0 0 0 0 1		0 0 0 0 0 0	1 0 0 0 0 0 0 2	1 0 0 0 1 0 0	1 1 0 1 0 1 0 1	0 0 0 1 0 0 0 0	0 0 1 0 0 0 0	0 0 0 0 0 0 0	0 0 0 0 0 0 0 0	1 0 0 0 0 0 0 0	0 0 0 0 0 0 0	0 0 0 0 0 0 0 0	.286 .188 - .412 .000 .176 .667	3 2 0 1 0 2 1	2 0 0 0 0 5 1	1 0 0 0 0 0 0 2	1 0 0 0 0 1 1	
B. Byrne, 3b D. Murphy, If D. Newton, p J. Tannehill, ph T. Speaker, cf B. Madden, c J. Tinker, ss T. McMillan, ss R. Ellis, rf	FT			4 3 0 2 2 3 1 4	0 0 0 0 0 0 0 1 1	1 0 0 0 0 0 0 1 0	0 0 0 0 0 0 0 0 0	0 0 0 0 0 0 0 1 0		0 0 0 0 0 0 0	1 0 0 0 0 0 0 0 2 0	1 0 0 0 1 0 0 0	1 1 0 1 0 1 1 1	0 0 0 1 0 0 0 0	0 0 1 0 0 0 0 0		0 0 0 0 0 0 0 0 0	1 0 0 0 0 0 0 0 0	0 0 0 0 0 0 0 0 0	0 0 0 0 0 0 0 0 0	.286 .188 - .412 .000 .176 .667 .389	3 2 0 1 0 2 1 2	2 0 0 0 5 1 0	1 0 0 0 0 0 2 0	1 0 0 0 0 1 1 0	0
B. Byrne, 3b D. Murphy, If D. Newton, p J. Tannehill, ph T. Speaker, cf B. Madden, c J. Tinker, ss T. McMillan, ss R. Ellis, rf C. Meyers, c	FT			4 3 0 2 2 3 1 4 2	0 0 0 0 0 0 0 1 1 0	1 0 0 0 0 0 1 0 0	0 0 0 0 0 0 0 0 0	0 0 0 0 0 0 1 0			1 0 0 0 0 0 0 2 0 0	1 0 0 0 1 0 0 0 0 0	1 1 0 1 0 1 1 0	0 0 0 1 0 0 0 0 0 0	0 0 1 0 0 0 0 0 0 1		0 0 0 0 0 0 0 0 0 0	1 0 0 0 0 0 0 0 0 0	0 0 0 0 0 0 0 0 0 0		.286 .188 - .412 .000 .176 .667 .389 .071	3 2 0 1 0 2 1 2 1	2 0 0 0 5 1 0 1	1 0 0 0 0 0 2 0 0	1 0 0 0 1 1 0 0	0
B. Byrne, 3b D. Murphy, If D. Newton, p J. Tannehill, ph T. Speaker, cf B. Madden, c J. Tinker, ss T. McMillan, ss R. Ellis, rf C. Meyers, c C. Blankenship, pr-c-cf	FT			4 3 0 2 2 3 1 4 2 1	0 0 0 0 0 0 0 1 1 0 0	1 0 0 0 0 0 1 0 0 1	0 0 0 0 0 0 0 0 0 0 0	0 0 0 0 0 0 1 0 0			1 0 0 0 0 0 0 2 0 0 1	1 0 0 1 0 0 0 0 0 0	1 1 0 1 0 1 1 0 0	0 0 0 1 0 0 0 0 0 0 0	0 0 1 0 0 0 0 0 0 0 1 0			1 0 0 0 0 0 0 0 0 0 0 0	0 0 0 0 0 0 0 0 0 0 0 0		.286 .188 .412 .000 .176 .667 .389 .071 .500	3 2 0 1 0 2 1 2 1 1	2 0 0 0 5 1 0 1 0	1 0 0 0 0 0 2 0 0 0 0	1 0 0 0 1 1 0 0 0	0
B. Byrne, 3b D. Murphy, If D. Newton, p J. Tannehill, ph T. Speaker, cf B. Madden, c J. Tinker, ss T. McMillan, ss R. Ellis, rf C. Meyers, c C. Blankenship, pr-c-cf G. Stovall, 1b	FT			4 3 0 2 2 3 1 4 2 1 4	0 0 0 0 0 0 0 1 1 0 0 0	1 0 0 0 0 0 1 0 0 1 1	0 0 0 0 0 0 0 0 0 0 0 1	0 0 0 0 0 0 0 0 0 0 0 0			1 0 0 0 0 0 0 0 0 0 0 1 1	1 0 0 0 1 0 0 0 0 0 0 0 0	1 0 0 1 0 0 1 1 0 0 0	0 0 0 1 0 0 0 0 0 0 0 0	0 0 1 0 0 0 0 0 0 0 1 0 0			1 0 0 0 0 0 0 0 0 0 0 0 0 0	0 0 0 0 0 0 0 0 0 0 0 0 0		.286 .188 .412 .000 .176 .667 .389 .071 .500 .211	3 2 0 1 0 2 1 2 1 1 1 2	2 0 0 0 5 1 0 1 0 0	1 0 0 0 0 0 0 0 0 0 0 0	1 0 0 0 1 1 0 0 0 2	0
B. Byrne, 3b D. Murphy, If D. Newton, p J. Tannehill, ph T. Speaker, cf B. Madden, c J. Tinker, ss T. McMillan, ss R. Ellis, rf C. Meyers, c C. Blankenship, pr-c-cf G. Stovall, 1b B. Flanagan, 2b-lf	FT		4	4 3 0 2 2 3 1 4 2 1 4 3	0 0 0 0 0 0 0 1 1 0 0 0 0 0	1 0 0 0 0 0 1 0 0 1 1 2	0 0 0 0 0 0 0 0 0 0 0 0 1 0	0 0 0 0 0 0 0 0 0 0 0 0 0 0 0	0 0 0 0 0 0 0 0 0 0 0 0 0 0 0 0		1 0 0 0 0 0 0 2 0 0 1 1 2	1 0 0 0 1 0 0 0 0 0 0 0 1	1 1 0 1 0 1 1 0 0 1 1 0 0 1	0 0 0 1 0 0 0 0 0 0 0 0 0 0	0 0 1 0 0 0 0 0 0 0 1 0 0 0	0 0 0 0 0 0 0 0 0 0 0 0 0 0 0 0	0 0 0 0 0 0 0 0 0 0 0 0 0 0 0	1 0 0 0 0 0 0 0 0 0 0 0 0 0 0	0 0 0 0 0 0 0 0 0 0 0 0 0 0 0		.286 .188 .412 .000 .176 .667 .389 .071 .500 .211 .455	3 2 0 1 0 2 1 2 1 1	2 0 0 0 5 1 0 1 0	1 0 0 0 0 0 2 0 0 0 0	1 0 0 0 1 1 0 0 0	0
B. Byrne, 3b D. Murphy, If D. Newton, p J. Tannehill, ph T. Speaker, cf B. Madden, c J. Tinker, ss T. McMillan, ss R. Ellis, rf C. Meyers, c C. Blankenship, pr-c-cf G. Stovall, 1b B. Flanagan, 2b-If G. McQuillan, p	FT			4 3 0 2 2 3 1 4 2 1 4 3 2	0 0 0 0 0 0 0 1 1 0 0 0 0 0 0 0	1 0 0 0 0 0 0 0 1 0 0 1 1 2 0	0 0 0 0 0 0 0 0 0 0 0 0 0 0 0 1 0 0	0 0 0 0 0 0 0 0 0 0 0 0 0 0 0 0	0 0 0 0 0 0 0 0 0 0 0 0 0 0 0 0 0		1 0 0 0 0 0 0 0 2 0 0 1 1 2 0	1 0 0 0 1 0 0 0 0 0 0 0 0 0 0 0 1 0 0	1 1 0 0 1 0 0 1 1 0 0 0 1 0 0 0 1	0 0 0 1 0 0 0 0 0 0 0 0 0 0 0	0 0 1 0 0 0 0 0 0 0 0 0 0 0 0 0	0 0 0 0 0 0 0 0 0 0 0 0 0 0 0 0 0 0	0 0 0 0 0 0 0 0 0 0 0 0 0 0 0 0 0	1 0 0 0 0 0 0 0 0 0 0 0 0 0 0 0 0 0 0	0 0 0 0 0 0 0 0 0 0 0 0 0 0 0 0	0 0 0 0 0 0 0 0 0 0 0 0 0 0 0 0 0 0	.286 .188 .412 .000 .176 .667 .389 .071 .500 .211 .455 .000	3 2 0 1 0 2 1 2 1 1 1 2	2 0 0 0 5 1 0 1 0 0	1 0 0 0 0 0 0 0 0 0 0 0	1 0 0 0 1 1 0 0 0 2	0
B. Byrne, 3b D. Murphy, If D. Newton, p J. Tannehill, ph T. Speaker, cf B. Madden, c J. Tinker, ss T. McMillan, ss R. Ellis, rf C. Meyers, c C. Blankenship, pr-c-cf G. Stovall, 1b B. Flanagan, 2b-lf	FT			4 3 0 2 2 3 1 4 2 1 4 3 2 0	0 0 0 0 0 0 0 0 0 0 0 0 0 0 0 0	1 0 0 0 0 0 0 0 0 0 1 1 1 2 0 0	0 0 0 0 0 0 0 0 0 0 0 0 0 0 0 0 0 0 0	0 0 0 0 0 0 0 0 0 0 0 0 0 0 0 0	0 0 0 0 0 0 0 0 0 0 0 0 0 0 0 0 0 0 0		1 0 0 0 0 0 0 0 0 0 0 1 1 2 0 0 0	1 0 0 0 0 1 0 0 0 0 0 0 0 0 0 0 0 0 0 0	1 1 0 0 1 0 0 1 1 0 0 0 1 0 0 0	0 0 1 0 0 0 0 0 0 0 0 0 0 0 0 0	0 0 1 0 0 0 0 0 0 0 0 0 0 0 0 0 0	0 0 0 0 0 0 0 0 0 0 0 0 0 0 0 0 0 0 0	0 0 0 0 0 0 0 0 0 0 0 0 0 0 0 0 0 0 0	1 0 0 0 0 0 0 0 0 0 0 0 0 0 0 0 0 0 0 0	0 0 0 0 0 0 0 0 0 0 0 0 0 0 0 0 0	0 0 0 0 0 0 0 0 0 0 0 0 0 0 0 0 0 0 0	.286 .188 .412 .000 .176 .667 .389 .071 .500 .211 .455	3 2 0 1 0 2 1 2 1 1 1 2	2 0 0 0 5 1 0 1 0 0	1 0 0 0 0 0 0 0 0 0 0 0	1 0 0 0 1 1 0 0 0 2	0
B. Byrne, 3b D. Murphy, If D. Newton, p J. Tannehill, ph T. Speaker, cf B. Madden, c J. Tinker, ss T. McMillan, ss R. Ellis, rf C. Meyers, c C. Blankenship, pr-c-cf G. Stovall, 1b B. Flanagan, 2b-lf G. McQuillan, p F. Corridon, p L. Hughes, p	FT			4 3 0 2 2 3 1 4 2 1 4 3 2 0 0	0 0 0 0 0 0 0 0 0 0 0 0 0 0 0 0 0	1 0 0 0 0 0 0 0 0 1 1 1 2 0 0 0	0 0 0 0 0 0 0 0 0 0 0 0 0 0 0 0 0 0 0	0 0 0 0 0 0 0 0 0 0 0 0 0 0 0 0 0 0	0 0 0 0 0 0 0 0 0 0 0 0 0 0 0 0 0 0 0		1 0 0 0 0 0 0 0 0 0 0 0 1 1 2 0 0 0 0	1 0 0 0 0 1 0 0 0 0 0 0 0 0 0 0 0 0 0 0	1 1 0 0 1 1 0 0 0 1 1 0 0 0 1 0 0 0	0 0 0 1 0 0 0 0 0 0 0 0 0 0 0 0 0 0 0 0	0 0 1 0 0 0 0 0 0 0 0 0 0 0 0 0 0 0 0 0	0 0 0 0 0 0 0 0 0 0 0 0 0 0 0 0 0 0 0	0 0 0 0 0 0 0 0 0 0 0 0 0 0 0 0 0 0 0	1 0 0 0 0 0 0 0 0 0 0 0 0 0 0 0 0 0 0 0	0 0 0 0 0 0 0 0 0 0 0 0 0 0 0 0 0 0 0	0 0 0 0 0 0 0 0 0 0 0 0 0 0 0 0 0 0 0	.286 .188 .412 .000 .176 .667 .389 .071 .500 .211 .455 .000 .000	3 2 0 1 0 2 1 2 1 1 2 2 1 2 2	2 0 0 5 1 0 1 0 4	1 0 0 0 0 0 0 0 0 0 0 1	1 0 0 0 1 1 0 0 0 2 2	0
B. Byrne, 3b D. Murphy, If D. Newton, p J. Tannehill, ph T. Speaker, cf B. Madden, c J. Tinker, ss T. McMillan, ss R. Ellis, rf C. Meyers, c C. Blankenship, pr-c-cf G. Stovall, 1b B. Flanagan, 2b-If G. McQuillan, p F. Corridon, p L. Hughes, p H. Ferris, ph-2b	FT			4 3 0 2 2 3 1 4 2 1 4 3 2 0 0 2	0 0 0 0 0 0 0 0 0 0 0 0 0 0 0 0 0 0 0	1 0 0 0 0 0 0 0 1 1 1 2 0 0 0 0 0 0	0 0 0 0 0 0 0 0 0 0 0 0 0 0 0 0 0 0 0	0 0 0 0 0 0 0 0 0 0 0 0 0 0 0 0 0 0	0 0 0 0 0 0 0 0 0 0 0 0 0 0 0 0 0 0 0		1 0 0 0 0 0 0 0 0 1 1 2 0 0 0 0 0 0 0 0	1 0 0 0 0 0 0 0 0 0 0 0 0 0 0 0 0 1 0 0 0 0 1 1 0	1 1 0 0 1 0 0 1 0 0 0 0 0 0 0 0 0 0 0 0 0	0 0 1 0 0 0 0 0 0 0 0 0 0 0 0 0 0 0 0 0	0 0 1 0 0 0 0 0 0 0 0 0 0 0 0 0 0 0 0 0	0 0 0 0 0 0 0 0 0 0 0 0 0 0 0 0 0 0 0	0 0 0 0 0 0 0 0 0 0 0 0 0 0 0 0 0 0 0	1 0 0 0 0 0 0 0 0 0 0 0 0 0 0 0 0 0 0 0	0 0 0 0 0 0 0 0 0 0 0 0 0 0 0 0 0 0 0		.286 .188 .412 .000 .176 .667 .389 .071 .500 .211 .455 .000	3 2 0 1 0 2 1 2 1 1 1 2	2 0 0 0 5 1 0 1 0 0	1 0 0 0 0 0 0 0 0 0 0 0	1 0 0 0 1 1 0 0 0 2	0
B. Byrne, 3b D. Murphy, If D. Newton, p J. Tannehill, ph T. Speaker, cf B. Madden, c J. Tinker, ss T. McMillan, ss R. Ellis, rf C. Meyers, c C. Blankenship, pr-c-cf G. Stovall, 1b B. Flanagan, 2b-If G. McQuillan, p F. Corridon, p L. Hughes, p H. Ferris, ph-2b	FT			4 3 0 2 2 3 1 4 2 1 4 3 2 0 0	0 0 0 0 0 0 0 0 0 0 0 0 0 0 0 0 0	1 0 0 0 0 0 0 0 0 1 1 1 2 0 0 0	0 0 0 0 0 0 0 0 0 0 0 0 0 0 0 0 0 0 0	0 0 0 0 0 0 0 0 0 0 0 0 0 0 0 0 0 0	0 0 0 0 0 0 0 0 0 0 0 0 0 0 0 0 0 0 0		1 0 0 0 0 0 0 0 0 0 0 0 1 1 2 0 0 0 0	1 0 0 0 0 1 0 0 0 0 0 0 0 0 0 0 0 0 0 0	1 1 0 0 1 1 0 0 0 1 1 0 0 0 1 0 0 0	0 0 0 1 0 0 0 0 0 0 0 0 0 0 0 0 0 0 0 0	0 0 1 0 0 0 0 0 0 0 0 0 0 0 0 0 0 0 0 0	0 0 0 0 0 0 0 0 0 0 0 0 0 0 0 0 0 0 0	0 0 0 0 0 0 0 0 0 0 0 0 0 0 0 0 0 0 0	1 0 0 0 0 0 0 0 0 0 0 0 0 0 0 0 0 0 0 0	0 0 0 0 0 0 0 0 0 0 0 0 0 0 0 0 0 0 0	0 0 0 0 0 0 0 0 0 0 0 0 0 0 0 0 0 0 0	.286 .188 .412 .000 .176 .667 .389 .071 .500 .211 .455 .000 .000	3 2 0 1 0 2 1 2 1 1 2 2 1 2 2	2 0 0 5 1 0 1 0 4	1 0 0 0 0 0 0 0 0 0 0 1	1 0 0 0 1 1 0 0 0 2 2	0
B. Byrne, 3b D. Murphy, If D. Newton, p J. Tannehill, ph T. Speaker, cf B. Madden, c J. Tinker, ss T. McMillan, ss R. Ellis, rf C. Meyers, c C. Blankenship, pr-c-cf G. Stovall, 1b B. Flanagan, 2b-If G. McQuillan, p F. Corridon, p L. Hughes, p H. Ferris, ph-2b Totals	FT	G S		4 3 0 2 2 3 1 4 2 1 4 3 2 0 0 2	0 0 0 0 0 0 0 0 0 0 0 0 0 0 0 0 0 0 0	1 0 0 0 0 0 0 0 0 0 0 0 0 0 0 0 0 0 0 0	0 0 0 0 0 0 0 0 0 0 0 0 0 0 0 0 1 1	0 0 0 0 0 0 0 0 0 0 0 0 0 0 0 0 0 1	0 0 0 0 0 0 0 0 0 0 0 0 0 0 0 0 0 0 0		1 0 0 0 0 0 0 0 0 0 1 1 2 0 0 0 0 0 0 7	1 0 0 0 0 0 0 0 0 0 0 0 0 0 0 0 0 1 0 0 0 0 1 1 0	1 1 0 0 1 0 0 1 1 0 0 0 0 0 0 0 0 0 0 0 0 0	0 0 1 0 0 0 0 0 0 0 0 0 0 0 0 0 0 0 0 0	0 0 1 0 0 0 0 0 0 0 0 0 0 0 0 0 0 0 0 0		0 0 0 0 0 0 0 0 0 0 0 0 0 0 0 0 0 0 0	1 0 0 0 0 0 0 0 0 0 0 0 0 0 0 0 0 0 1	0 0 0 0 0 0 0 0 0 0 0 0 0 0 0 0 0 0 0		.286 .188 .412 .000 .176 .667 .389 .071 .500 .211 .455 .000 .000	3 2 0 1 0 2 1 2 1 1 2 2 1 2 2	2 0 0 5 1 0 1 0 4	1 0 0 0 0 0 0 0 0 0 0 1	1 0 0 0 1 1 0 0 0 2 2	0
B. Byrne, 3b D. Murphy, If D. Newton, p J. Tannehill, ph T. Speaker, cf B. Madden, c J. Tinker, ss T. McMillan, ss R. Ellis, rf C. Meyers, c C. Blankenship, pr-c-cf G. Stovall, 1b B. Flanagan, 2b-If G. McQuillan, p F. Corridon, p L. Hughes, p H. Ferris, ph-2b				4 3 0 2 2 3 1 4 2 1 4 3 2 0 0 2 33 IP	0 0 0 0 0 0 0 0 0 0 0 0 0 0 0 0 0 0 0	1 0 0 0 0 0 0 0 0 0 0 0 0 0 0 0 0 0 0 0	0 0 0 0 0 0 0 0 0 0 0 0 0 0 0 0 1 0 0 0 0 1 8 R 3	0 0 0 0 0 0 0 0 0 0 0 0 0 0 0 0 0 1			1 0 0 0 0 0 0 0 0 0 1 1 2 0 0 0 0 0 0 7	1 0 0 0 0 0 0 0 0 0 0 0 0 0 0 0 1 0 0 0 0 1 4	1 1 0 0 1 0 0 1 1 0 0 0 0 0 0 0 0 0 0 0 0 0	0 0 0 0 0 0 0 0 0 0 0 0 0 0 0 0 0 0 0	0 0 1 0 0 0 0 0 0 0 0 0 0 0 0 0 0 0 0 0			1 0 0 0 0 0 0 0 0 0 0 0 0 0 0 0 0 0 1			.286 .188 .412 .000 .176 .667 .389 .071 .500 .211 .455 .000 .000	3 2 0 1 0 2 1 2 1 1 2 2 1 2 2	2 0 0 5 1 0 1 0 4	1 0 0 0 0 0 0 0 0 0 0 1	1 0 0 0 1 1 0 0 0 2 2	0
B. Byrne, 3b D. Murphy, If D. Newton, p J. Tannehill, ph T. Speaker, cf B. Madden, c J. Tinker, ss T. McMillan, ss R. Ellis, rf C. Meyers, c C. Blankenship, pr-c-cf G. Stovall, 1b B. Flanagan, 2b-If G. McQuillan, p F. Corridon, p L. Hughes, p H. Ferris, ph-2b Totals NAME G. McQuillan, L, 1-1			5C 339 4	4 3 0 2 2 3 1 4 2 1 4 3 2 0 0 2 33 IP	0 0 0 0 0 0 0 0 0 0 0 0 0 0 0 0 0 2 2 H	1 0 0 0 0 0 0 0 0 0 0 0 0 0 0 0 0 0 8 R	0 0 0 0 0 0 0 0 0 0 0 0 0 0 0 0 0 1 1 0 0 0 0 1 1 0	0 0 0 0 0 0 0 0 0 0 0 0 0 0 0 0 0 1 2 B	0 0 0 0 0 0 0 0 0 0 0 0 0 0 0 0 0 0 0	0 0 0 0 0 0 0 0 0 0 0 0 0 0 0 0 0 0 0	1 0 0 0 0 0 0 0 0 0 0 0 0 0 0 0 7 8 F	1 0 0 0 1 0 0 0 0 0 0 0 0 0 0 1 1 0 0 0 0 1 5 0	1 0 0 1 0 0 1 1 0 0 0 0 1 0 0 0 0 0 0 0	0 0 0 1 0 0 0 0 0 0 0 0 0 0 0 0 0 0 0 0	0 0 0 1 0 0 0 0 0 0 0 0 0 0 0 0 0 0 0 0	0 0 0 0 0 0 0 0 0 0 0 0 0 0 0 0 0 0 0	0 0 0 0 0 0 0 0 0 0 0 0 0 0 0 0 0 0 0	1 0 0 0 0 0 0 0 0 0 0 0 0 0 0 0 0 0 0 0	0 0 0 0 0 0 0 0 0 0 0 0 0 0 0 0 0 0 0	0 0 0 0 0 0 0 0 0 0 0 0 0 0 0 0 0 0 0	.286 .188 .412 .000 .176 .667 .389 .071 .500 .211 .455 .000 .000 .000 ERA	3 2 0 1 0 2 1 2 1 1 2 1 1 1 2 2 0	2 0 0 0 5 1 0 0 1 0 4	1 0 0 0 0 0 0 0 0 0 0 1	1 0 0 0 1 1 1 0 0 0 2 2	0
B. Byrne, 3b D. Murphy, If D. Newton, p J. Tannehill, ph T. Speaker, cf B. Madden, c J. Tinker, ss T. McMillan, ss R. Ellis, rf C. Meyers, c C. Blankenship, pr-c-cf G. Stovall, 1b B. Flanagan, 2b-If G. McQuillan, p F. Corridon, p L. Hughes, p H. Ferris, ph-2b Totals NAME			5 <u>C</u> 39 4 1	4 3 0 2 2 3 1 4 2 1 4 2 1 4 3 2 0 0 2 3 3 IP .0 .1 .2	0 0 0 0 0 0 0 0 0 0 0 0 0 0 0 0 0 0 0	1 0 0 0 0 0 0 0 0 0 0 0 0 0 0 0 0 0 0 0	0 0 0 0 0 0 0 0 0 0 0 0 0 0 0 0 0 0 0	0 0 0 0 0 0 0 0 0 0 0 0 0 0 0 0 0 0 0	0 0 0 0 0 0 0 0 0 0 0 0 0 0 0 0 0 0 0	0 0 0 0 0 0 0 0 0 0 0 0 0 0 0 0 0 0 0	1 0 0 0 0 0 0 0 0 0 0 0 0 0 0 0 0 0 7 7 BF 17 8 4	1 0 0 0 0 0 0 0 0 0 0 0 0 0 0 0 0 0 0 0	1 1 0 0 0 1 1 0 0 0 0 0 0 0 0 0 0 0 0 0	0 0 0 0 0 0 0 0 0 0 0 0 0 0 0 0 0 0 0	0 0 0 0 0 0 0 0 0 0 0 0 0 0 0 0 0 0 0	0 0 0 0 0 0 0 0 0 0 0 0 0 0 0 0 0 0 0	0 0 0 0 0 0 0 0 0 0 0 0 0 0 0 0 0 0 0	1 0 0 0 0 0 0 0 0 0 0 0 0 0 0 0 0 0 0 0	0 0 0 0 0 0 0 0 0 0 0 0 0 0 0 0 0 0 0	0 0 0 0 0 0 0 0 0 0 0 0 0 0 0 0 0 0 0	.286 .188 .412 .000 .176 .667 .389 .071 .500 .211 .455 .000 .000 .000 .000 .000 .000 .000	3 2 0 1 0 2 1 1 2 1 1 1 2 2 0 0	2 0 0 0 5 1 0 0 1 0 4 1	1 0 0 0 0 0 0 0 0 0 0 0 1 0 0 0 0	1 0 0 0 1 1 1 0 0 0 2 2 1	0
B. Byrne, 3b D. Murphy, If D. Newton, p J. Tannehill, ph T. Speaker, cf B. Madden, c J. Tinker, ss T. McMillan, ss R. Ellis, rf C. Meyers, c C. Blankenship, pr-c-cf G. Stovall, 1b B. Flanagan, 2b-If G. McQuillan, p F. Corridon, p L. Hughes, p H. Ferris, ph-2b Totals NAME G. McQuillan, L, 1-1 F. Corridon			5C 39 4 1 2	4 3 0 2 2 3 1 4 2 1 4 2 1 4 2 0 0 2 3 3 IP .0 .1 .2 .0	0 0 0 0 0 0 0 0 0 0 0 0 0 0 0 0 0 0 0	1 0 0 0 0 0 0 0 0 0 0 0 0 0 0 0 0 0 0 0	0 0 0 0 0 0 0 0 0 0 0 0 0 0 0 0 0 0 0	0 0 0 0 0 0 0 0 0 0 0 0 0 0 0 0 0 0 0	0 0 0 0 0 0 0 0 0 0 0 0 0 0 0 0 0 0 0	0 0 0 0 0 0 0 0 0 0 0 0 0 0 0 0 0 0 0	1 0 0 0 0 0 0 0 0 0 0 0 0 0 0 0 0 0 7 7 BF 17 8	1 0 0 0 0 0 0 0 0 0 0 0 0 0 0 0 0 0 0 0	1 1 0 0 1 1 0 0 0 1 1 0 0 0 0 1 0 0 0 0	0 0 0 0 0 0 0 0 0 0 0 0 0 0 0 0 0 0 0	0 0 0 0 0 0 0 0 0 0 0 0 0 0 0 0 0 0 0	0 0 0 0 0 0 0 0 0 0 0 0 0 0 0 0 0 0 0	0 0 0 0 0 0 0 0 0 0 0 0 0 0 0 0 0 0 0	1 0 0 0 0 0 0 0 0 0 0 0 0 0 0 0 0 0 0 0	0 0 0 0 0 0 0 0 0 0 0 0 0 0 0 0 0 0 0	0 0 0 0 0 0 0 0 0 0 0 0 0 0 0 0 0 0 0	.286 .188 .412 .000 .176 .667 .389 .071 .500 .211 .455 .000 .000 ERA 2.08 4.70	3 2 0 1 0 2 1 1 2 1 1 2 2 0 0 0 0	2 0 0 0 5 1 0 0 1 0 0 4 1 1	1 0 0 0 0 0 0 0 0 0 0 0 0 1	1 0 0 0 1 1 1 0 0 0 2 2 1 1 0 0 0	0

Monday October 4

No matter how this would turn, it would be the final game of the series in Pittsburgh. Bradenton pinned their hopes on Vic Willis (23-14, 2.37) while Pittsburgh hoped that George McQuillan could punch their ticker to the World Series. The game was again scoreless until the 4th inning. Harry Davis singled to make it 1-0. Gabby Street then bunted, and ran into McQuillan, forcing him from the game (3 days). Willis then surprised everyone with an RBI double. Roy Thomas squeezed to make it 3-0 and an E-4 made it 4-0. Willis beaned Chief Meyers in the 6th inning, ending his season (11 days). Things only got uglier, as the Buckeyes posted TEN runs in the top of the 9th to send the series back to Bradenton to

be settled.

BR 16-16-0 WP-Vic Willis PIT 2- 6-4 LP-George McQuillan

Pittsburgh Rebels at Bradenton Bu	ickeyes																					12	-		×
Team		1 2	2 3	:	4	5	e	5	7	8	9		R	Н		E		LOE	3 D	Ρ					
Pittsburgh Rebels		0 0) 1		0	0	C)	0	0	0		1	3		1		1	3	2					
Bradenton Buckeyes		0 0) 1		1	1	C)	0	0			3	8		0			3	0					
							Р	ittsl	ourg	h Rel	oels	(Ga	me 6)											
NAME	FT		AB	R	Н	RBI	2B	3B	HR	тв	SO	BB	IBB	HBP	SH	SF	SB	CS (GDP	AVG	PO	Α	Е	DP	PB
B. Byrne, 3b			3	0	0	1	0	0	0	0	0	0	0	0	1	0	0	0	0	.250	0	2	0	0	
D. Murphy, If			4	0	0	0	0	0	0	0	1	0	0	0	0	0	0	0	0	.150	1	1	0	1	
T. Speaker, cf			4	0	1	0	1	0	0	2	1	0	0	0	0	0	0	0	0	.381	0	0	0	0	
J. Tinker, ss			4	0	1	0	1	0	0	2	0	0	0	0	0	0	0	0	0	.190	2	6	0	1	
R. Ellis, rf			3	0	0	0	0	0	0	0	1	0	0	0	0	0	0	0	0	.333	1	0	0	0	
G. Stovall, 1b			3	0	0	0	0	0	0	0	2	0	0	0	0	0	0	0	0	.182	15	0	1	1	- 1
C. Charles, 2b			3	1	1	0	1	0	0	2	2	0	0	0	0	0	0	0	0	.417	2	3	0	1	
I. Thomas, c			3	0	0	0	0	0	0	0	0	0	0	0	0	0	0	0	0	.000	3	2	0	1	0
J. Wood, p			1	0	0	0	0	0	0	0	0	1	0	0	0	0	0	0	0	.000					
B. Flanagan, ph			1	0	0	0	0	0	0	0	0	0	0	0	0	0	0	0	0	.417	0	0	0	0	
F. Corridon, p			0	0	0	0	0	0	0	0	0	0	0	0	0	0	0	0	0	.000					
Totals			29	1	3	1	3	0	0	6	7	1	0	0	1	0	0	0	0						
NAME	FT	G SC	IP	Н	R	ER	2B	3B	HR	BF	SO	BB	IBB	HB	SH	SF	WP	BK	IR	ERA					
J. Wood, L, 0-1		51	17.0	8	3	3	3	0	0	27	2	0	0	0	2	0	0	0	0	3.38	0	5	0	0	
F. Corridon			1.0	0	0	0	0	0	0	3	0	0	0	0	0	0	0	0	0	4.15	0	0	0	0	
Totals			8.0	8	3	3	3	0	0	30	2	0	0	0	2	0	0	0	0		24	19	1	2	0
Pittsburgh Rebels at Bradenton Bu	uckeyes	-																				•	-		×

							Bra	ader	nton	Buck	eye	es (C	Game	6)											
NAME		FT	AB	R	HF	RBI	2B	3B	HR	ТВ	SO	BB	IBB	HBP	SH	SF	SB	CS	GDP	AVG	PO	Α	Е	DP	PB
R. Thomas, cf			3	0	0	0	0	0	0	0	0	0	0	0	1	0	0	0	0	.176	5	0	0	0	
R. Oakes, If			3	0	1	2	0	0	0	1	0	0	0	0	1	0	1	0	0	.364	3	0	0	0	
N. Lajoie, 2b			4	0	1	0	0	0	0	1	1	0	0	0	0	0	0	1	0	.217	2	5	0	0	
H. Davis, 1b			3	0	0	0	0	0	0	0	1	0	0	0	0	0	0	0	0	.364	9	1	0	0	
C. Seymour, rf			3	1	2	0	0	0	0	2	0	0	0	0	0	0	0	0	0	.333	1	0	0	0	
K. Elberfeld, ss			3	0	1	1	1	0	0	2	0	0	0	0	0	0	0	0	0	.190	0	4	0	0	
W. Wood, 3b			3	0	0	0	0	0	0	0	0	0	0	0	0	0	0	0	0	.167	0	0	0	0	
G. Street, c			3	0	1	0	0	0	0	1	0	0	0	0	0	0	0	0	0	.286	7	0	0	0	0
O. Overall, p			3	2	2	0	2	0	0	4	0	0	0	0	0	0	0	0	1	.667					
Totals			28	3	8	3	3	0	0	11	2	0	0	0	2	0	1	1	1						
NAME		FT	G SC IP	н	R	ER	2B	3B	HR	BF	so	BB	IBB	HB	SH	SF	WP	BK	IR	ERA					
O. Overall, W,	1-1		83 9.0	3	1	1	3	0	0	31	7	1	0	0	1	0	0	0	0	2.95	0	0	0	0	
Totals			9.0	3	1	1	3	0	0	31	7	1	0	0	1	0	0	0	0		27	10	0	0	0

Wednesday October 6 Orval Overall would try to take the teams to a 7th game while Smokey Joe Wood (13-8, 3.07) would try to wrap it up for the Rebels

Bobby Byrne squeezed home the game's 1st run for Pittsburgh in the 3rd inning. Rebel Oakes did him one better in the home half, beating out his run producing bunt for an RBI single.

In the 4th inning Kid Elberfeld doubled to give the Buckeyes a 2-1 lead. A 7-2 DP ended the inning. In the 5th Oakes bunted again, settling for an RBI squeeze this time.

That ended the scoring, setting up the rubber game to determine South Starrucca's foe in the World Series.

PIT 1-3-1 LP-Joe Wood

BR 3-8-0 WP-Orval Overall

Pittsburgh Rebels at Bradenton Buc	keyes																					2			×
Team		1	2 3		4	5	(6	7	8	9		R	H	l.	E		LOE	B D	P					
Pittsburgh Rebels	1	0) (0	0	(0	2	0	0		2	6	5	1		7	7	0					
Bradenton Buckeyes	1	0	0 1		2	0	(C	0	0			3	8	3	1		9)	0					
							Ρ	ittsb	urgł	n Reb	els	(Ga	me 7)											
NAME	FT	_	AB	R	H	RBI	2B	3B	HR	ΤВ	SO	BB	IBB	HBP	SH	SF	SB	CS G	SDP	AVG	PO	A	Е	DP	PB
B. Byrne, 3b			4	0	0	0	0	0	0	0	0	0	0	0	0	0	0	0	0	.214	1	1	0	0	
D. Murphy, If			3	0	0	0	0	0	0	0	0	1	0	0	0	0	0	0	0	.130	3	0	0	0	
T. Speaker, cf			3	0	2	0	0	0	0	2	0	1	1	0	0	0	1	0	0	.417	2	0	0	0	
J. Tinker, ss			4	0	0	0	0	0	0	0	0	0	0	0	0	0	0	0	0	.160	4	3	0	0	
R. Ellis, rf			4	1	1	0	0	0	0	1	1	0	0	0	0	0	0	0	0	.320	3	1	1	0	
G. Stovall, 1b			4	1	1	0	0	0	0	1	0	0	0	0	0	0	0	0	0	.192	4	3	0	0	
B. Flanagan, 2b			4	0	1	0	0	0	0	1	1	0	0	0	0	0	0	0	0	.375	2	2	0	0	
C. Charles, pr			0	0	0	0	0	0	0	0	0	0	0	0	0	0	0	0	0	.417	0	0	0	0	
I. Thomas, c			3	0	0	0	0	0	0	0	0	0	0	1	0	0	0	0	0	.000	4	1	0	0	0
A. Fromme, p			2	0	0	0	0	0	0	0	1	0	0	0	0	0	0	0	0	.000					
T. McMillan, ph			1	0	1	2	0	0	0	1	0	0	0	0	0	0	0	0	0	.750	0	0	0	0	
F. Corridon, p			0	0	0	0	0	0	0	0	0	0	0	0	0	0	0	0	0	.000					
C. Blankenship, ph			1	0	0	0	0	0	0	0	0	0	0	0	0	0	0	0	0	.333	0	0	0	0	
Totals			33	2	6	2	0	0	0	6	3	2	1	1	0	0	1	0	0						
NAME	FT	G S	C IP	Н	R	ER	2B	3B	HR	BF	SO	BB	IBB	HB	SH	SF	WP	BK	IR	ERA					
A. Fromme, L, 0-2		4	1 6.0	8	3	3	1	0	0	29	1	4	0	0	2	0	0	0	0	5.12	0	2	0	0	
F. Corridon			2.0	0	0	0	0	0	0	7	2	1	0	0	0	0	0	0	0	3.38	1	0	0	0	
Totals			8.0	8	3	3	1	0	0	36	3	5	0	0	2	0	0	0	0		24	13	1	0	0

Pittsburgh Rebels at Bradenton Buc	keyes																				2	-		×
						Bra	ader	iton	Buck	eye	s (G	ame	7)											
NAME	FT	AB	R	н	RBI	2B	3B	HR	ΤВ	SO	BB	IBB	HBP	SH	SF	SB	CS	GDP	AVG	PO	А	Е	DP	PB
R. Thomas, If		3	0	0	0	0	0	0	0	0	1	0	0	0	0	0	0	0	.150	1	0	0	0	
N. Lajoie, 2b		4	1	2	1	0	0	0	2	0	0	0	0	0	0	0	0	0	.259	0	2	0	0	
H. Davis, 1b		4	0	3	2	1	0	0	4	0	0	0	0	0	0	0	0	0	.423	11	1	1	0	
R. Oakes, rf		2	0	0	0	0	0	0	0	0	1	0	0	1	0	0	0	0	.333	4	0	0	0	
K. Elberfeld, ss		4	0	1	0	0	0	0	1	0	0	0	0	0	0	0	0	0	.200	1	5	0	0	
W. Wood, 3b		3	0	0	0	0	0	0	0	1	0	0	0	1	0	0	0	0	.143	0	0	0	0	
W. Miller, cf		3	1	2	0	0	0	0	2	0	1	0	0	0	0	2	0	0	.533	6	0	0	0	
G. Street, c		4	0	0	0	0	0	0	0	2	0	0	0	0	0	0	0	0	.240	3	1	0	0	0
H. Camnitz, p		2	1	0	0	0	0	0	0	0	2	0	0	0	0	0	0	0	.000					
Totals		29	3	8	3	1	0	0	9	3	5	0	0	2	0	2	0	0						
NAME	FT	G SC IP	Н	R	ER	2B	3B	HR	BF	SO	BB	IBB	HB	SH	SF	WP	BK	IR	ERA					
H. Camnitz, W, 2-1		67 9.0	6	2	2	0	0	0	36	3	2	1	1	0	0	0	0	0	.72	1	3	0	0	
Totals		9.0	6	2	2	0	0	0	36	3	2	1	1	0	0	0	0	0	_	27	12	1	0	0

Thursday October 7

Art Fromme and Howie Camnitz would duel in the final game, with the winner advancing to the World Series.

Harry Davis opened the scoring with a 3rd inning 2B to give Bradenton the early lead. A FC at home kept the Buckeyes from padding the lead.

In the 4th, Nap LaJoie beat out a potential GDP for an RBI FC. Davis singled to make it 3-0.

In the top of the 7th, Pittsburgh loaded the bases with 1 man out. Camnitz then PICKED Ira Thomas off FIRST BASE! Pinch hitter Norm McMillan then singled home the other 2 runners, 3-2.

Bobby Byrne bounced out to end the rally. Frank Corridon relieved and pitched two scoreless innings for Pittsburgh, but Camnitz would allow nothing more today, completing the Buckeye comeback and sending Bradenton to the World Series.

PIT 2-6-1 LP-Art Fromme

BR 3-8-1 WP-Howie Camnitz

U-TCB910 - TCBA Origins 1909 MLB Semis - Club Batting

4 Teams	AVG	OBP	SLG	G	AB	Н	2B	3 B	HR	R	R/G	SO	BB	LOB	SB	CS	SBP
Bradenton Buckeyes	.285	.363	.362	7	235	67	13	1	1	37	5.3	17	28	53	7	4	63.6
Pittsburgh Rebels	.227	.292	.310	7	229	52	11	4	0	26	3.7	33	17	50	3	0	100.0
South Starrucca Ainspans	.212	.291	.295	7	264	56	10	3	2	22	3.1	34	25	59	1	2	33.3
London Tecumsehs	.208	.279	.264	7	269	56	7	4	0	22	3.1	26	24	52	5	7	41.7
TCBA Origins 1909 MLB Semis	.232	.305	.306	14	997	231	41	12	3	107	7.6	110	94	214	16	13	55.2

U-TCB910 - TCBA Origins 1909 MLB Semis - Club Pitching

4 Teams	ERA	G	CG	SHO	QS	SV	IP	н	R	ER	HR	SO	BB	HB	WP	BK	OBA
South Starrucca Ainspans	1.57	7	0	0	4	2	74.2	56	22	13	0	26	24	3	0	0	.208
London Tecumsehs	2.41	7	3	0	5	0	74.2	56	22	20	2	34	25	5	0	0	.212
Bradenton Buckeyes	2.61	7	3	0	6	0	62.0	52	26	18	0	33	17	5	1	0	.227
Pittsburgh Rebels	3.54	7	1	1	4	1	61.0	67	37	24	1	17	28	2	1	0	.285
TCBA Origins 1909 MLB Semis	2.48	14	7	1	19	3	272.1	231	107	75	3	110	94	15	2	0	.232

U-TCB910 - TCBA Origins 1909 MLB Semis - Club Fielding

4 Teams	FLD	G	PO	Α	Е	DP	TP	PB	OSB	ocs	OSBP	OSBA	DER	UER	UERP
London Tecumsehs	.977	7	224	110	8	5	0	1	1	2	33.3	.121	.750	2	9.1
South Starrucca Ainspans	.973	7	224	106	9	7	0	0	5	7	41.7	.603	.745	9	40.9
Bradenton Buckeyes	.971	7	186	85	8	2	0	3	3	0	100.0	.435	.721	8	30.8
Pittsburgh Rebels	.959	7	183	98	12	10	0	1	7	4	63.6	1.033	.667	13	35.1
TCBA Origins 1909 MLB Semis	.970	14	817	399	37	24	0	5	16	13	55.2	.529	.722	32	29.9

			s with the g Average				The 10 highest O		s with the Percenta		The 10 players with the highest Slugging Average							
Rank	Name	Tm	Lg	AVC	PA	Rank	Name	Tm	Lg	OBP	PA	Rank	Name	Tm	Lg	SLG	PA	
1	Davis, H.	BR	TCBA	.42	3 29	1	Davis, H.	BR	TCBA	.483		1	Baker, H.	SO	TCBA	.656	34	
2	Speaker, T.	PR	TCBA	.417	27	2	Speaker, T.	PR	TCBA	.481		2	Speaker, T.	PR	TCBA	.625	27	
3	Baker, H.	SO	TCBA	.37	5 34	3	Oakes, R.	BR	TCBA	.467		3	Oakes, R.	BR	TCBA	.500	32	
4	Keeler, W.	LT	TCBA	.34	8 27	4	Keeler, W.	LT	TCBA	.423		4	Davis, H.	BR	TCBA	.462	29	
5	Oakes, R.	BR	TCBA	.333	3 32	5	Baker, H.	SO	TCBA	.412		5	Grant, E.	LT	TCBA	.382	36	
6	Grant, E.	LT	TCBA	.324	4 36	6	Evans, S.	SO	TCBA	.382		6	Keeler, W.	LT	TCBA	.348	27	
7	Ellis, R.	PR	TCBA	.320	29	7	Ellis, R.	PR	TCBA	.379		7	Lajoie, N.	BR	TCBA	.333	29	
8	Lajoie, N.	BR	TCBA	.259	29	8	Hoffman, D.	LT	TCBA	.378		8	Hoffman, D.	LT	TCBA	.323	37	
9	Hoffman, D.	LT	TCBA	.25	3 37	9	Gibson, G.	LT	TCBA	.364		9	Evans, S.	SO	TCBA	.321	34	
10	Evans, S.	SO	TCBA	.25	34	10	Grant, E.	LT	TCBA	.361	36	10	Ellis, R.	PR	TCBA	.320	29	
U-TCB910 - TCBA Origins							B910 - TCBA		S						s 1 🗆			
							The 10 p	9	with the		X			olayers	with the atted In			
Rank				R	PA	Rank	The 10 p	layers	with the s Lg		PA	Rank	The 11 p most R Name	olayers cuns B	with the atted In	RBI	PA	
Rank 1	most F Name Miller, W.	Runs S Tm BR	cored _ <u>Lg</u> TCBA	5	16	1	The 10 p m Name Baker, H.	layers ost Hit _ <u>Tm</u> _ SO	with the s - Lg - TCBA	<u>H</u> 12	PA 34	Rank	The 11 p most R Name Oakes, R.	olayers cuns B Tm BR	with the atted In Lg TCBA	6	PA 32	
	Mame Miller, W. Davis, H.	Runs S Tm BR BR BR	Cored Lg TCBA TCBA	5 5	16 29		The 10 p m Name Baker, H. Davis, H.	layers ost Hit 	with the s Lg TCBA TCBA	<u>H</u> 12 11	PA 34 29	Rank	The 11 p most R <u>Name</u> Oakes, R. Davis, H.	olayers cuns B Tm BR BR	with the atted In Lg TCBA TCBA	6 5	PA 32 29	
1	Mame Name Miller, W. Davis, H. Ellis, R.	Runs S Tm BR BR BR PR	Cored Lg TCBA TCBA TCBA	5 5 5	16 29 29	1 2	The 10 p m Name Baker, H. Davis, H. Grant, E.	layers ost Hit 	with the s Lg TCBA TCBA TCBA	<u>H</u> 12 11 11	PA 34 29 36	Rank	The 11 p most R Mame Oakes, R. Davis, H. Elberfeld, K.	layers cuns B Tm BR BR BR BR	with the atted In Lg TCBA TCBA TCBA	6	PA 32	
	Mame Miller, W. Davis, H. Ellis, R. Speaker, T.	Tm BR BR PR PR PR	Cored Lg TCBA TCBA TCBA TCBA	5 5 5 4	16 29 29 27	1 2 4	The 10 p m Name Baker, H. Davis, H. Grant, E. Speaker, T.	layers ost Hit SO BR LT PR	with the s Lg TCBA TCBA TCBA TCBA TCBA	H 12 11 11 11 10	PA 34 29 36 27	Rank	The 11 p most R Mame Oakes, R. Davis, H. Elberfeld, K.	olayers cuns B Tm BR BR	with the atted In Lg TCBA TCBA TCBA	6 5	PA 32 29	
1	Mame Miller, W. Davis, H. Ellis, R. Speaker, T. Oakes, R.	Tm BR BR PR PR BR BR	Lg TCBA TCBA TCBA TCBA TCBA TCBA	5 5 4 4	16 29 29 27 32	1 2	The 10 p m Name Baker, H. Davis, H. Grant, E. Speaker, T. Miller, W.	layers ost Hit SO BR LT PR BR	with the s Lg TCBA TCBA TCBA TCBA TCBA	<u>H</u> 12 11 11 10 8	PA 34 29 36 27 16	Rank	The 11 p most R Mame Oakes, R. Davis, H. Elberfeld, K.	layers cuns B Tm BR BR BR BR	with the atted In Lg TCBA TCBA TCBA	6 5	PA 32 29	
1	Mame Miller, W. Davis, H. Ellis, R. Speaker, T. Oakes, R. Evans, S.	Tm BR BR PR PR BR SO	Lg TCBA TCBA TCBA TCBA TCBA TCBA TCBA	5 5 4 4 4	16 29 29 27 32 34	1 2 4	The 10 p m Name Baker, H. Davis, H. Grant, E. Speaker, T. Miller, W. Keeler, W.	layers ost Hit SO BR LT PR BR LT	with the s Lg TCBA TCBA TCBA TCBA TCBA TCBA	<u>H</u> 12 11 11 10 8 8	PA 34 29 36 27 16 27	Rank	The 11 p most R Mame Oakes, R. Davis, H. Elberfeld, K.	layers cuns B Tm BR BR BR BR	with the atted In Lg TCBA TCBA TCBA	6 5	PA 32 29	
1	Mame Miller, W. Davis, H. Ellis, R. Speaker, T. Oakes, R. Evans, S. Doyle, L.	Tm BR BR PR PR BR SO SO	Lg TCBA TCBA TCBA TCBA TCBA TCBA TCBA	5 5 4 4 4 4	16 29 29 27 32 34 35	1 2 4	The 10 p m Name Baker, H. Davis, H. Grant, E. Speaker, T. Miller, W. Keeler, W. Ellis, R.	layers ost Hit SO BR LT PR BR LT PR	with the s Lg TCBA TCBA TCBA TCBA TCBA TCBA TCBA	H 12 11 11 11 10 8 8 8 8	PA 34 29 36 27 16 27 29	Rank	The 11 p most R Mame Oakes, R. Davis, H. Elberfeld, K.	layers cuns B Tm BR BR BR BR	with the atted In Lg TCBA TCBA TCBA	6 5	PA 32 29	
1	Mame Miller, W. Davis, H. Ellis, R. Speaker, T. Oakes, R. Evans, S. Doyle, L. Grant, E.	Tm BR BR PR PR BR SO SO LT	Lg TCBA TCBA TCBA TCBA TCBA TCBA TCBA TCBA	5 5 4 4 4	16 29 29 27 32 34	1 2 4	The 10 p m Name Baker, H. Davis, H. Grant, E. Speaker, T. Miller, W. Keeler, W. Ellis, R. Oakes, R.	ayers ost Hit SO BR LT PR BR LT PR BR BR	with the s Lg TCBA TCBA TCBA TCBA TCBA TCBA TCBA TCBA	H 12 11 11 10 8 8 8 8 8 8 8 8	PA 34 29 36 27 16 27 29 32	Rank	The 11 p most R Mame Oakes, R. Davis, H. Elberfeld, K.	layers cuns B Tm BR BR BR BR	with the atted In Lg TCBA TCBA TCBA	6 5	PA 32 29	
1	Mame Miller, W. Davis, H. Ellis, R. Speaker, T. Oakes, R. Evans, S. Doyle, L.	Tm BR BR PR PR BR SO SO LT	Lg TCBA TCBA TCBA TCBA TCBA TCBA TCBA TCBA	5 5 4 4 4 4	16 29 29 27 32 34 35	1 2 4	The 10 p m Name Baker, H. Davis, H. Grant, E. Speaker, T. Miller, W. Keeler, W. Ellis, R.	layers ost Hit SO BR LT PR BR LT PR	with the s Lg TCBA TCBA TCBA TCBA TCBA TCBA TCBA	H 12 11 11 10 8 8 8 8 8 8 8 8 8 8 8	PA 34 29 36 27 16 27 29	Rank	The 11 p most R Name Oakes, R. Davis, H. Elberfeld, K.	layers cuns B Tm BR BR BR BR	with the atted In Lg TCBA TCBA TCBA	6 5	PA 32 29	

	The 10 pl most Ini							yers wi t Wins			The 10 players with the most Strikeouts							
Rank	Name	Tm	Lg	<u>IP</u>	G	Rank	Name Camnitz, H.	Tm BR	Lg TCBA	- W L 2 1	Rank		Tm	Lg	SO	IP		
1	Camnitz, H.	BR	TCBA	25.0	3	2	Mullin, G.	SO	тсва	2 1	1	Overall, O.	BR	TCBA	16	21.1		
2	Rucker, N.	LT	TCBA	24.0	3	3	Corridon, F.	PR	тсва	1 0	23	Rucker, N. Smith, F.	LT	TCBA TCBA	14 10	24.0 19.1		
3	Mullin, G.	SO BR	TCBA TCBA	22.0 21.1	4 3		Kroh, R.	SO	тсва	1 0	4	McQuillan, G.	PR	тсва	9	13.0		
4 5	Overall, O. Fromme, A.	PR	ТСВА	21.1 19.1	3		Quinn, J.	LT	ТСВА	1 0	-	Camnitz, H.	BR	тсва	9	25.0		
3	Smith, F.	LT	тсва	19.1	3		Smith, F.	LT	TCBA	1 0	6	Crandall, D.	SO	TCBA	8	6.1		
7	Kroh, R.	so	TCBA	19.0	4		Waddell, R.	PR	тсва	1 0	7	Lake, J.	LT	ТСВА	7	16.0		
8	Lake, J.	LT	TCBA	16.0	2		Willett, E.	SO	тсва	10	8	Kroh, R.	SO	ТСВА	6	19.0		
9	McQuillan, G.	PR	TCBA	13.0	2		McQuillan, G.	PR	TCBA	1 1		Mullin, G.	SO	тсва	6	22.0		
10	Quinn, J.	LT	TCBA	11.1	3		Overall, O.	BR	тсва	1 1	10	Willis, V.	BR	TCBA	5	9.1		
							Rucker, N.	LT BR	TCBA TCBA	1 1								
							Willis, V.	BK	ТСВА	1 1								
😰 U-ТС	B910 - TCBA O	rigins	19 🗖		×	1	TCB910 - TCBA	Origin	is 19 [X	😭 U-TCB910 -	ТСВА	Origins	19	-		
	The 10 p lowest Ear		s with the un Averaç	je			The 1 lowest Oppo		ers with t Batting					players lost Sav				
Rank	Name	Tm	Lg	ERA	IP	Ran	k Name	Tn		OBA	IP	Rank Name			Lg	SV		
1	Quinn, J.	LT	TCBA	.00	11.1	1	Hughes, L.	PR			1.2	1 Willett			ТСВА	2		
2	Mullin, G.	SO	TCBA	.41	22.0	2	Quinn, J.	LT			11.1	2 Corrid			ТСВА	1		
3	Camnitz, H.	BR	TCBA	.72	25.0	3	Sparks, T.	SO			3.0		19 pl	ayers tie	d at 0			
4	Willett, E.	SO	TCBA	.84	10.2	4	Mattern, A.	LT			3.2							
5 6	Smith, F. McQuillan, G.	LT PR	TCBA TCBA	1.86 2.08	19.1 13.0	5 6	Mullin, G. Crandall, D.	SC SC			22.0 6.1							
7	Kroh, R.	SO	тсва	2.08	19.0	7	Rucker, N.	LT			24.0							
8	Lake, J.	LT	тсва	2.81	16.0	8	Camnitz, H.	BR			25.0							
9	Willis, V.	BR	тсва	2.89	9.1	9	McQuillan, G				13.0							
10	Overall, O.	BR	TCBA	2.95	21.1		Hagerman, R				6.1							
							-											