

# Pitcher awards

The 12 players with the best Wins - Losses					
Name	Tm	Lg	W - L	PCT	
FRIED, M.	FR	T20	17-2	.895	
HENDRICKS, K.	FF	T20	17-6	.739	
WHEELER, Z.	ID	T20	16-2	.889	
LOPEZ, P.	BB	T20	14- 3	.824	
TURNBULL, S.	ID	T20	14- 3	.824	
KEUCHEL, D.	ID	T20	14- 5	.737	
BIEBER, S.	вт	T20	14- 8	.636	
5 players tied at 13					

The 11 players with the highest Win Percentage					
Name	Tm	Lg	PCT	DEC	
FRIED, M.	FR	T20	.895	19	
WHEELER, Z.	ID	T20	.889	18	
LOPEZ, P.	BB	T20	.824	17	
TURNBULL, S.	ID	T20	.824	17	
RYU, H.	ES	T20	.800	15	
SNELL, B.	EA	T20	.765	17	
HENDRICKS, K.	FF	T20	.739	23	
KEUCHEL, D.	ID	T20	.737	19	
KERSHAW, C.	FR	T20	.722	18	
2 players tied at 0.688					

	The 10 players lowest Earned R		•			The 10 players st Earned Run		d	
Name	Tm	Lg	ERA	IP	Name	Tm	Lg	ERPT	IP
BAUER, T.	MI	T20	1.51	179.1	BAUER, T.	MI	T20	51.8	179.1
LAMET, D.	EB	T20	1.65	174.2	LAMET, D.	EB	T20	47.7	174.2
BASSITT, C.	WA	T20	2.05	162.1	WHEELER, Z.	ID	T20	39.4	185.0
BUNDY, D.	SI	T20	2.05	166.2	BUNDY, D.	SI	T20	38.0	166.2
BURNES, C.	WA	T20	2.07	143.2	BASSITT, C.	WA	T20	37.1	162.1
WHEELER, Z.	ID	T20	2.19	185.0	DAVIES, Z.	WA	T20	36.0	179.2
KEUCHEL, D.	ID	T20	2.22	166.1	KEUCHEL, D.	ID	T20	34.9	166.1
DAVIES, Z.	WA	T20	2.30	179.2	HENDRICKS, K.	FF	T20	32.9	201.1
FRIED, M.	FR	T20	2.51	147.0	BURNES, C.	WA	T20	32.5	143.2
HENDRICKS, K.	FF	T20	2.64	201.1	BIEBER, S.	ВТ	T20	31.4	196.0

The 10 players with the most Innings Pitched					
Name	Tm	Lg	IP	G	
HENDRICKS, K.	FF	T20	201.1	30	
BIEBER, S.	BT	T20	196.0	26	
DARVISH, Y.	FF	T20	188.0	28	
WHEELER, Z.	ID	T20	185.0	25	
LYNN, L.	WC	T20	183.2	32	
DAVIES, Z.	WA	T20	179.2	25	
BAUER, T.	MI	T20	179.1	24	
NOLA, A.	LI	T20	179.1	28	
WOODRUFF, B.	HI	T20	178.0	29	
SCHERZER, M.	EB	T20	177.2	28	

The 11 players with the most Games Started					
Name	Tm	Lg	GS	IP-s	
LYNN, L.	WC	T20	32	183.2	
CARRASCO, C.	RO	T20	31	174.0	
HENDRICKS, K.	FF	T20	30	201.1	
WOODRUFF, B.	HI	T20	29	178.0	
GALLEN, Z.	WC	T20	29	168.1	
DARVISH, Y.	FF	T20	28	188.0	
SCHERZER, M.	EB	T20	28	177.2	
CASTILLO, L.	HI	T20	28	175.0	
3 players tied at 27					

The 10 players with the lowest Opposition Batting Average					
Name	Tm	Lg	OBA	IP	
O'DAY, D.	FF	T20	.103	44.1	
HEUER, C.	BR	T20	.106	55.0	
COLOME, A.	ID	T20	.116	57.2	
SCRUBB, A.	EA	T20	.122	48.0	
WILLIAMS, D.	WA	T20	.128	46.0	
ROSENTHAL, T.	BB	T20	.129	54.0	
KIM, K.	RO	T20	.135	104.0	
HOLLAND, G.	ID	T20	.138	77.0	
FRIED, M.	FR	T20	.138	147.0	
JEFFRESS, J.	MR	T20	.138	45.0	

The 14 players with the most Quality Starts					
Name	Tm	Lg	QS	GS	
BAUER, T.	MI	T20	21	24	
LAMET, D.	EB	T20	20	22	
BASSITT, C.	WA	T20	19	23	
GALLEN, Z.	WC	T20	19	29	
HENDRICKS, K.	FF	T20	19	30	
BURNES, C.	WA	T20	18	20	
FRIED, M.	FR	T20	18	22	
KEUCHEL, D.	ID	T20	18	22	
DAVIES, Z.	WA	T20	18	24	
5 players tied at 17					

#### 🗁 📕 I 🖷 🗄 🖽

The 11 players with the most Complete Games						
Name	Tm	Lg	CG	GS		
LAMET, D.	EB	T20	9	22		
GONZALES, M.	NE	T20	9	23		
BIEBER, S.	BT	T20	7	25		
WHEELER, Z.	ID	T20	7	25		
KEUCHEL, D.	ID	T20	6	22		
BAUER, T.	MI	T20	6	24		
GIOLITO, L.	BR	T20	6	25		
NOLA, A.	LI	T20	6	26		
SCHERZER, M.	EB	T20	6	28		
2 players tied at 5						

The 12 players with the most Shutouts					
Name	Tm	Lg	SHO	GS	
LAMET, D.	EB	T20	6	22	
DOBNAK, R.	AR	T20	4	19	
BAUER, T.	MI	T20	4	24	
WHEELER, Z.	ID	T20	4	25	
8 players tied at 3					

2 players tied at 5

The 12 players with the longest Winning Streak Current					
Name	Tm	Lg	w	GS	
SOROKA, M.	EA	T20	6	6	
FRIED, M.	FR	T20	6	22	
PONCE, C.	HA	T20	5	6	
ARRIETA, J.	EA	T20	4	7	
CEASE, D.	BR	T20	4	7	
GIBSON, K.	WA	T20	4	21	
LOPEZ, J.	SS	T20	4	22	
GONZALES, M.	NE	T20	4	23	
WHEELER, Z.	ID	T20	4	25	
3 players tied at 3					

The 12 players with the longest No Wins Streak Current					
Name	Tm	Lg	NoW	GS	
OVIEDO, J.	MI	T20	13	13	
YNOA, H.	НО	T20	11	19	
TOUSSAINT, T.	HH	T20	10	13	
DUNN, J.	NE	T20	8	18	
EOVALDI, N.	EB	T20	8	19	
ANDERSON, B.	RO	T20	8	24	
SENZATELA, A.	BR	T20	8	27	
5 players tied at 7					

The 10 players with the least Offensive Support Per 9 Innings					
Name	Tm	Lg	SUP/9	IP-s	
DARVISH, Y.	FF	T20	2.5	188.0	
MAY, D.	SS	T20	2.9	140.0	
LESTER, J.	NE	T20	2.9	142.0	
SANCHEZ, A.	НО	T20	3.0	143.2	
deGROM, J.	MI	T20	3.0	171.1	
EFLIN, Z.	MI	T20	3.2	136.1	
DAVIES, Z.	WA	T20	3.4	177.2	
VOTH, A.	НО	T20	3.5	143.1	
BUNDY, D.	SI	T20	3.6	166.2	
BIEBER, S.	BT	T20	3.6	194.0	

The 11 players with the most Strikeouts				
Name	Tm	Lg	SO	IP
BIEBER, S.	BT	T20	219	196.0
NOLA, A.	LI	T20	215	179.1
DARVISH, Y.	FF	T20	210	188.0
deGROM, J.	MI	T20	208	171.1
SCHERZER, M.	EB	T20	201	177.2
BAUER, T.	MI	T20	198	179.1
COLE, G.	BB	T20	191	172.0
CASTILLO, L.	HI	T20	190	175.0
GIOLITO, L.	BR	T20	188	153.0
2 players tied at 187				

The 10 players with the most Offensive Support Per 9 Innings				
Name	Tm	Lg	SUP/9	IP-s
FRIED, M.	FR	T20	6.8	147.0
LOPEZ, P.	BB	T20	6.6	145.2
GONZALES, M.	NE	T20	6.2	168.2
HENDRICKS, K.	FF	T20	6.0	201.1
TURNBULL, S.	ID	T20	5.9	145.2
CASTILLO, L.	HI	T20	5.7	175.0
GALLEN, Z.	WC	T20	5.6	168.1
KERSHAW, C.	FR	T20	5.5	144.2
WAINWRIGHT, A.	BR	T20	5.2	158.2
WHEELER, Z.	ID	T20	5.2	185.0

The 10 players with the highest Strikeouts Per 9 Innings, Starting				
Name	Tm	Lg	SO/9-s	IP-s
BURNES, C.	WA	T20	11.5	142.2
GIOLITO, L.	BR	T20	11.1	153.0
deGROM, J.	MI	T20	10.9	171.1
NOLA, A.	LI	T20	10.9	177.1
MAEDA, K.	FF	T20	10.8	143.0
SCHERZER, M.	EB	T20	10.2	177.2
BIEBER, S.	BT	T20	10.1	194.0
DARVISH, Y.	FF	T20	10.1	188.0
COLE, G.	BB	T20	10.0	172.0
BAUER, T.	МІ	T20	9.9	179.1

The 10 players with the lowest Baserunners Per 9 Innings, Starting				
Name	Tm	Lg	BR/9-s	IP-s
BASSITT, C.	WA	T20	6.8	162.1
BAUER, T.	MI	T20	6.9	179.1
LAMET, D.	EB	T20	7.0	174.2
KERSHAW, C.	FR	T20	7.0	144.2
BIEBER, S.	BT	T20	7.5	194.0
KEUCHEL, D.	ID	T20	8.3	166.1
DAVIES, Z.	WA	T20	8.4	177.2
WHEELER, Z.	ID	T20	8.4	185.0
FRIED, M.	FR	T20	8.4	147.0
BURNES, C.	WA	T20	8.5	142.2

lowe	The 10 players st Hits Per 9 In		ng	
Name	Tm	Lg	H/9-s	IP-s
FRIED, M.	FR	T20	4.2	147.0
BAUER, T.	MI	T20	4.3	179.1
LAMET, D.	EB	T20	4.4	174.2
BASSITT, C.	WA	T20	4.5	162.1
BIEBER, S.	BT	T20	5.1	194.0
BURNES, C.	WA	T20	5.4	142.2
KERSHAW, C.	FR	T20	5.5	144.2
KEUCHEL, D.	ID	T20	5.5	166.1
DAVIES, Z.	WA	T20	5.7	177.2
DARVISH, Y.	FF	T20	5.9	188.0

The 10 players with the highest Baserunners Per 9 Innings, Starting				
Name	Tm	Lg	<b>BR/9-s</b>	IP-s
SANCHEZ, A.	НО	T20	15.3	143.2
LESTER, J.	NE	T20	14.5	142.0
MARQUEZ, G.	GU	T20	14.0	168.0
VOTH, A.	HO	T20	13.9	143.1
EFLIN, Z.	MI	T20	13.3	136.1
CIVALE, A.	BT	T20	13.3	147.1
FREELAND, K.	EB	T20	13.2	134.0
SINGER, B.	MR	T20	13.0	150.0
LUZARDO, J.	HA	T20	12.7	149.0
BERRIOS, J.	NE	T20	12.5	153.0

The 10 players with the highest Hits Per 9 Innings, Starting				
Name	Tm	Lg	H/9-s	IP-s
SANCHEZ, A.	НО	T20	11.7	143.2
LESTER, J.	NE	T20	11.3	142.0
VOTH, A.	HO	T20	11.2	143.1
EFLIN, Z.	MI	T20	10.7	136.1
CIVALE, A.	BT	T20	10.6	147.1
MARQUEZ, G.	GU	T20	10.6	168.0
LUZARDO, J.	HA	T20	9.7	149.0
SINGER, B.	MR	T20	9.5	150.0
FREELAND, K.	EB	T20	9.4	134.0
FIERS, M.	EA	T20	8.6	136.1

	he 10 players Valks Per 9 l		rting	
Name	Tm	Lg	BB/9-s	IP-s
KERSHAW, C.	FR	T20	1.3	144.2
GONZALES, M.	NE	T20	1.8	168.2
HENDRICKS, K.	FF	T20	1.9	201.1
SCHERZER, M.	EB	T20	1.9	177.2
BASSITT, C.	WA	T20	2.1	162.1
MAEDA, K.	FF	T20	2.1	143.0
WHEELER, Z.	ID	T20	2.2	185.0
BIEBER, S.	BT	T20	2.2	194.0
BAUER, T.	MI	T20	2.4	179.1
CIVALE, A.	BT	T20	2.4	147.1

The 10 players with the lowest Home Runs Per 9 Innings, Starting				
Name	Tm	Lg	HR/9-s	IP-s
BUNDY, D.	SI	T20	.59	166.2
BAUER, T.	MI	T20	.65	179.1
VALDEZ, F.	SS	T20	.70	168.1
KERSHAW, C.	FR	T20	.81	144.2
LAMET, D.	EB	T20	.82	174.2
DARVISH, Y.	FF	T20	.86	188.0
BASSITT, C.	WA	T20	.89	162.1
HENDRICKS, K.	FF	T20	.89	201.1
LUZARDO, J.	HA	T20	.91	149.0
GAUSMAN, K.	HA	T20	.94	144.0

The 10 players with the highest Walks Per 9 Innings, Starting				
Name	Tm	Lg	BB/9-s	IP-s
CARRASCO, C.	RO	T20	4.1	174.0
GALLEN, Z.	WC	T20	4.0	168.1
FRIED, M.	FR	T20	3.8	147.0
BERRIOS, J.	NE	T20	3.7	153.0
CASTILLO, L.	HI	T20	3.7	175.0
TURNBULL, S.	ID	T20	3.5	145.2
MARQUEZ, G.	GU	T20	3.4	168.0
FREELAND, K.	EB	T20	3.4	134.0
GIOLITO, L.	BR	T20	3.4	153.0
SANCHEZ, A.	HO	T20	3.2	143.2

The 10 players with the highest Home Runs Per 9 Innings, Starting				
Name	Tm	Lg	HR/9-s	IP-s
LYNN, L.	WC	T20	1.86	183.2
VOTH, A.	HO	T20	1.76	143.1
SENZATELA, A.	BR	T20	1.66	151.2
LESTER, J.	NE	T20	1.65	142.0
GIOLITO, L.	BR	T20	1.65	153.0
MAEDA, K.	FF	T20	1.57	143.0
SINGER, B.	MR	T20	1.56	150.0
MARQUEZ, G.	GU	T20	1.55	168.0
CIVALE, A.	BT	T20	1.53	147.1
EFLIN, Z.	MI	T20	1.52	136.1



The 11 players with the most Saves				
Name	Tm	Lg	SV	SOPP
COLOME, A.	ID	T20	38	84.4
GARCIA, J.	FR	T20	36	90.0
WILLIAMS, D.	WA	T20	28	90.3
HENDRIKS, L.	BB	T20	28	77.8
MINTER, A.	ES	T20	27	87.1
ROMANO, J.	SI	T20	24	96.0
ANDERSON, N.	EA	T20	24	88.9
JEFFRESS, J.	MR	T20	23	82.1
GARCIA, Y.	WC	T20	22	84.6
2 players tied at 18				

2 players tied at 18

The 10 players with the lowest Earned Run Average, Relieving					
Name	Tm	Lg	ERA-r	IP-r	
COLOME, A.	ID	T20	.94	57.2	
WENDELKEN, J.	WC	T20	1.09	57.2	
ROSENTHAL, T.	BB	T20	1.17	54.0	
POMERANZ, D.	FF	T20	1.23	44.0	
HENDRIKS, L.	BB	T20	1.43	56.2	
SCOTT, T.	ES	T20	1.50	54.0	
BLEIER, R.	HA	T20	1.61	44.2	
GARCIA, J.	FR	T20	1.61	44.2	
SCRUBB, A.	EA	T20	1.69	48.0	
MINTER, A.	ES	T20	1.79	55.1	

The 10 players with the highest Save Opportunity Percentage				
Name	Tm	Lg	SOPP	SOP
ROMANO, J.	SI	T20	96.0	25
WILLIAMS, D.	WA	T20	90.3	31
GARCIA, J.	FR	T20	90.0	40
ANDERSON, N.	EA	T20	88.9	27
MINTER, A.	ES	T20	87.1	31
GARCIA, Y.	WC	T20	84.6	26
COLOME, A.	ID	T20	84.4	45
JEFFRESS, J.	MR	T20	82.1	28
BLEIER, R.	HA	T20	81.8	22
HENDRIKS, L.	BB	<b>T</b> 20	77.8	36

The 10 players with the most Earned Runs Prevented, Relieving				
Name	Tm	Lg	ERPT-r	IP-r
COLOME, A.	ID	T20	20.3	57.2
WENDELKEN, J.	WC	T20	19.3	57.2
ROSENTHAL, T.	BB	T20	17.6	54.0
HENDRIKS, L.	BB	T20	16.9	56.2
ALCALA, J.	NE	T20	16.2	64.0
SCOTT, T.	ES	T20	15.6	54.0
MINTER, A.	ES	T20	14.2	55.1
POMERANZ, D.	FF	T20	14.1	44.0
ALMONTE, Y.	WC	T20	13.9	63.1
PETIT, Y.	MR	T20	13.9	56.2

#### 🗳 🖬 🗧 🖬 🔟

The 10 players with the most Innings Pitched, Relieving				
Name	Tm	Lg	IP-r	GIR
GARCIA, R.	НО	T20	76.2	43
BETANCES, D.	HH	T20	76.1	36
VALDEZ, P.	EA	T20	70.1	60
DOOLITTLE, S.	HH	T20	69.2	33
HOLLAND, G.	ID	T20	69.1	57
HERNANDEZ, J.	AR	T20	67.1	62
PENA, F.	NE	T20	66.2	35
KNEBEL, C.	но	T20	65.0	53
ALCALA, J.	NE	T20	64.0	33
DAYTON, G.	BR	T20	64.0	46

The 13 players with the most Games in Relief					
Name	Tm	Lg	GIR	IP-r	
HERNANDEZ, J.	AR	T20	62	67.1	
VALDEZ, P.	EA	T20	60	70.1	
HOLLAND, G.	ID	T20	57	69.1	
DOLIS, R.	RO	T20	57	63.2	
GREENE, S.	EA	T20	57	57.1	
CISNERO, J.	EA	T20	56	58.2	
FINNEGAN, K.	BB	T20	56	56.1	
SCOTT, T.	ES	T20	56	54.0	
CRICHTON, S.	FF	T20	55	61.0	
4 players tied at 53					

The 10 players with the most Relief Points				
Name	Tm	Lg	RPT	GIR
GARCIA, J.	FR	T20	104	51
COLOME, A.	ID	T20	102	53
WILLIAMS, D.	WA	T20	84	45
HENDRIKS, L.	BB	T20	78	51
MINTER, A.	ES	T20	75	50
ROMANO, J.	SI	T20	74	38
ANDERSON, N.	EA	T20	68	38
GARCIA, Y.	WC	T20	68	38
JEFFRESS, J.	MR	T20	55	38
BLEIER, R.	HA	T20	50	40

The 11 players with the most Games Finished				
Name	Tm	Lg	GF	GIR
GARCIA, J.	FR	T20	45	51
COLOME, A.	ID	T20	44	53
WILLIAMS, D.	WA	T20	38	45
HAND, B.	GU	T20	36	48
MINTER, A.	ES	T20	35	50
HENDRIKS, L.	BB	T20	35	51
ROMANO, J.	SI	T20	34	38
JEFFRESS, J.	MR	T20	33	38
TREINEN, B.	SS	T20	33	51
2 players tied at 32				

#### 🖻 🖬 🗟 🖻 🗊

The 11 players with the most Inherited Runners					
Name	Tm	Lg	IR	GIR	
RODRIGUEZ, R.	ES	T20	50	51	
ROGERS, T.	MI	T20	47	53	
SUERO, W.	GU	T20	43	53	
GARCIA, R.	НО	T20	41	43	
FINNEGAN, K.	BB	T20	38	56	
MELANCON, M.	BR	T20	36	42	
HENDRIKS, L.	BB	T20	35	51	
TREINEN, B.	SS	T20	35	51	
HERNANDEZ, J.	AR	T20	35	62	
2 players tied at 33					

2 players tied at 33

The 11 players with the most Strikeouts, Relieving					
Name	Tm	Lg	SO-r	IP-r	
PENA, F.	NE	T20	79	66.2	
KARINCHAK, J.	LI	T20	78	59.1	
TOMLIN, J.	NE	T20	73	62.0	
DOLIS, R.	RO	T20	73	63.2	
GARCIA, R.	но	T20	72	76.2	
DIEKMAN, J.	RO	T20	71	51.2	
BETANCES, D.	HH	T20	71	76.1	
JANSEN, K.	HH	T20	70	59.1	
VALDEZ, P.	EA	T20	67	70.1	
2 players tied at 65					

The 10 players with the lowest Inherited Runners Scored Percentage				
Name	Tm	Lg	IRSP	IR
QUANTRILL, C.	LI	T20	4.0	25
PEREZ, O.	RO	T20	11.1	27
SPRINGS, J.	SS	T20	13.6	22
HUNTER, T.	AR	T20	14.3	28
RODRIGUEZ, J.	BB	T20	14.3	21
DETWILER, R.	EA	T20	14.8	27
SCOTT, T.	ES	T20	14.8	27
LOAISIGA, J.	EB	T20	16.0	25
MELANCON, M.	BR	T20	16.7	36
CRICHTON, S.	FF	T20	16.7	30

The 10 players with the highest Strikeouts Per 9 Innings, Relieving				
Name	Tm	Lg	SO/9-r	IP-r
DIEKMAN, J.	RO	T20	12.4	51.2
KARINCHAK, J.	LI	T20	11.8	59.1
SOTO, G.	MI	T20	11.5	46.0
RAINEY, T.	LI	T20	11.5	47.0
OTTAVINO, A.	AR	T20	11.4	48.1
DIAZ, E.	EB	T20	11.2	49.0
RODRIGUEZ, R.	ES	T20	11.0	50.0
POMERANZ, D.	FF	T20	10.8	44.0
ROSENTHAL, T.	BB	T20	10.8	54.0
BARNES, M.	SI	T20	10.7	47.0

The 10 players with the lowest Baserunners Per 9 Innings, Relieving					
Name	Tm	Lg	BR/9-r	IP-r	
HEUER, C.	BR	T20	5.9	55.0	
QUANTRILL, C.	LI	T20	6.0	43.2	
O'DAY, D.	FF	T20	6.1	44.1	
HENDRIKS, L.	BB	T20	6.7	56.2	
DETWILER, R.	EA	T20	6.7	45.2	
COLOME, A.	ID	T20	6.9	57.2	
ROSENTHAL, T.	BB	T20	7.2	54.0	
PETIT, Y.	MR	T20	7.3	56.2	
PEREZ, O.	RO	T20	7.4	49.2	
BLEIER, R.	HA	T20	7.5	44.2	

	e 10 players its Per 9 Inn	s with the lings, Relievi	ing	
Name	Tm	Lg	H/9-r	IP-r
O'DAY, D.	FF	T20	3.0	44.1
HEUER, C.	BR	T20	3.1	55.0
COLOME, A.	ID	T20	3.4	57.2
SCRUBB, A.	EA	T20	3.6	48.0
ROSENTHAL, T.	BB	T20	3.8	54.0
WILLIAMS, D.	WA	T20	3.9	46.0
JEFFRESS, J.	MR	T20	4.2	45.0
MINTER, A.	ES	T20	4.2	55.1
BLEIER, R.	HA	T20	4.2	44.2
QUANTRILL, C.	Ц	T20	4.3	43.2

The 10 players with the highest Baserunners Per 9 Innings, Relieving				
Name	Tm	Lg	BR/9-r	IP-r
KNEBEL, C.	НО	T20	20.8	65.0
BETANCES, D.	нн	T20	19.6	76.1
PAGAN, E.	GU	T20	19.5	47.0
WIDENER, T.	SI	T20	17.7	45.2
KAY, A.	SS	T20	17.3	59.2
SOTO, G.	MI	T20	17.2	46.0
NELSON, N.	НО	T20	15.9	52.2
OTTAVINO, A.	AR	T20	15.8	48.1
ALEXANDER, T.	HO	T20	15.6	54.1
ROGERS, T.	МІ	T20	15.0	56.1

The 10 players with the highest Hits Per 9 Innings, Relieving				
Name	Tm	Lg	H/9-r	IP-r
KNEBEL, C.	НО	T20	15.1	65.0
BETANCES, D.	HH	T20	14.1	76.1
WIDENER, T.	SI	T20	12.8	45.2
ALEXANDER, T.	но	T20	12.6	54.1
OTTAVINO, A.	AR	T20	12.5	48.1
NELSON, N.	HO	T20	12.3	52.2
PAGAN, E.	GU	T20	12.3	47.0
GARCIA, R.	HO	T20	11.9	76.2
ROGERS, T.	MI	T20	11.5	56.1
KAY, A.	SS	T20	11.2	59.2

The 10 players with the lowest Walks Per 9 Innings, Relieving				
Name	Tm	Lg	BB/9-r	IP-r
QUANTRILL, C.	LI	T20	1.2	43.2
GREEN, C.	MR	T20	1.6	49.2
STRAHM, M.	FR	T20	1.6	49.1
MAYERS, M.	EB	T20	1.9	51.1
BEEKS, J.	ID	T20	1.9	51.0
BARAGAR, C.	NE	T20	1.9	46.1
BRADLEY, A.	BT	T20	2.0	45.1
MISIEWICZ, A.	AR	T20	2.0	49.2
PEREZ, O.	RO	T20	2.0	49.2
HENDRIKS, L.	BB	T20	2.1	56.2

The lowest Home	e 10 players Runs Per S		elieving	
Name	Tm	Lg	HR/9-r	IP-r
WORKMAN, B.	RO	T20	.20	44.1
POMERANZ, D.	FF	T20	.20	44.0
COLOME, A.	ID	T20	.31	57.2
SCOTT, T.	ES	T20	.33	54.0
GARCIA, J.	FR	T20	.40	44.2
ROSENTHAL, T.	BB	T20	.50	54.0
MATZEK, T.	WA	T20	.51	52.2
PEREZ, O.	RO	T20	.54	49.2
STAMMEN, C.	BT	T20	.55	49.0
WILLIAMS, D.	WA	T20	.59	46.0

The 10 players with the highest Walks Per 9 Innings, Relieving				
Name	Tm	Lg	BB/9-r	IP-r
SOTO, G.	MI	T20	8.4	46.0
KARINCHAK, J.	LI	T20	7.6	59.1
PAGAN, E.	GU	T20	7.5	47.0
JOHNSON, P.	RO	T20	7.0	43.2
KAY, A.	SS	T20	6.6	59.2
SCRUBB, A.	EA	T20	6.2	48.0
BETANCES, D.	HH	T20	6.0	76.1
KNEBEL, C.	но	T20	5.8	65.0
CABRERA, G.	BR	T20	5.4	45.1
DOLIS, R.	RO	T20	5.1	63.2

Th highest Hom	ie 10 player: e Runs Per		Relieving	
Name	Tm	Lg	HR/9-r	IP-r
KNEBEL, C.	НО	T20	3.18	65.0
PAGAN, E.	GU	T20	2.87	47.0
ANTONE, T.	BR	T20	2.74	46.0
KINTZLER, B.	AR	T20	2.61	51.2
SUTER, B.	FF	T20	2.57	63.0
WIDENER, T.	SI	T20	2.56	45.2
BARAGAR, C.	NE	T20	2.33	46.1
DOOLITTLE, S.	HH	T20	2.20	69.2
SIMS, L.	WC	T20	2.03	44.1
JANSEN, K.	HH	T20	1.97	59.1



#### Select Reports Multi Options Window Help

#### 🛩 🖬 🖷 🗖 🗖

The 10 players with the highest Range at Second Base				
Name	Tm	Lg	RNG	INN
URIAS, L.	НН	T20	4.89	553.2
ODOR, R.	но	T20	4.75	547.1
SCHOOP, J.	SS	T20	4.73	616.2
SOLANO, D.	RO	T20	4.64	805.2
LeMAHIEU, D.	GU	T20	4.55	575.2
HERNANDEZ, E.	LI	T20	4.43	623.0
WONG, K.	AR	T20	4.40	860.2
DUBON, M.	NE	T20	4.38	588.1
HOERNER, N.	SI	T20	4.36	776.0
LOWE, B.	вт	T20	4.35	938.2

	The 10 players hest Range at			
Name	Tm	Lg	RNG	INN
KINER-FALEFA, I.	BR	T20	2.73	510.1
RENDON, A.	SI	T20	2.40	955.0
MILLER, B.	HI	T20	2.31	607.0
SUAREZ, E.	MR	T20	2.30	1029.2
CABRERA, A.	RO	T20	2.27	762.0
URSHELA, G.	ID	T20	2.26	784.1
MACHADO, M.	HH	T20	2.24	810.2
TORO, A.	НО	T20	2.18	809.0
CANDELARIO, J.	EA	T20	2.17	867.1
RAMIREZ, J.	wc	T20	2.15	1107.2
	The 10 players	s with the		

The 10 players with the highest Fielding Average at Second Base				
Name	Tm	Lg	FLD	INN
ALBERTO, H.	GU	T20	.996	541.2
HERNANDEZ, C.	BR	T20	.992	1045.1
FLETCHER, D.	FF	T20	.989	865.0
WONG, K.	AR	T20	.988	860.2
SCHOOP, J.	SS	T20	.988	616.2
KIPNIS, J.	WC	T20	.987	658.1
ODOR, R.	HO	T20	.986	547.1
DUBON, M.	NE	T20	.986	588.1
SEGURA, J.	BB	T20	.985	752.2
GALVIS, F.	FR	T20	.983	489.2

	The 10 players with the highest Fielding Average at Third Base				
NN	Name	Tm	Lg	FLD	INN
0.1	RENDON, A.	SI	T20	.988	955.0
5.0	KINER-FALEFA, I.	BR	T20	.987	510.1
7.0	BREGMAN, A.	FR	T20	.979	842.0
9.2	MACHADO, M.	HH	T20	.976	810.2
2.0	CHAPMAN, M.	SS	T20	.975	554.2
4.1	URSHELA, G.	ID	T20	.970	784.1
0.2	ARENADO, N.	BB	T20	.970	934.2
9.0	CABRERA, A.	RO	T20	.970	762.0
57.1	DONALDSON, J.	AR	T20	.964	498.0
07.2	RUIZ, R.	WA	T20	.961	817.0
		The 10 players	s with the		

#### 🖻 🖬 🗟 🖬 🔟

The 10 players with the highest Range at Shortstop				
Name	Tm	Lg	RNG	INN
TATIS, F.	НО	T20	4.99	1115.2
SWANSON, D.	EA	T20	4.78	972.1
ROSARIO, A.	ID	T20	4.75	540.1
BOGAERTS, X.	GU	T20	4.74	981.1
ANDERSON, T.	AR	T20	4.66	891.1
POLANCO, J.	SS	T20	4.61	1010.1
IGLESIAS, J.	WC	T20	4.60	621.2
BAEZ, J.	HH	T20	4.60	935.1
ADAMES, W.	HI	T20	4.53	944.1
CORREA, C.	BT	T20	4.52	891.0

The 10 players with the highest Range in Left Field					
Name	Tm	Lg	RNG	INN	
YELICH, C.	WA	T20	1.86	719.1	
CRUZ, N.	FR	T20	1.83	841.0	
FRAZIER, A.	MI	T20	1.75	581.0	
GROSSMAN, R.	FF	T20	1.75	762.2	
SMITH, D.	ID	T20	1.73	801.2	
PERALTA, D.	ES	T20	1.67	955.2	
OZUNA, M.	EA	T20	1.65	1137.2	
NIMMO, B.	RO	T20	1.64	614.0	
DICKERSON, C.	GU	T20	1.64	884.0	
OHTANI, S.	RO	T20	1.64	572.1	

The 10 players with the

The 10 players with the highest Fielding Average at Shortstop					
Name	Tm	Lg	FLD	INN	
CORREA, C.	BT	T20	.989	891.0	
SWANSON, D.	EA	T20	.987	972.1	
BAEZ, J.	HH	T20	.986	935.1	
ADAMES, W.	HI	T20	.985	944.1	
STORY, T.	MR	T20	.985	1170.1	
IGLESIAS, J.	WC	T20	.985	621.2	
CRAWFORD, J.	MI	T20	.984	556.2	
TATIS, F.	НО	T20	.983	1115.2	
LINDOR, F.	ES	T20	.982	1192.2	
AHMED, N.	HA	T20	.976	981.1	

The 10 players with the highest Fielding Average in Left Field					
Name	Tm	Lg	FLD	INN	
GROSSMAN, R.	FF	T20	.987	762.2	
PERALTA, D.	ES	T20	.983	955.2	
NIMMO, B.	RO	T20	.982	614.0	
YELICH, C.	WA	T20	.980	719.1	
JIMENEZ, E.	SI	T20	.980	859.1	
BRANTLEY, M.	BB	T20	.979	777.0	
PHAM, T.	BT	T20	.977	499.2	
OZUNA, M.	EA	T20	.967	1137.2	
DICKERSON, C.	GU	T20	.958	884.0	
FRAZIER, A.	MI	T20	.958	581.0	
			- 40 MAR 2012 DAYS		

The 10 players with the

#### 🖻 🖬 🗟 🗄 🔟

The 10 players with the highest Range in Center Field						
Name	Tm	Lg	RNG	INN		
SPRINGER, G.	FR	T20	3.30	748.0		
LEWIS, K.	WC	T20	3.24	746.2		
MARTE, S.	BB	T20	3.18	766.2		
HICKS, A.	LI	T20	3.14	535.1		
MERRIFIELD, W.	WA	T20	3.13	1151.1		
McNEIL, J.	MR	T20	3.05	751.1		
BLACKMON, C.	ID	T20	3.03	1075.1		
BRADLEY, J.	ES	T20	2.97	957.2		
SCHWARBER, K.	GU	T20	2.94	704.2		
ACUNA, R.	HI	T20	2.91	789.0		

The 10 players with the highest Range in Right Field					
Name	Tm	Lg	RNG	INN	
AQUINO, A.	WC	T20	2.11	624.0	
JUDGE, A.	EA	T20	2.02	507.1	
HAMILTON, B.	AR	T20	2.01	662.2	
REYES, V.	WA	T20	1.91	753.2	
ROSARIO, E.	FR	T20	1.90	849.2	
ROBERT, L.	SS	T20	1.87	629.0	
CONFORTO, M.	ES	T20	1.83	996.2	
BETTS, M.	MR	T20	1.83	938.0	
YASTRZEMSKI, M.	BR	T20	1.81	625.0	
HARPER, B.	RO	T20	1.80	1099.1	

The 10 players with the highest Fielding Average in Center Field					
Name	Tm	Lg	FLD	INN	
LEWIS, K.	WC	T20	1.000	746.2	
BLACKMON, C.	ID	T20	.997	1075.1	
BRADLEY, J.	ES	T20	.997	957.2	
GRISHAM, T.	EA	T20	.997	1077.2	
POLLOCK, A.	RO	T20	.996	898.1	
MARTE, S.	BB	T20	.996	766.2	
DUVALL, A.	BR	T20	.996	795.1	
ACUNA, R.	HI	T20	.996	789.0	
HICKS, A.	LI	T20	.995	535.1	
PILLAR, K.	НО	T20	.994	601.0	

The 10 players with the highest Fielding Average in Right Field					
Name	Tm	Lg	FLD	INN	
CALHOUN, K.	EA	T20	1.000	540.0	
VERDUGO, A.	SI	T20	.994	777.0	
HAMILTON, B.	AR	T20	.993	662.2	
ROBERT, L.	SS	T20	.992	629.0	
AQUINO, A.	WC	T20	.986	624.0	
KEPLER, M.	EB	T20	.984	651.0	
TROUT, M.	HI	T20	.983	633.0	
JUDGE, A.	EA	T20	.983	507.1	
POLANCO, G.	HA	T20	.982	561.2	
HARPER, B.	RO	T20	.982	1099.1	

The 10 players with the highest Fielding Average at First Base					
Name	Tm	Lg	FLD	INN	
FREEMAN, F.	WC	T20	1.000	1165.0	
BELT, B.	WA	T20	1.000	504.2	
ABREU, J.	ID	T20	.999	1178.1	
WHITE, E.	SS	T20	.999	906.1	
RIZZO, A.	BT	T20	.999	820.2	
MORELAND, M.	GU	T20	.998	729.0	
TELLEZ, R.	RO	T20	.998	505.1	
GOLDSCHMIDT, P.	BB	T20	.997	988.1	
HOSMER, E.	FR	T20	.996	585.1	
VOTTO, J.	EB	T20	.996	884.2	

		s with the erage at Pitc	her	
Name 12 players tied at 1.000	Tm	<u>Lg</u>	FLD	INN

The 10 players with the highest Fielding Average at Catcher			The 10 players with the lowest Opposition Stolen Base Average at Catcher						
Name	Tm	Lg	FLD	INN	Name	Tm	Lg	OSBA	INN
REALMUTO, J.	ES	T20	.999	915.2	PEREZ, R.	BB	T20	.122	588.1
PEREZ, R.	BB	T20	.999	588.1	GRANDAL, Y.	WC	T20	.170	898.0
WOLTERS, T.	BT	T20	.999	573.2	CONTRERAS, W.	LI	T20	.244	664.0
BARNHART, T.	MI	T20	.997	588.1	MATHIS, J.	AR	T20	.266	508.1
PEREZ, S.	FR	T20	.997	605.2	McGUIRE, R.	НО	T20	.279	934.0
GRANDAL, Y.	WC	T20	.997	898.0	VAZQUEZ, C.	GU	T20	.322	726.2
MATHIS, J.	AR	T20	.997	508.1	PEREZ, M.	SI	T20	.326	774.0
PEREZ, M.	SI	T20	.997	774.0	BARNHART, T.	MI	T20	.337	588.1
CASALI, C.	RO	T20	.997	499.2	PEREZ, S.	FR	T20	.357	605.2
MALDONADO, M.	. HI	T20	.996	725.2	CARATINI, V.	BR	T20	.359	652.1



Pitcher – Framber Valdez of Scranton fielded 34 chances perfectly to win the Award. Catcher – Roberto Perez of Beacon had 19 of 20 possible votes to win the Gold Glove. First Base – Freddie Freeman (West Coast) played errorless ball to win the Gold Glove. Second Base – Jonathan Schoop of Scranton had 14 votes to win his 2<sup>nd</sup> straight honor. Third Base – Isiah Kiner-Falefa (Bradenton) and Anthony Rendon (Silver Spring) each


had 19 votes to win Gold Gloves at the hot corner. Shortstop – Dansby Swanson of Eastport won the glove with an 18 point total. Left Field – Robbie Grossman (Fargo) and Christian Yelich (Scranton) had 17 votes each. Center Field – Kyle Lewis of West Coast won the glove with 19 votes. Bight Field – Aristedes Aquino (West Coast) and Billy Hamilton (Arlington) each had

Right Field – Aristedes Aquino (West Coast) and Billy Hamilton (Arlington) each had 16 votes to earn the Gold Glove.











## streaks

	The 14 player jest Hitting St	treak Current			
Name	Tm	Lg	G	PA	Name
TURNER, T.	SI	T20	17	591	LeMAHIEU, D.
ANDERSON, T.	AR	T20	11	457	MACHADO, M.
MORELAND, M.	GU	T20	10	354	TATIS, F.
TAPIA, R.	HA	T20	9	455	TURNER, T.
UPTON, J.	HH	T20	7	194	FLORES, W.
La STELLA, T.	FR	T20	7	267	REYES, F.
TAYLOR, C.	SI	T20	7	439	HARPER, B.
SPRINGER, G.	FR	T20	7	466	BOHM, A.
OZUNA, M.	EA	T20	7	585	FREEMAN, F.
5 players tied at 6					9 players tied at 14

The 63 players with the longest Doubles Streak Current					
Name	Tm	Lg	G	PA	
MERRIFIELD, W.	WA	T20	3	580	
HECHAVARRIA, A.	BB	T20	2	163	
CALHOUN, W.	HO	T20	2	196	
SMITH, D.	ID	T20	2	420	
MARTINEZ, J.	NE	T20	2	462	
FLORES, W.	ID	T20	2	472	
PERALTA, D.	ES	T20	2	486	
YELICH, C.	WA	T20	2	489	
55 players tied at 1					

	e 779 player st Triples St	rs with the treak Current		
Name	Tm	Lg	G	PA
ESHELMAN, T.			1	3
MONTAS, F.	BB	T20	1	52
CANHA, M.	FR	T20	1	326
MILLER, B.	HI	T20	1	330
HAMPSON, G.	EB	T20	1	407
SPRINGER, G.	FR	T20	1	466
BLACKMON, C.	ID	T20	1	543
RAMIREZ, J.	WC	T20	1	564
771 players tied at 0				

HH

T20

The 56

longest Hom

Name

DIAZ, E.

TURNER, T.

ROSARIO, E.

AROZARENA, R.

CABRERA, A.

ANDERSON, T. DEVERS, R. ALONSO, P.

47 players tied at 1

SEAGER, C.

PA	Name	Tm	Lg	G	PA
3	12 players tied at 2				
52					
326					
330					
407					
466					
543					
564					
		he 21 players	with the		

The 18 players with the longest Hitting Streak Season

Lg

T20

T20

T20

T20

T20

T20

T20

T20

T20

Lg

T20

T20

T20

T20

T20

Tm

GU

HH

но

SI

ID

нн

RO

HA

WC

Tm

FF

WC

WC

HI

BB

The 12 players with the longest Triples Streak Season

The 23 players with the longest Doubles Streak Season G

25

18

17

17

16

16

16

15

15

G

5

5

5

5

5

G

7

6

6

5

5

5

PA

95

123

315

330

518

	s with the Streak Curren	t			The 21 players at Home Run		son
Tm	Lg	G	PA	Name	Tm	Lg	
SI	T20	5	591	FREEMAN, F.	WC	T20	1.0
FR	T20	3	408	FRAZIER, C.	HI	T20	
HI	T20	2	112	CALHOUN, K.	EA	T20	
MR	T20	2	193	SCHWARBER, K.	GU	T20	
RO	T20	2	414	SUAREZ, E.	MR	T20	
LI	T20	2	453	TURNER, T.	SI	T20	
AR	T20	2	457	15 players tied at 4			
GU	T20	2	462				

536

2

Name

DIAZ, A.

IGLESIAS, J.

MILLER, B.

STEVENSON, A.

GOLDSCHMIDT, P.

18 players tied at 4

		The 10 players t Extra Base H		ent	
PA	Name	Tm	Lg	G	PA
446	TURNER, T.	SI	T20	6	591
421	HOSKINS, R.	AR	T20	3	242
556	GARDNER, B.	HI	T20	3	274
591	ROSARIO, E.	FR	T20	3	408
472	ANDERSON, T.	AR	T20	3	457
525	SPRINGER, G.	FR	T20	3	466
546	MYERS, W.	SS	T20	3	494
406	GUERRERO, V.	НО	T20	3	513
602	ALONSO, P.	HH	T20	3	536
002	MERRIFIELD, W.	WA	T20	3	580

st Extra Base H	it Streak Seas	son	
Tm	Lg	G	PA
WC	T20	10	602
HH	T20	8	189
FR	T20	7	328
HA	T20	7	498
	Tm WC HH FR	Tm         Lg           WC         T20           HH         T20           FR         T20	WC T20 10 HH T20 8 FR T20 7

Name	Tm	Lg	G	PA
SOTO, J.	ID	T20	7	453
MONCADA, Y.	FF	T20	5	490
SMITH, W.	MR	T20	4	314
ANDERSON, I.	HH	T20	3	14
ROMINE, A.	EA	T20	3	157
WINKER, J.	HI	T20	3	397
STORY, T.	MR	T20	3	608

Name	Tm	Lg	G	PA
OZUNA, M.	EA	T20	8	585
BELT, B.	WA	T20	7	244
BERTI, J.	EA	T20	7	312
MALDONADO, M.	HI	T20	7	318
SEAGER, K.	BR	T20	7	333
SOTO, J.	ID	T20	7	453
GOLDSCHMIDT, P.	BB	T20	7	518
7 players tied at 6				

lon	gest On Base S	streak Curren	i.	
Name	Tm	Lg	G	PA
HARPER, B.	RO	T20	28	546
VERDUGO, A.	SI	T20	19	440
WONG, K.	AR	T20	18	448
TATIS, F.	HO	T20	18	556
TURNER, T.	SI	T20	17	591
ARRAEZ, L.	FR	T20	16	255
SOTO, J.	ID	T20	16	453
OZUNA, M.	EA	T20	16	585
HOSKINS, R.	AR	T20	14	242
HICKS, A.	Ц	T20	14	480

The 12 players with the longest On Base Streak Season							
Name	Tm	Lg	G	PA			
LeMAHIEU, D.	GU	T20	30	446			
CONFORTO, M.	ES	T20	30	539			
HARPER, B.	RO	T20	28	546			
SOTO, J.	ID	T20	26	453			
CRUZ, N.	FR	T20	26	457			
DICKERSON, C.	GU	T20	25	450			
BELLINGER, C.	SS	T20	25	481			
RENDON, A.	SI	T20	25	502			
OZUNA, M.	EA	T20	25	585			

	The 11 players est Hitless St	s with the reak Current			lo	The 10 player ngest Hitless St			
Name	Tm	Lg	G	PA	Name	Tm	Lg	G	PA
PA LUZARDO, J.	HA	T20	20	54	ALTUVE, J.	RO	T20	22	193
GARCIA, R.	HO	T20	15	18	LUZARDO, J.	HA	T20	20	54
65 HILL, R.	FR	T20	15	34	CASTRO, H.	BR	T20	19	136
97 YAMAMOTO, J.	SI	T20	12	23	McGUIRE, R.	но	T20	19	362
25 DAVIES, Z.	WA	T20	12	64	SHAW, T.	RO	T20	17	201
04 FLEMING, J.	FF	T20	11	24	MORAN, C.	HA	T20	17	207
91 MERCADO, O.	WC	T20	11	66	VALAIKA, P.	AR	T20	17	249
BEMBOOM, A.	BR	T20	11	89	WHEELER, Z.	ID	T20	16	73
GODLEY, Z.	HO	T20	10	24	FRAZIER, T.	WC	T20	16	105
2 players tied at 9					HEDGES, A.	SS	T20	16	128

The 10 players with the longest No Home Run Streak Current							
Name	Tm	Lg	G	PA			
HERNANDEZ, C.	BR	T20	124	564			
HOERNER, N.	SI	T20	101	364			
GIMENEZ, A.	LI	T20	91	294			
AKIYAMA, S.	LI	T20	84	330			
BART, J.	HH	T20	80	282			
MADRIGAL, N.	HI	T20	79	254			
GARCIA, G.	AR	T20	77	224			
TAPIA, R.	HA	T20	75	455			
KEMP, T.	MR	T20	74	248			
URIAS, L.	НН	T20	74	284			

t No Strike Ou	t Streak Curre	ent	
Tm	Lg	G	PA
FR	T20	19	267
AR	T20	17	52
MI	T20	9	49
NE	T20	9	81
LI	T20	8	15
AR	T20	8	38
SS	T20	8	76
WC	T20	8	105
GU	T20	8	446
	Tm FR AR MI NE LI AR SS WC	Tm         Lg           FR         T20           AR         T20           MI         T20           NE         T20           LI         T20           AR         T20           SS         T20           WC         T20	FR         T20         19           AR         T20         17           MI         T20         9           NE         T20         9           LI         T20         8           AR         T20         8           SS         T20         8           WC         T20         8

longest Stolen Base Streak Current										
Tm	Lg	SB	ASB							
HI	T20	22	22							
SS	T20	17	20							
BT	T20	16	16							
WC	T20	14	14							
RO	T20	14	22							
FF	T20	13	13							
AR	T20	12	15							
FF	T20	12	22							
	t Stolen Base Tm HI SS BT WC RO FF AR	Tm         Lg           HI         T20           SS         T20           BT         T20           WC         T20           RO         T20           FF         T20           AR         T20	Tm         Lg         SB           HI         T20         22           SS         T20         17           BT         T20         16           WC         T20         14           RO         T20         14           FF         T20         13           AR         T20         12							

	The 10 player No Home Ru		son		
Name	Tm	Lg	G	PA	Name
HERNANDEZ, C.	BR	T20	124	564	OVIEDO, J.
HOERNER, N.	SI	T20	101	364	DUNN, J.
NAYLOR, J.	нн	T20	92	220	JUNIS, J.
GIMENEZ, A.	LI	T20	91	294	PERALTA, F.
SOLAK, N.	HH	T20	86	449	WEAVER, L.
AKIYAMA, S.	LI	T20	84	330	HARVEY, M.
BART, J.	нн	T20	80	282	ANDERSON, I.
PANIK, J.	SI	T20	79	222	19 players tied at 2
MADRIGAL, N.	HI	T20	79	254	13 players lieu al 2
GARVER, M.	RO	T20	78	297	
	The 12 player	201.01			long

longest No Strike Out Streak Season									
Name	Tm	Lg	G	P					
La STELLA, T.	FR	T20	19	26					
ANDUJAR, M.	AR	T20	17	5					
NAYLOR, J.	нн	T20	17	22					
CRAWFORD, J.	MI	T20	16	32					
GARCIA, L.	WA	T20	15	15					
NEWMAN, K.	HO	T20	15	16					
ARENADO, N.	BB	T20	15	43					
TROMP, C.	HO	T20	14	12					
ARRAEZ, L.	FR	T20	13	25					
3 players tied at 12									

The 12 players with the longest Stolen Base Streak Season

Tm

HI

EA

RO

SS

BR

BT

SI

EA

HA

Name

ACUNA, R.

GRISHAM, T.

HARPER, B.

ROBERT, L.

VILLAR, J.

TURNER, T.

PHAM, T.

BERTI, J.

TAPIA, R.

3 players tied at 14

Lg T20

T20

T20

T20

T20

T20

T20

T20

T20

SB

22

21

19

17

17

16

16

16

15

GS 20 23 22 25 24 6 6 17 24
20
23
22
25
24
6
6
17
24
22

The 26 players with the longest Losing Streak Current

Tm

MI

NE

AR

SS

GU

HH

HH

Lg T20

T20

T20

T20

T20

T20

T20

GS 13

18

16

4

15

20

6

L

10

7

5

4

4

4

3

₩ **8** | <del>8</del> 8 0

The 14 players with the longest Losing Streak Season								
Name	Tm	Lg	L	GS				
OVIEDO, J.	MI	T20	10	13				
CASTELLANI, R.	AR	T20	7	17				
DUNN, J.	NE	T20	7	18				
HARVEY, M.	HH	T20	7	20				
PADDACK, C.	BT	T20	7	22				
LESTER, J.	NE	T20	7	24				
SKUBAL, T.	HH	T20	6	21				
7 players tied at 5								

The 11 players with the longest Quality Starts Streak Season										
Name	Tm	Lg	QS	GS						
BURNES, C.	WA	T20	17	20						
BAUER, T.	MI	T20	14	24						
KERSHAW, C.	FR	T20	14	24						
KEUCHEL, D.	ID	T20	12	22						
BASSITT, C.	WA	T20	10	23						
LAMET, D.	EB	T20	9	22						
LOPEZ, P.	BB	T20	9	24						
4 players tied at 8										

	The 12 players with the longest No Wins Streak Current										
	Name	Tm	Lg	NoW	GS						
ASB	OVIEDO, J.	MI	T20	13	13						
22	YNOA, H.	HO	T20	11	19						
60	TOUSSAINT, T.	HH	T20	10	13						
30	DUNN, J.	NE	T20	8	18						
20	EOVALDI, N.	EB	T20	8	19						
33	ANDERSON, B.	RO	T20	8	24						
16	SENZATELA, A.	BR	T20	8	27						
18 37	5 players tied at 7										

Name	Tm	Lg	NoW	GS
SANCHEZ, A.	HO	T20	20	25
OVIEDO, J.	MI	T20	13	13
LYLES, J.	MI	T20	13	16
FEDDE, E.	HA	T20	13	22
CASTILLO, L.	HI	T20	12	28
PEREZ, M.	EA	T20	11	16
YNOA, H.	HO	T20	11	19
HARVEY, M.	HH	T20	11	20
SANDOVAL, P.	SS	T20	11	21
ANDERSON, B.	RO	T20	11	24

	The 12 players					The 15 players				The 12 players est Shutout In		t			The 10 players longest Shutout in		on	
Name SOROKA, M. FRIED, M. PONCE, C. ARRIETA, J. CEASE, D.	Iongest Winning S Tm EA FR HA EA BR	treak Current 	W 6 5 4 4	GS 6 22 6 7 7	Name SNELL, B. LAMET, D. HENDRICKS, K. SOROKA, M. FRIED. M.	longest Winning S Tm EA EB FF EA FR	treak Season 	1. Sec.	Name	Tm BR HA WA HA ES	Lg T20 T20 T20 T20 T20 T20 T20	IP 23.0 13.0 13.0 13.0 12.0	GS 25 6 23 24 17	Name LAMET, D. QUANTRILL, C. DOBNAK, R. KERSHAW, C. DUFFY, D.	Tm EB Ll AR FR MR	Lg T20 T20 T20 T20 T20 T20	IP 29.0 26.0 26.0 26.0 25.0	GS 22 6 19 24 20
GIBSON, K. LOPEZ, J. GONZALES, M. WHEELER, Z. 3 players tied at 3	WA SS NE ID	T20 T20 T20 T20 T20	4 4 4 4	21 22 23 25	TURNBULL, S. KERSHAW, C. 8 players tied at 5	ID FR	T20 T20	6 2 6 2	MANAEA, S. GONZALES, M. PETERSON, D. 4 players tied at 10.0	HH NE BR	T20 T20 T20	11.0 11.0 10.2	16 23 19	NOLA, A. GAUSMAN, K. BAUER, T. GIOLITO, L. PONCE, C.	LI HA MI BR HA	T20 T20 T20 T20 T20 T20	24.0 23.0 23.0 23.0 22.0	26 21 24 25 6

27

0	1	ш	

The 13 players with the longest Saves Streak Current										
Name	Tm	Lg	SV	SOP						
GARCIA, Y.	WC	T20	17	26						
JEFFRESS, J.	MR	T20	13	28						
HENDRIKS, L.	BB	T20	11	36						
ROMANO, J.	SI	T20	10	25						
WILLIAMS, D.	WA	T20	9	31						
BLEIER, R.	HA	T20	7	22						
GARCIA, J.	FR	T20	7	40						
COLOME, A.	ID	T20	6	45						
PERALTA, W.	MI	T20	5	11						
4 players tied at 4										

т	The 12 players with the										
longest Errorless Games Streak Current											
Name	Tm	Lg	G	INN							
FREEMAN, F.	WC	T20	131	1165.0							
MARTE, S.	BB	T20	120	1052.2							
CALHOUN, K.	EA	T20	100	802.2							
REYNOLDS, B.	WC	T20	92	612.2							
TAPIA, R.	HA	T20	91	852.2							
FLETCHER, D.	FF	T20	88	919.0							
HAMILTON, B.	AR	T20	85	740.0							
GROSSMAN, R.	FF	T20	80	769.2							
GRISHAM, T.	EA	T20	78	1131.1							
3 players tied at 74											

The 40 players with the longest Error Games Streak Current										
Name	Tm	Lg	G	INN						
TORO, A.	HO	T20	3	824.1						
BOHM, A.	HA	T20	2	804.1						
McCUTCHEN, A.	NE	T20	2	963.2						
SUAREZ, E. 36 players tied at 1	MR	T20	2	1029.2						

The 11 players with the longest Saves Streak Season									
Name	Tm	Lg	SV	SOF					
MINTER, A.	ES	T20	19	31					
GARCIA, J.	FR	T20	18	40					
GARCIA, Y.	WC	T20	17	26					
ROMANO, J.	SI	T20	14	25					
JEFFRESS, J.	MR	T20	13	28					
COLOME, A.	ID	T20	12	45					
RAMIREZ, Y.	MI	T20	11	18					
ANDERSON, N.	EA	T20	11	27					
HENDRIKS, L.	BB	T20	11	36					

The 10 players with the longest Errorless Games Streak Season										
Name	Tm	Lg	G	INN						
FREEMAN, F.	WC	T20	131	1165.0						
MARTE, S.	BB	T20	120	1052.2						
LEWIS, K.	WC	T20	103	1012.2						
CALHOUN, K.	EA	T20	100	802.2						
BLACKMON, C.	ID	T20	95	1079.1						
WHITE, E.	SS	T20	94	906.1						
REYNOLDS, B.	WC	T20	92	612.2						
REALMUTO, J.	ES	T20	92	915.2						
TAPIA, R.	HA	T20	91	852.2						
FLETCHER, D.	FF	T20	88	919.0						

	The 17 player	s with the								
longest Error Games Streak Season										
Name	Tm	Lg	G	INN						
BOGAERTS, X.	GU	T20	4	981.1						
16 players tied at 3										



1.02 DM ILTCRA21 Taba Today MI 2020



1												NU		-			1 1 1
<b>U</b> -T	CBA21 - Tcba Toda	y ML2020	- 0 X	U-TCBA21 - Tcba	Today ML202		🕞 U-Т	CBA21 - Tcba Tod	ay ML20		X	U-TCBA21 - Tcba Today N	1L202 🗖 🔍	<b>U</b> -T	CBA21 - Tcba Today	ML20	
		ayers with the atters Faced			30 players with the		The 31 players with the most Doubles Allowed					The 60 players with the most Triples Allowed			The 34 players with the most Home Runs Allowed		
Rank	Name	Tm Lg	BF IP		nplete Games Perc									Rank	Name	Tm Lg	HR IP
1	HENDRICKS, K.	FF T20	808 201.1	Rank Name	Tm Lg	CGP CG	Rank		Tm Lg			ank Name Tr		- 1	LYNN, L.	WC T20	38 183.2
2	LYNN, L.	WC T20	777 183.2	1 LAMET, D. 2 GONZALES	EB T20		1	NOLA, A. MARQUEZ, G.	LI T20 GU T20			HOUSER, A. SS PEREZ, M. EA		<u> </u>	HARVEY, M.	нн т20	35 119.1
3	MARQUEZ, G.	GU T20	756 168.0	3 BIEBER, S.	M. NE 120 BT T20		3	LYNN, L.	WC T20	44 108		CORBIN, P. LI			TOUSSAINT, T.	HH T20	31 69.2
4	BIEBER, S.	BT T20	753 196.0	WHEELER,				DARVISH, Y.	FF T20			MARQUEZ, G. GL			BIEBER, S. MARQUEZ, G.	BT T20 GU T20	30 196.0 29 168.0
5	CASTILLO, L.	HI T20 LI T20	748 175.0 746 179.1	5 KEUCHEL,			5	VALDEZ, F.	SS T20			ROGERS, T. MI	T20 5 56.4	6	VOTH, A.	HO T20	28 143.1
0	NOLA, A. SCHERZER, M.	LI T20 EB T20	735 177.2	6 MAY, D.	SS T20	26.3 5	6	COLE, G.	BB T20		.0	GARCIA, R. HO			SENZATELA, A.	BR T20	28 151.2
8	WOODRUFF, B.	HI T20	734 178.0	7 BAUER, T.	MI T20		7	KEUCHEL, D.	ID T20			WOODFORD, J. SI			GIOLITO, L.	BR T20	28 153.0
9	DARVISH, Y.	FF T20	727 188.0	8 GIOLITO, L	BR T20		8	KELLER, B.	ID T20	36 133		KELLER, B. ID LOPEZ, P. BE			CARRASCO, C.	RO T20	28 174.0
10	CARRASCO, C.	RO T20	726 174.0	9 NOLA, A.	LI T20		9	MAY, D. SCHERZER, M.	SS T20 EB T20	35 140 35 177		LOPEZ, P. BE SINGER, B. MI			CASTILLO, L.	HI T20	28 175.0
11	WHEELER, Z.	ID T20	720 185.0	10 SCHERZER 11 WAINWRIG			11	CASTILLO, L.	EB T20 HI T20	35 177		LORENZEN, M. MI				AR T20	27 97.1
12	GALLEN, Z.	WC T20	700 168.1	12 HENDRICKS			12	EFLIN, Z.	MI T20			DOOLITTLE, S. H			WACHA, M.	HH T20	27 123.0
13	DAVIES, Z.	WA T20	698 179.2 1000 1000 1000 1000 1000 1000 1000 100	BERRIOS,			1.00	WOODRUFF, B.	HI T20	32 178		KELLY, M. FF			GALLEN, Z. GONZALES, M.	WC T20 NE T20	27 168.1 27 168.2
14 15	GONZALES, M. COLE, G.	NE T20 BB T20	693 168.2 691 172.0	LESTER, J.	NE T20		1000	WHEELER, Z.	ID T20	32 185		WOOD, A. AF	R T20 4 111.0		deGROM, J.	MI T20	27 108.2
15 16	deGROM, J.	MI T20	679 172.0 679 171.1	15 GAUSMAN,	К. НА Т20	14.3 3	15	BUNDY, D.	SI T20	31 166	.2	GRAY, S. FF			COLE, G.	BB T20	27 172.0
17	RYU, H.	ES T20	673 170.0	16 HEANEY, A				GALLEN, Z.	WC T20			LESTER, J. NE			SKUBAL, T.	НН Т20	26 121.2
18	VALDEZ, F.	SS T20	672 168.1	17 DAVIES, Z.	WA T20	20 20 20 20 20 20 20 20 20 20 20 20 20 2	10	BAUER, T.	MI T20			VOTH, A. HO GALLEN, Z. W			LESTER, J.	NE T20	26 142.0
10000	BAUER, T.	MI T20	672 179.1	EFLIN, Z. LUZARDO,	MI T20 J. HA T20		18 19	LESTER, J. SANCHEZ, S.	NE T20 HI T20	30 142 29 110		GONZALES, M. NE			SINGER, B.	MR T20	26 150.0
20	CIVALE, A.	BT T20	669 150.2	VALDEZ, F.			19	COBB, A.	LI T20				C T20 4 183.2		RYU, H.	ES T20	26 170.0
21	BERRIOS, J.	NE T20	<b>665</b> 153.0	21 deGROM, J				MINOR, M.	BT T20	29 131				21	NEWCOMB, S. CANNING, G.	HO T20 FF T20	25 96.2 25 99.0
22 23	SANCHEZ, A.	HO T20 MR T20	661 143.2 658 150.0	22 DARVISH, Y				CARRASCO, C.	RO T20	29 174				1	MAEDA, K.	FF T20	25 99.0
23	SINGER, B. LOPEZ, J.	MR T20 SS T20	657 141.2	23 WOODRUF		10.3 3		HENDRICKS, K.	FF T20	29 201					CIVALE, A.	BT T20	25 150.2
24	LAMET, D.	EB T20	657 174.2	24 FREELAND			24	PADDACK, C.	BT T20	28 134				25	DAVIES, Z.	WA T20	24 179.2
26	SENZATELA, A.	BR T20	656 151.2	25 TURNBULL				CIVALE, A.	BT T20					26	KNEBEL, C.	HO T20	23 65.0
27	LESTER, J.	NE T20	653 142.0	26 BASSITT, C			07	BERRIOS, J.	NE T20					L,	CLEVINGER, M.	ES T20	23 105.1
28	BUNDY, D.	SI T20	652 166.2	27 BUNDY, D. KERSHAW	SI T20 C. FR T20		27	WALKER, T. deGROM, J.	ES T20 MI T20	27 138 27 171		Tcba Today ML2020 - Pite		1	EFLIN, Z.	MI T20	23 136.1
29	WAINWRIGHT, A.		649 158.2	LOPEZ, P.	BB T20			BIEBER, S.	BT T20	27 196		TEDA TODAY IVIEZOZO - FIL			SANCHEZ, A. 5 players	HO T20	23 143.2
30	KEUCHEL, D.	ID T20	642 166.1	BMIL II					s tied at 26			The 61 players with the	^		5 players		
				<		>						most Wild Pitches			CBA21 - Tcba Today	MI 202	
		players with the tentional Walks		U-TCBA21 - Tcba	Today ML20					Rank	Name		WP IP		CDAL 1 - TCDU TOUUY	TYTLE VENT	
Rai		Tm Lq	IBB IP							1	WOOD	D, A. AR T20 NCES, D. HH T20	7 111.0 6 76.1			yers with the Batsmen	
1	HOLLAND, G.	ID T20	7 77.0		players with the					-	GREIN		6 115.0				
	ALEXANDER, T		7 83.0		nost Balks						EOVAL		6 117.2	Rank		Tm Lg	HB IP
3	KOLAREK, A.	FR T20	6 42.2	Rank Name		BK IP					LOPEZ		6 141.2	1	WOODRUFF, B.	HI T20	18 178.0
	HARRIS, W.	NE T20	6 51.2	1 CIVALE, A.	BT T20	2 150.2						QUEZ, G. GU T20	<b>6</b> 168.0	2	TURNBULL, S. GONZALES, M.	ID T20 NE T20	12 145.2 11 168.2
	GIVENS, M.	HA T20	6 52.2	2 BUTERA, D.	AR T20	1 5.2					deGRC		<b>6</b> 171.1	4	YARBROUGH, R.	BR T20	10 116.0
	FLORO, D.	FR T20 HO T20	6 58.0 6 58.2	MILONE, T.	GU T20 WC T20	1 23.2 1 33.2				8	FONT,		5 58.2	10.51	BRUBAKER, J.	GU T20	10 117.1
						33.Z											10 145.1
	FONT, W.			GARCIA, Y.		1 65.0						AKER, J. GU T20	5 117.1 5 140.2		HEANEY, A.	EB T20	
a	BETANCES, D.	HH T20	6 76.1	KNEBEL, C.	HO T20						MAY, D	D. SS T20	5 140.2	7	URQUIDY, J.	BT T20	9 67.2
9	BETANCES, D. MARTIN, B.	HH T20 HO T20	6 76.1 5 36.0			1 65.0 1 122.0 1 129.0				12	MAY, E	D. SS T20 ER, B. MR T20	5 140.2 5 150.0	7	URQUIDY, J. CANNING, G.	BT T20 FF T20	9 99.0
9	BETANCES, D.	HH T20	6 76.1	KNEBEL, C. CORBIN, P. JAVIER, C. SANCHEZ, A	HO T20 LI T20 SI T20 . HO T20	1 122.0 1 129.0 1 143.2				12	MAY, D SINGE MELLA KARIN	D. SS T20 ER, B. MR T20 A, K. RO T20 NCHAK, J. LI T20	5 140.2 5 150.0 4 27.1 4 59.1	7	URQUIDY, J. CANNING, G. PAXTON, J.	BT T20 FF T20 BB T20	9 99.0 9 104.2
9	BETANCES, D. MARTIN, B. BRITTON, Z. HAND, B. IGLESIAS, R.	HH T20 HO T20 ES T20 GU T20 HH T20	6 76.1 5 36.0 5 43.2 5 50.2 5 51.2	KNEBEL, C. CORBIN, P. JAVIER, C. SANCHEZ, A GAUSMAN, H	HO T20 LI T20 SI T20 . HO T20 L. HA T20	1 122.0 1 129.0 1 143.2 1 144.0				12	MAY, E SINGE MELLA KARIN CRICH	D.         SS         T20           ER, B.         MR         T20           A, K.         RO         T20           NCHAK, J.         LI         T20           ITON, S.         FF         T20	5 140.2 5 150.0 4 27.1 4 59.1 4 61.0	7	URQUIDY, J. CANNING, G. PAXTON, J. MONTGOMERY, J.	BT         T20           FF         T20           BB         T20           AR         T20	9 99.0 9 104.2 9 105.2
9	BETANCES, D. MARTIN, B. BRITTON, Z. HAND, B. IGLESIAS, R. CESSA, L.	HH         T20           HO         T20           ES         T20           GU         T20           HH         T20           GU         T20           GU         T20           GU         T20	6 76.1 5 36.0 5 43.2 5 50.2 5 51.2 5 52.1	KNEBEL, C. CORBIN, P. JAVIER, C. SANCHEZ, A GAUSMAN, I LUZARDO, J	HO T20 LI T20 SI T20 HO T20 L HA T20 HA T20	1 122.0 1 129.0 1 143.2 1 144.0 1 150.0				12	MAY, E SINGEI MELLA KARIN CRICH WISLE	D.         SS         T20           ER, B.         MR         T20           A, K.         RO         T20           ICHAK, J.         LI         T20           HTON, S.         FF         T20           ER, M.         ID         T20	5 140.2 5 150.0 4 27.1 4 59.1 4 61.0 4 61.0	7	URQUIDY, J. CANNING, G. PAXTON, J. MONTGOMERY, J. GONSOLIN, T.	BT         T20           FF         T20           BB         T20           AR         T20           HI         T20	9 99.0 9 104.2 9 105.2 9 114.0
9	BETANCES, D. MARTIN, B. BRITTON, Z. HAND, B. IGLESIAS, R. CESSA, L. WENDELKEN, J	HH T20 HO T20 ES T20 GU T20 HH T20 GU T20 I. WC T20	6 76.1 5 36.0 5 43.2 5 50.2 5 51.2 5 52.1 5 57.2	KNEBEL, C. CORBIN, P. JAVIER, C. SANCHEZ, A GAUSMAN, I LUZARDO, J SINGER, B.	HO T20 LI T20 SI T20 HO T20 LI T20 HA T20 MR T20	1 122.0 1 129.0 1 143.2 1 144.0				12	MAY, E SINGEI MELLA KARIN CRICH WISLE RICHA	D.         SS         T20           IR, B.         MR         T20           A, K.         RO         T20           ICHAK, J.         LI         T20           ITON, S.         FF         T20           ER, M.         ID         T20           RDS, G.         FF         T20	5 140.2 5 150.0 4 27.1 4 59.1 4 61.0 4 61.0 4 65.0	7	URQUIDY, J. CANNING, G. PAXTON, J. MONTGOMERY, J.	BT         T20           FF         T20           BB         T20           AR         T20	9 99.0 9 104.2 9 105.2 9 114.0
	BETANCES, D. MARTIN, B. BRITTON, Z. HAND, B. IGLESIAS, R. CESSA, L. WENDELKEN, J. DOOLITTLE, S.	HH T20 HO T20 ES T20 GU T20 HH T20 GU T20 I. WC T20 HH T20	6 76.1 5 36.0 5 43.2 5 50.2 5 51.2 5 52.1 5 57.2 5 69.2	KNEBEL, C. CORBIN, P. JAVIER, C. SANCHEZ, A GAUSMAN, I LUZARDO, J SINGER, B.	HO T20 LI T20 SI T20 HO T20 L HA T20 HA T20	1 122.0 1 129.0 1 143.2 1 144.0 1 150.0				12	MAY, E SINGEI MELLA KARIN CRICH WISLE RICHA GOMB	D.         SS         T20           ER, B.         MR         T20           A, K.         RO         T20           GCHAK, J.         LI         T20           HTON, S.         FF         T20           ER, M.         ID         T20           ARDS, G.         FF         T20           SER, A.         WC         T20	5 140.2 5 150.0 4 27.1 4 61.0 4 61.0 4 65.0 4 71.1	7	URQUIDY, J. CANNING, G. PAXTON, J. MONTGOMERY, J. GONSOLIN, T. ANDERSON, T.	BT         T20           FF         T20           BB         T20           AR         T20           HI         T20           HI         T20	9 99.0 9 104.2 9 105.2 9 114.0 9 116.2
9 16	BETANCES, D. MARTIN, B. BRITTON, Z. HAND, B. IGLESIAS, R. CESSA, L. WENDELKEN, J. DOOLITTLE, S. THIELBAR, C.	HH T20 HO T20 ES T20 GU T20 HH T20 GU T20 U T20 HH T20 HH T20 EA T20	6 76.1 5 36.0 5 43.2 5 50.2 5 51.2 5 52.1 5 52.1 5 57.2 5 69.2 4 38.0	KNEBEL, C. CORBIN, P. JAVIER, C. SANCHEZ, A GAUSMAN, I LUZARDO, J SINGER, B.	HO T20 LI T20 SI T20 HO T20 LI T20 HA T20 MR T20	1 122.0 1 129.0 1 143.2 1 144.0 1 150.0				12	MAY, E SINGEL MELLA KARIN CRICH WISLE RICHA GOMB	D.         SS         T20           ER, B.         MR         T20           A, K.         RO         T20           ICHAK, J.         LI         T20           ITON, S.         FF         T20           RRB, G.         FF         T20           SER, A.         WC         T20           LEY, Z.         HO         T20	5 140.2 5 150.0 4 27.1 4 59.1 4 61.0 4 61.0 4 65.0 4 71.1 4 73.1	7	URQUIDY, J. CANNING, G. PAXTON, J. MONTGOMERY, J. GONSOLIN, T. ANDERSON, T. ANDERSON, B. SKUBAL, T. FIERS, M.	BT         T20           FF         T20           BB         T20           AR         T20           HI         T20           HI         T20           RO         T20           HH         T20           EA         T20	9 99.0 9 104.2 9 105.2 9 114.0 9 116.2 9 117.0 9 121.2 9 136.1
	BETANCES, D. MARTIN, B. BRITTON, Z. HAND, B. IGLESIAS, R. CESSA, L. WENDELKEN, J DOOLITTLE, S. THIELBAR, C. ROGERS, T.	HH T20 HO T20 ES T20 GU T20 HH T20 U WC T20 HH T20 HH T20 EA T20 MR T20	6 76.1 5 36.0 5 43.2 5 50.2 5 51.2 5 52.1 5 57.2 5 69.2 5 57.2 4 38.0 4 40.1	KNEBEL, C. CORBIN, P. JAVIER, C. SANCHEZ, A GAUSMAN, I LUZARDO, J SINGER, B.	HO T20 LI T20 SI T20 HO T20 LI T20 HA T20 MR T20	1 122.0 1 129.0 1 143.2 1 144.0 1 150.0				12	MAY, E SINGEL MELLA KARIN CRICH WISLE RICHA GOMB GODLE LYLES	D.         SS         T20           R. B.         MR         T20           A, K.         RO         T20           ICHAK, J.         LI         T20           ITON, S.         FF         T20           ER, M.         ID         T20           BRDS, G.         FF         T20           SER, A.         WC         T20           S, J.         MI         T20	5 140.2 5 150.0 4 27.1 4 59.1 4 61.0 4 61.0 4 65.0 4 71.1 4 73.1 4 79.2	7	URQUIDY, J. CANNING, G. PAXTON, J. MONTGOMERY, J. GONSOLIN, T. ANDERSON, T. ANDERSON, B. SKUBAL, T. FIERS, M. SINGER, B.	BT         T20           FF         T20           BB         T20           AR         T20           HI         T20           HI         T20           RO         T20           HH         T20           RO         T20           HH         T20           MR         T20	9 99.0 9 104.2 9 105.2 9 114.0 9 116.2 9 117.0 9 121.2 9 136.1 9 150.0
	BETANCES, D. MARTIN, B. BRITTON, Z. HAND, B. IGLESIAS, R. CESSA, L. WENDELKEN, J. DOOLITTLE, S. THIELBAR, C. ROGERS, T. BARD, D.	HH T20 HO T20 ES T20 GU T20 HH T20 GU T20 HH T20 HH T20 EA T20 MR T20 MI T20	6 76.1 5 36.0 5 43.2 5 50.2 5 51.2 5 52.1 5 52.1 5 52.2 5 69.2 4 38.0 4 40.1 4 42.1	KNEBEL, C. CORBIN, P. JAVIER, C. SANCHEZ, A GAUSMAN, I LUZARDO, J SINGER, B.	HO T20 LI T20 SI T20 HO T20 LI T20 HA T20 MR T20	1 122.0 1 129.0 1 143.2 1 144.0 1 150.0				12	MAY, E SINGEI MELLA KARIN CRICH WISLE RICHA GOMB GODLE LYLES MONTO	D.         SS         T20           CR, B.         MR         T20           A, K.         RO         T20           CHAK, J.         LI         T20           HTON, S.         FF         T20           ER, M.         ID         T20           BRDS, G.         FF         T20           SER, A.         WC         T20           S, J.         MI         T20           GOMERY, J.         AR         T20	5 140.2 5 150.0 4 27.1 4 69.1 4 61.0 4 61.0 4 65.0 4 71.1 4 73.1 4 79.2 4 105.2	7	URQUIDY, J. CANNING, G. PAXTON, J. MONTGOMERY, J. GONSOLIN, T. ANDERSON, T. ANDERSON, B. SKUBAL, T. FIERS, M. SINGER, B. RYU, H.	BT         T20           FF         T20           BB         T20           AR         T20           HI         T20           HI         T20           HI         T20           RO         T20           HH         T20           RM         T20           RO         T20           HH         T20           EA         T20           ES         T20	9 99.0 9 104.2 9 105.2 9 114.0 9 116.2 9 117.0 9 121.2 9 136.1 9 150.0 9 170.0
	BETANCES, D. MARTIN, B. BRITTON, Z. HAND, B. IGLESIAS, R. CESSA, L. WENDELKEN, J DOOLITTLE, S. THIELBAR, C. ROGERS, T.	HH T20 HO T20 ES T20 GU T20 HH T20 U WC T20 HH T20 HH T20 EA T20 MR T20	6 76.1 5 36.0 5 43.2 5 50.2 5 51.2 5 52.2 5 52.2 5 52.2 5 57.2 5 69.2 4 38.0 4 40.1 4 42.1	KNEBEL, C. CORBIN, P. JAVIER, C. SANCHEZ, A GAUSMAN, I LUZARDO, J SINGER, B.	HO T20 LI T20 SI T20 HO T20 LI T20 HA T20 MR T20	1 122.0 1 129.0 1 143.2 1 144.0 1 150.0				12	MAY, E SINGEI MELLA KARIN CRICH WISLE RICHA GOMB GODLE LYLES MONTO	D.         SS         T20           CR, B.         MR         T20           CR, B.         MR         T20           NGHAK, J.         LI         T20           ITTON, S.         FF         T20           BER, A.         ID         T20           SER, A.         WC         T20           SER, A.         WC         T20           GOMERY, J.         H0         T20           GOMERY, J.         H0         T20           ROUGH, R.         BR         T20	5 140.2 5 150.0 4 27.1 4 69.1 4 61.0 4 61.0 4 65.0 4 71.1 4 73.1 4 73.1 4 79.2 4 105.2	7	URQUIDY, J. CANNING, G. PAXTON, J. MONTGOMERY, J. GONSOLIN, T. ANDERSON, B. SKUBAL, T. FIERS, M. SINGER, B. RYU, H. COLE, G.	BT         T20           FF         T20           BB         T20           AR         T20           HI         T20           RO         T20           HH         T20           EA         T20           MR         T20           MR         T20           BB         T20	9 99.0 9 104.2 9 105.2 9 114.0 9 116.2 9 117.0 9 121.2 9 136.1 9 150.0 9 170.0 9 172.0
	BETANCES, D. MARTIN, B. BRITTON, Z. HAND, B. IGLESIAS, R. CESSA, L. WENDELKEN, J. DOOLITTLE, S. THIELBAR, C. ROGERS, T. BARD, D. FINNEGAN, K.	HH T20 HO T20 ES T20 GU T20 HH T20 GU T20 HH T20 L WC T20 HH T20 EA T20 MR T20 BB T20	6 76.1 5 36.0 5 43.2 5 50.2 5 51.2 5 52.1 5 57.2 5 69.2 4 38.0 4 40.1 4 42.1 4 56.1	KNEBEL, C. CORBIN, P. JAVIER, C. SANCHEZ, A GAUSMAN, I LUZARDO, J SINGER, B.	HO T20 LI T20 SI T20 HO T20 LI T20 HA T20 MR T20	1 122.0 1 129.0 1 143.2 1 144.0 1 150.0				12	MAY, E SINGEI MELLA KARIN CRICH WISLE RICHA GOMB GODLE LYLES MONTO YARBE	D.         SS         T20           GR, B.         MR         T20           A, K.         RO         T20           NGHAK, J.         LI         T20           ITON, S.         FF         T20           ARDS, G.         FF         T20           SER, A.         WC         T20           SQBER, A.         WC         T20           S, J.         MI         T20           S, J.         MI         T20           ROUGH, R.         BR         T20           ROUGH, R.         BR         T20	5     140.2       5     150.0       4     27.1       4     59.1       4     61.0       4     65.0       4     71.1       4     73.1       4     79.2       4     105.2       4     116.0	7	URQUIDY, J. CANNING, G. PAXTON, J. MONTGOMERY, J. GONSOLIN, T. ANDERSON, T. ANDERSON, B. SKUBAL, T. FIERS, M. SINGER, B. RYU, H. COLE, G. LYNN, L.	BT         T20           FF         T20           BB         T20           AR         T20           HI         T20           HI         T20           HI         T20           EA         T20           EA         T20           EA         T20           EB         T20           WC         T20	9 99.0 9 104.2 9 105.2 9 114.0 9 116.2 9 117.0 9 121.2 9 136.1 9 150.0 9 170.0
	BETANCES, D. MARTIN, B. BRITTON, Z. HAND, B. IGLESIAS, R. CESSA, L. WENDELKEN, J. DOOLITTLE, S. THIELBAR, C. ROGERS, T. BARD, D. FINNEGAN, K. TREINEN, B. CURTISS, J. JANSEN, K.	HH         T20           HO         T20           ES         T20           GU         T20           HH         T20           GU         T20           HH         T20           GU         T20           HK         T20           MR         T20           MR         T20           BB         T20           BB         T20           HI         T20           HH         T20           HI         T20	6 76.1 5 36.0 5 43.2 5 50.2 5 51.2 5 57.2 5 69.2 4 38.0 4 40.1 4 42.1 4 56.1 4 58.2 4 59.1	KNEBEL, C. CORBIN, P. JAVIER, C. SANCHEZ, A GAUSMAN, I LUZARDO, J SINGER, B.	HO T20 LI T20 SI T20 HO T20 LI T20 HA T20 MR T20	1 122.0 1 129.0 1 143.2 1 144.0 1 150.0				12	MAY, E SINGEI MELLA KARIN CRICH WISLE RICHA GOMB GODLE LYLES MONTO YARBF DUFFY FEDDE SANDO	D.         SS         T20           CR, B.         MR         T20           CR, B.         MR         T20           NGHAK, J.         LI         T20           ITON, S.         FF         T20           RER, M.         ID         T20           SER, A.         WC         T20           SBER, A.         WC         T20           SGOMERY, J.         AR         T20           GOMERY, J.         AR         T20           GOMERY, J.         AR         T20           F, D.         MR         T20           GOMERY, J.         AR         T20           OUGH, R.         BR         T20           F, E.         HA         T20           OVAL, P.         SS         T20	5     140.2       5     150.0       4     27.1       4     59.1       4     61.0       4     61.0       4     65.0       4     71.1       4     79.2       4     105.2       4     116.0       4     130.2       4     138.0	7	URQUIDY, J. CANNING, G. PAXTON, J. MONTGOMERY, J. GONSOLIN, T. ANDERSON, T. ANDERSON, B. SKUBAL, T. FIERS, M. SINGER, B. RYU, H. COLE, G. LYNN, L.	BT         T20           FF         T20           BB         T20           AR         T20           HI         T20           RO         T20           HH         T20           EA         T20           MR         T20           MR         T20           BB         T20	9 99.0 9 104.2 9 105.2 9 114.0 9 116.2 9 117.0 9 121.2 9 136.1 9 150.0 9 170.0 9 172.0
	BETANCES, D. MARTIN, B. BRITTON, Z. HAND, B. IGLESIAS, R. CESSA, L. WENDELKEN, J. DOOLITTLE, S. THIELBAR, C. ROGERS, T. BARD, D. FINNEGAN, K. TREINEN, B. CURTISS, J. JANSEN, K. GAUSMAN, K.	HH         T20           HO         T20           ES         T20           GU         T20           HH         T20           GU         T20           HH         T20           EA         T20           MR         T20           MI         T20           BB         T20           SS         T20           HI         T20           HH         T20           HH         T20           HH         T20           HH         T20           HI         T20           HI         T20           HI         T20           HI         T20	6 76.1 5 36.0 5 43.2 5 51.2 5 51.2 5 52.2 5 52.2 5 69.2 4 38.0 4 40.1 4 42.1 4 56.1 4 56.2 4 59.1	KNEBEL, C. CORBIN, P. JAVIER, C. SANCHEZ, A GAUSMAN, I LUZARDO, J SINGER, B.	HO T20 LI T20 SI T20 HO T20 LI T20 HA T20 MR T20	1 122.0 1 129.0 1 143.2 1 144.0 1 150.0				12	MAY, E SINGEI MELLA KARIN CRICH WISLE RICHA GOMB GODLE LYLES MONTO YARBF DUFFY FEDDE SANDO BAUEF	D.         SS         T20           CR, B.         MR         T20           GR, B.         KR         T20           ICHAK, J.         LI         T20           ICHAK, J.         F         T20           RADS, G.         FF         T20           SER, A.         WC         T20           GOMERY, J.         AR         T20           ROUGH, R.         BR         T20           ROUGH, R.         BR         T20           V, D.         MR         T20           OVAL, P.         SS         T20	5     140.2       5     150.0       4     27.1       4     59.1       4     61.0       4     65.0       4     71.1       4     79.2       4     105.2       4     116.0       4     130.2       4     138.0       4     179.1	7	URQUIDY, J. CANNING, G. PAXTON, J. MONTGOMERY, J. GONSOLIN, T. ANDERSON, T. ANDERSON, B. SKUBAL, T. FIERS, M. SINGER, B. RYU, H. COLE, G. LYNN, L.	BT         T20           FF         T20           BB         T20           AR         T20           HI         T20           HI         T20           HI         T20           EA         T20           EA         T20           EA         T20           EB         T20           WC         T20	9 99.0 9 104.2 9 105.2 9 114.0 9 116.2 9 117.0 9 121.2 9 136.1 9 150.0 9 170.0 9 172.0
	BETANCES, D. MARTIN, B. BRITTON, Z. HAND, B. IGLESIAS, R. CESSA, L. WENDELKEN, J. DOOLITTLE, S. THIELBAR, C. ROGERS, T. BARD, D. FINNEGAN, K. TREINEN, B. CURTISS, J. JANSEN, K. GAUSMAN, K.	HH         T20           HO         T20           ES         T20           GU         T20           HH         T20           GU         T20           HH         T20           GU         T20           HK         T20           MR         T20           MR         T20           BB         T20           BB         T20           HI         T20           HH         T20           HI         T20	6 76.1 5 36.0 5 43.2 5 50.2 5 51.2 5 57.2 5 69.2 4 38.0 4 40.1 4 42.1 4 56.1 4 58.2 4 59.1	KNEBEL, C. CORBIN, P. JAVIER, C. SANCHEZ, A GAUSMAN, I LUZARDO, J SINGER, B.	HO T20 LI T20 SI T20 HO T20 LI T20 HA T20 MR T20	1 122.0 1 129.0 1 143.2 1 144.0 1 150.0				12	MAY, E SINGEI MELLA KARIN CRICH WISLE RICHA GOMB GODLE LYLES MONTO YARBF DUFFY FEDDE SANDO	D.         SS         T20           CR, B.         MR         T20           GR, B.         KR         T20           IGCHAK, J.         LI         T20           IGCHAK, J.         LI         T20           IGCHAK, J.         LI         T20           IGCHAK, J.         LI         T20           IGCMAK, J.         LI         T20           IGCMAK, J.         LI         T20           ARDS, G.         FF         T20           SER, A.         WC         T20           GOMERY, J.         AR         T20           GOMERY, J.         AR         T20           ROUGH, R.         BR         T20           Y, D.         MR         T20           OVAL, P.         SS         T20	5     140.2       5     150.0       4     27.1       4     59.1       4     61.0       4     61.0       4     65.0       4     71.1       4     79.2       4     105.2       4     116.0       4     130.2       4     138.0	7	URQUIDY, J. CANNING, G. PAXTON, J. MONTGOMERY, J. GONSOLIN, T. ANDERSON, T. ANDERSON, B. SKUBAL, T. FIERS, M. SINGER, B. RYU, H. COLE, G. LYNN, L.	BT         T20           FF         T20           BB         T20           AR         T20           HI         T20           HI         T20           HI         T20           EA         T20           EA         T20           EA         T20           EB         T20           WC         T20	9 99.0 9 104.2 9 105.2 9 114.0 9 116.2 9 117.0 9 121.2 9 136.1 9 150.0 9 170.0 9 172.0

🔐 U-TCBA21 - Tcba Today ML2020 🗇 📗 😐 🕴 🏹 🈭 U-TCBA21 - Tcba Today ML20 💭 📼	回 🛛 🔀 😭 U-TCBA21 - Tcba Today ML202	
The 31 players with the The 31 players with the	The 30 players with	
The 31 players with the most Singles           The 31 players with the most Awarded First on Interference           The 31 players with the most Awarded First on Interference           The 31 players with the most Awarded First on Interference           The 31 players with the most Awarded First on Interference           The 31 players with the most Awarded First on Interference	HBP         PA         Rank         Name         Tm           21         357         1         ARENADO, N.         BB           20         302         2         FRANCO, M.         BB           20         390         3         TAYLOR, M.         HA           16         442         HERNANDEZ, E.         LI           15         544         FRANCE, T.         FF           13         447         RAMIREZ, J.         WC           14         502         GRANDAL, Y.         WC           14         533         POLLOCK, A.         RO           13         344         RAMIREZ, J.         WC           13         347         BRANTLEY, M.         BB           12         282         BAEZ, J.         HH           13         457         BRANTLEY, M.         BB           12         397         ADAMES, W.         HI           12         397         ADAMES, W.         HI           12         397         ADAMES, W.         HI           14         205         GUVALL, A.         BR           11         235         DUVALL, A.         BR	The 39 players with the most Sacrifice Hits           The 39 players with the most Sacrifice Hits           The 39 players with the most Sacrifice Hits           Tm         Lg         SF         PA           1         SCHERZER, M.         EB         T20         10         73           2         WHEELER, Z.         ID         720         10         73           HA         720         6         213         EFLIN, Z.         MI         T20         9         56           FF         720         6         324         FR/RIOS, J.         NE         T20         9         57           FF         720         6         448         Nontras, F.         BB         70         Striger, M.         EA         70         8         52         8         GRICHUK, R.         AR         720         334           GU T20         5         544         14         GONSOLIN, T.         H         720         8         66         10         HAPP, I.         BT         720         376           GU T20         5         445         14         GONSOLIN, T.         H         720         7         61           HT20
The 788 players with the The 75 players with the most Awarded First on Interference most Grand Slam Home Runs	TURNER, T. SI TURNER, T. SI TURNER	SI         T20         4         591         1         ABREU, J.         ID         T20         19         589           2         PEREZ, M.         SI         T20         17         327           3         FRANCO, M.         EB         T20         16         510









With our expanded playoffs, the four Division winners earned a first round BYE.

Innisfree Dukes Farmington River Rats Eastport Athletics Waukesha Freemen











#10 Hilton Head @ #7 West Coast



#11 Morgantown @ #6 Edinburgh

#12 Silver Spring @ #5 Hyde Park

5 Games I	Played	l							
Date	No.	Team	R	н	Е	G Sc	Starters	Decisions	Save
09/01/20	5	Beacon Braves	4	7	0	62	D. DUNNING	W, L. HENDRIKS	T. ROSENTHAL
19:25m	5	Silver Spring Senators	2	6	0	50	J. FLAHERTY	L, N. RAMIREZ	
Date	No.	Team	R	н	Е	G Sc	Starters	Decisions	Save
08/31/20	4	Beacon Braves	13	13	2	63	E. HERNANDEZ	W, E. HERNANDEZ	None
44:01m	4	Silver Spring Senators	3	6	2	32	T. CLARKE	L, T. CLARKE	
Date	No.	Team	R	н	Е	G Sc	Starters	Decisions	Save
08/30/20	3	Beacon Braves	5	16	2	41	F. MONTAS	L, K. FINNEGAN	
33:59m	3	Silver Spring Senators	9	15	0	33	D. BUNDY	W, A. CHAPMAN	J. ROMANO
Date	No.	Team	R	н	Е	G Sc	Starters	Decisions	Save
08/29/20	2	Silver Spring Senators	1	5	0	63	C. JAVIER	L, N. RAMIREZ	
18:27m	2	Beacon Braves	2	6	0	71	G. COLE	W, J. RODRIGUEZ	A. LOUP
Date	No.	Team	R	н	Е	G Sc	Starters	Decisions	Save
08/28/20	1	Silver Spring Senators	3	9	2	41	J. FLAHERTY	L, J. FLAHERTY	
26:48m	1	Beacon Braves	5	9	2	47	P. LOPEZ	W, R. PRESSLY	L. HENDRIKS

**#5 Seed Beacon holds serve, defeating the 12<sup>th</sup> seeded Senators in five games** 

7 Games	7 Games Played												
Date	No.	Team	R	н	Е		G Sc	Starters	Decisions	Save			
09/03/20	7	Morgantown Raiders	3	9	0	_	56	J. MEANS	W, Y. PETIT	J. JEFFRESS			
22:42m	7	Edinburgh Scotsmen	2	9	0		60	H. RYU	L, D. CASTILLO				
Date	No.	Team	R	н	Е	_	G Sc	Starters	Decisions	Save			
09/02/20	6	Morgantown Raiders	2	6	0		41	L. McCULLERS	L, L. McCULLERS				
18:58m	6	Edinburgh Scotsmen	5	9	1		65	M. CLEVINGER	W, M. CLEVINGER	D. CASTILLO			
Date	No.	Team	R	н	Е	_	G Sc	Starters	Decisions	Save			
09/01/20	5	Edinburgh Scotsmen	0	10	0		53	T. WALKER	L, T. WALKER				
13:02m	5	Morgantown Raiders	4	3	1		65	C. ANDERSON	W, C. ANDERSON	None			
Date	No.	Team	R	н	Е	_	G Sc	Starters	Decisions	Save			
08/31/20	4	Edinburgh Scotsmen	3	10	0	_	26	M. PINEDA	L, M. PINEDA				
16:05m	4	Morgantown Raiders	7	9	2		68	B. SINGER	W, B. SINGER	None			
Date	No.	Team	R	н	Е		G Sc	Starters	Decisions	Save			
08/30/20	3	Edinburgh Scotsmen	7	11	3	_	12	H. RYU	L, H. RYU				
25:20m	3	Morgantown Raiders	17	16	0		44	J. MEANS	W, J. MEANS	None			
Date	No.	Team	R	н	Е	_	G Sc	Starters	Decisions	Save			
08/29/20	2	Morgantown Raiders	3	6	0		40	L. McCULLERS	L, L. McCULLERS				
19:38m	2	Edinburgh Scotsmen	7	12	0		52	M. CLEVINGER	W, T. SCOTT	A. MINTER			
Date	No.	Team	R	н	Е		G Sc	Starters	Decisions	Save			
08/28/20	1	Morgantown Raiders	3	7	0		50	B. SINGER	L, B. SINGER	-			
30:25m	1	Edinburgh Scotsmen	4	5	0		62	T. WALKER	W, T. WALKER	T. SCOTT			

Despite the heroics of Jackie Bradley (.433/.469/1.000, 5 HR, 11 RBI) #11 seed Morgantown upsets sixth seeded Edinburgh in seven games

5 Games I	Played								
Date	No.	Team	R	н	Е	G Sc	Starters	Decisions	Save
09/01/20	5	West Coast Wrecking Crew	4	6	1	28	Z. GALLEN	L, Z. GALLEN	
16:27m	5	Hilton Head Hammerin' Hedgehogs	9	11	0	66	B. WOODRUFF	W, B. WOODRUFF	None
Date	No.	Team	R	н	Е	G Sc	Starters	Decisions	Save
08/31/20	4	West Coast Wrecking Crew	3	7	0	37	D. CASTANO	L, Y. ALMONTE	
26:41m	4	Hilton Head Hammerin' Hedgehogs	8	13	2	43	S. SANCHEZ	W, J. CURTISS	None
Date	No.	Team	R	н	Е	G Sc	Starters	Decisions	Save
08/30/20	3	West Coast Wrecking Crew	7	12	0	48	L. LYNN	W, T. CLIPPARD	None
27:20m	3	Hilton Head Hammerin' Hedgehogs	2	4	0	52	L. CASTILLO	L, L. CASTILLO	
Date	No.	Team	R	н	Е	G Sc	Starters	Decisions	Save
08/29/20	2	Hilton Head Hammerin' Hedgehogs	5	5	0	60	T. GONSOLIN	W, A. BUMMER	J. HOYT
24:08m	2	West Coast Wrecking Crew	3	6	1	54	Z. GALLEN	L, T. WEBB	
Date	No.	Team	R	н	Е	G Sc	Starters	Decisions	Save
08/28/20	1	Hilton Head Hammerin' Hedgehogs	5	7	0	45	B. WOODRUFF	W, B. WOODRUFF	C. VALDEZ
34:35m	1	West Coast Wrecking Crew	4	9	2	56	A. GOMBER	L, J. WENDELKEN	

**#10 seed Hilton Head upends #7 seed West Coast in a five game series.** 

6 Games	Played	l -							
Date	No.	Team	R	н	Е	G Sc	Starters	Decisions	Save
09/02/20	6	Bradenton Buckeyes	1	6	0	28	W. BUEHLER	L, W. BUEHLER	
16:44m	6	Fargo Fungoes	5	8	1	67	K. MAEDA	W, K. MAEDA	None
Date	No.	Team	R	Н	Е	G Sc	Starters	Decisions	Save
09/01/20	5	Fargo Fungoes	6	9	0	60	Y. DARVISH	W, Y. DARVISH	D. O'DAY
19:16m	5	Bradenton Buckeyes	2	6	1	38	R. YARBROUGH	L, R. YARBROUGH	
Date	No.	Team	R	н	Е	G Sc	Starters	Decisions	Save
08/31/20	4	Fargo Fungoes	2	5	1	53	J. FLEMING	L, J. FLEMING	
14:03m	4	Bradenton Buckeyes	8	9	1	72	A. SENZATELA	W, A. SENZATELA	None
Date	No.	Team	R	н	Е	G Sc	Starters	Decisions	Save
08/30/20	3	Fargo Fungoes	5	7	0	19	K. HENDRICKS	L, K. HENDRICKS	
16:43m	3	Bradenton Buckeyes	6	10	0	63	A. WAINWRIGHT	W, A. WAINWRIGHT	C. MARTIN
Date	No.	Team	R	н	Е	G Sc	Starters	Decisions	Save
08/29/20	2	Bradenton Buckeyes	0	5	1	25	W. BUEHLER	L, W. BUEHLER	
17:48m	2	Fargo Fungoes	10	12	1	83	K. MAEDA	W, K. MAEDA	None
Date	No.	Team	R	н	Е	G Sc	Starters	Decisions	Save
08/28/20	1	Bradenton Buckeyes	2	5	1	45	L. GIOLITO	L, L. GIOLITO	
19:50m	1	Fargo Fungoes	6	4	0	78	Y. DARVISH	W, Y. DARVISH	None

### Fargo defeats "Bonus Wild Card" Bradenton in six games



6 Games	Played									
Date	No.	Team	R	н	Е		G Sc	Starters	Decisions	Save
09/09/20	6	Beacon Braves	3	7	0		56	F. MONTAS	L, T. ROSENTHAL	
12:40m	6	Waukesha Freemen	4	5	0		63	C. BURNES	W, C. BURNES	S. ARMSTRONG
Date	No.	Team	R	н	Е		G Sc	Starters	Decisions	Save
09/08/20	5	Waukesha Freemen	7	14	1		48	Z. DAVIES	W, Z. DAVIES	C. STASHAK
24:27m	5	Beacon Braves	3	8	1		27	G. COLE	L, G. COLE	
Date	No.	Team	R	н	Е		G Sc	Starters	Decisions	Save
09/07/20	4	Waukesha Freemen	3	2	1		48	J. URIAS	L, J. URIAS	
13:34m	4	Beacon Braves	4	8	0		72	E. HERNANDEZ	W, E. HERNANDEZ	T. ROSENTHAL
Date	No.	Team	R	н	Е		G Sc	Starters	Decisions	Save
09/06/20	3	Waukesha Freemen	3	7	1		71	C. BASSITT	L, D. WILLIAMS	
21:31m	3	Beacon Braves	4	3	0		50	P. LOPEZ	W, L. HENDRIKS	None
Date	No.	Team	R	н	Е	Inn	G Sc	Starters	Decisions	Save
09/05/20	2	Beacon Braves	3	9	2	11	67	F. MONTAS	L, A. LOUP	
25:13m	2	Waukesha Freemen	4	4	1		54	C. BURNES	W, D. WILLIAMS	None
Date	No.	Team	R	н	Е		G Sc	Starters	Decisions	Save
09/04/20	1	Beacon Braves	1	6	0	3	59	G. COLE	L, T. ROSENTHAL	
18:57m	1	Waukesha Freemen	2	6	1		59	Z. DAVIES	W, T. MATZEK	D. WILLIAMS

Central Division Champion Waukesha (77-55) uses home field advantage to win 3 of the 5 one-run decisions and eliminate Metro wild card Beacon, who had the season's 4<sup>th</sup> best record (84-48), in six games before a live Zoom audience.

6 Games I	Played	l i i i i i i i i i i i i i i i i i i i							
Date	No.	Team	R	н	Е	G Sc	Starters	Decisions	Save
09/09/20	6	Hilton Head Hammerin' Hedgehogs	2	3	2	67	B. WOODRUFF	L, B. WOODRUFF	
9:10m	6	Eastport Athletics	3	2	0	57	B. SNELL	W, B. SNELL	N. ANDERSON
Date	No.	Team	R	н	Е	G Sc	Starters	Decisions	Save
09/08/20	5	Eastport Athletics	9	15	0	-1	S. LUGO	L, S. LUGO	
12:03m	5	Hilton Head Hammerin' Hedgehogs	12	9	4	42	T. ANDERSON	W, T. ANDERSON	A. BUMMER
Date	No.	Team	R	н	Е	G Sc	Starters	Decisions	Save
09/07/20	4	Eastport Athletics	9	9	0	45	T. McKENZIE	W, T. McKENZIE	None
11:30m	4	Hilton Head Hammerin' Hedgehogs	5	6	0	15	S. SANCHEZ	L, S. SANCHEZ	
Date	No.	Team	R	н	Е	G Sc	Starters	Decisions	Save
09/06/20	3	Eastport Athletics	6	9	1	61	M. FIERS	W, M. FIERS	None
10:59m	3	Hilton Head Hammerin' Hedgehogs	2	3	0	40	T. GONSOLIN	L, T. GONSOLIN	
Date	No.	Team	R	н	Е	G Sc	Starters	Decisions	Save
09/05/20	2	Hilton Head Hammerin' Hedgehogs	1	2	1	21	B. WOODRUFF	L, B. WOODRUFF	
9:52m	2	Eastport Athletics	10	15	0	69	J. SHEFFIELD	W, J. SHEFFIELD	None
-			_		_		<b>a</b>		
Date	No.	Team	<u> </u>	<u> </u>	E	G Sc		Decisions	Save
09/04/20	1	Hilton Head Hammerin' Hedgehogs	5	6	1	55	L. CASTILLO	W, L. CASTILLO	C. VALDEZ
13:21m	1	Eastport Athletics	4	9	1	31	B. SNELL	L, B. SNELL	

Hilton Head, the 4<sup>th</sup> place finisher in the Atlantic Division, pushed Metro champion Eastport to six games before succumbing to the #2 seeded Athletics.

#### U-TCBA21 - Farmington Rats - Game Summaries

4 Games	Played									
Date	No.	Team	R	Н	Е	Inn	G Sc	Starters	Decisions	Save
09/07/20	4	Farmington Rats	7	13	1	14	32	M. KELLY	W, M. STRAHM	D. FLORO
29:09m	4	Morgantown Raiders	6	9	3		40	L. McCULLERS	L, E. MARSHALL	
Date	No.	Team	R	н	Е		G Sc	Starters	Decisions	Save
09/06/20	3	Farmington Rats	7	14	0		57	R. HILL	W, R. HILL	None
15:02m	3	Morgantown Raiders	2	4	2		43	C. ANDERSON	L, C. ANDERSON	
Date	No.	Team	R	н	Е		G Sc	Starters	Decisions	Save
09/05/20	2	Morgantown Raiders	3	5	2		32	B. SINGER	L, B. SINGER	
18:36m	2	Farmington Rats	9	11	1		59	C. KERSHAW	W, C. KERSHAW	None
Date	No.	Team	R	н	Е		G Sc	Starters	Decisions	Save
09/04/20	1	Morgantown Raiders	3	4	0		46	D. DUFFY	L, E. MARSHALL	
15:39m	1	Farmington Rats	4	7	0		65	M. FRIED	W, M. FRIED	J. GARCIA

It takes 14 innings, but the #3 seeded River Rats complete their sweep of #11 wild card Morgantown, to advance to the semi-finals

7 Games	Played	l i i i i i i i i i i i i i i i i i i i							
Date	No.	Team	R	Н	Е	G Sc	Starters	Decisions	Save
09/10/20	7	Fargo Fungoes	5	9	0	 70	K. MAEDA	W, K. MAEDA	None
21:54m	7	Innisfree Dukes	2	6	0	57	S. ALCANTARA	L, S. ALCANTARA	
Date	No.	Team	R	н	Е	G Sc	Starters	Decisions	Save
09/09/20	6	Fargo Fungoes	5	7	1	56	Y. DARVISH	L, D. O'DAY	
23:29m	6	Innisfree Dukes	7	5	0	44	B. KELLER	W, B. GRATEROL	A. COLOME
Date	No.	Team	R	н	Е	G Sc	Starters	Decisions	Save
09/08/20	5	Innisfree Dukes	13	18	0	 73	D. KEUCHEL	W, D. KEUCHEL	None
21:17m	5	Fargo Fungoes	1	3	1	37	K. HENDRICKS	L, K. HENDRICKS	
Date	No.	Team	R	н	Е	G Sc	Starters	Decisions	Save
09/07/20	4	Innisfree Dukes	1	4	1	59	Z. WHEELER	L, Z. WHEELER	
20:46m	4	Fargo Fungoes	2	7	0	61	J. FLEMING	W, J. FLEMING	J. HAHN
Date	No.	Team	R	н	Е	 G Sc	Starters	Decisions	Save
09/06/20	3	Innisfree Dukes	3	5	0	18	S. ALCANTARA	L, S. ALCANTARA	
20:12m	3	Fargo Fungoes	11	14	0	77	K. MAEDA	W, K. MAEDA	None
Date	No.	Team	R	н	Е	G Sc	Starters	Decisions	Save
09/05/20	2	Fargo Fungoes	6	6	1	44	Y. DARVISH	W, B. SUTER	D. POMERANZ
24:35m	2	Innisfree Dukes	3	4	3	38	B. KELLER	L, B. KELLER	
Date	No.	Team	R	н	Е	G Sc	Starters	Decisions	Save
09/04/20	1	Fargo Fungoes	1	4	1	 55	K. HENDRICKS	L, K. HENDRICKS	
21:58m	1	Innisfree Dukes	5	12	0	65	D. KEUCHEL	W, D. KEUCHEL	None

#8 Seed Fargo upsets #1 seeded Innisfree, going the full seven games after the Dukes battled back from a 3 games to 1 deficit.





5 Games I	Played	<u> </u>							
Date	No.	Team	R	н	Е	G Se	Starters	Decisions	Save
09/15/20	5	Waukesha Freemen	2	4	0	6	Z. DAVIES	L, D. WILLIAMS	
13:01m	5	Fargo Fungoes	3	6	0	61	K. HENDRICKS	W, D. POMERANZ	D. O'DAY
Date	No.	Team	R	н	Е	G Se	Starters	Decisions	Save
						0.00			Jave
09/14/20	4	Waukesha Freemen	1	4	0	58	J. URIAS	L, J. URIAS	
10:47m	4	Fargo Fungoes	2	5	1	68	K. MAEDA	W, K. MAEDA	J. HAHN
Date	No.	Team	R	H	E	G Se	Starters	Decisions	Save
09/13/20	3	Waukesha Freemen	2	5	0	60	C. BURNES	L, C. BURNES	
12:39m	3	Fargo Fungoes	6	6	0	62	Y. DARVISH	W, Y. DARVISH	None
Date	No.	Team	R	Н	Ε	G Se	Starters	Decisions	Save
09/12/20	2	Fargo Fungoes	4	7	1	60	K. HENDRICKS	W, K. HENDRICKS	D. POMERANZ
13:42m	2	Waukesha Freemen	1	2	0	57	C. BASSITT	L, C. BASSITT	
Date	No.	Team	R	н	Ε	G Se	Starters	Decisions	Save
09/11/20	1	Fargo Fungoes	2	5	0	31	J. FLEMING	L, J. FLEMING	
14:21m	1	Waukesha Freemen	8	12	0	59	Z. DAVIES	W, Z. DAVIES	None

In front of an impressive Zoom audience, the Fargos come back from a 1-0 deficit to sweep the remaining four games from Central Division Champion Waukesha, sending the Fargos to the World Series.

5 Games	Played	Î								
Date	No.	Team	R	н	Е		G Sc	Starters	Decisions	Save
09/15/20	5	Eastport Athletics	6	8	1	-	50	J. SHEFFIELD	W, J. SHEFFIELD	None
19:30m	5	Farmington Rats	2	7	2		37	M. FRIED	L, M. FRIED	
Date	No.	Team	R	н	Е		G Sc	Starters	Decisions	Save
09/14/20	4	Eastport Athletics	3	3	0	-	27	T. McKENZIE	L, T. McKENZIE	
13:41m	4	Farmington Rats	7	11	1		65	M. KELLY	W, M. KELLY	None
Date	No.	Team	R	н	Е		G Sc	Starters	Decisions	Save
09/13/20	3	Eastport Athletics	3	3	0	-	57	B. SNELL	W, A. SCRUBB	N. ANDERSON
17:41m	3	Farmington Rats	1	5	1		77	R. HILL	L, K. ZIMMER	
Date	No.	Team	R	н	Е		G Sc	Starters	Decisions	Save
09/12/20	2	Farmington Rats	3	5	1		48	C. KERSHAW	L, C. KERSHAW	
14:33m	2	<b>Eastport Athletics</b>	5	6	0		52	M. FIERS	W, C. THIELBAR	N. ANDERSON
Date	No.	Team	R	н	Е	Inn	G Sc	Starters	Decisions	Save
09/11/20	1	Farmington Rats	1	5	1	10	76	M. FRIED	L, A. KOLAREK	
20:55m	1	Eastport Athletics	2	4	2		57	J. SHEFFIELD	W, R. SHERRIFF	None

A 10<sup>th</sup> inning walk-off HR wins the opener, as Farmington struggles to score after the 1<sup>st</sup> inning. The River Rats avoid a sweep by winning the 4<sup>th</sup> game, but the Athletics are not to be denied, advancing to the World Series.

#### U-TCBA21 - Tcba Today ML2020 Semi Finals - Club Batting

4 Teams	AVG	OBP	SLG	G	AB	н	2B	3 <b>B</b>	HR	R	R/G	SO	BB	LOB	SB	CS	SBP
Farmington Rats	.202	.257	.362	5	163	33	4	2	6	14	2.8	43	12	28	3	0	100.0
Fargo Fungoes	.188	.256	.351	5	154	29	10	0	5	17	3.4	42	14	25	10	0	100.0
Waukesha Freemen	.174	.260	.284	5	155	27	5	0	4	14	2.8	46	16	28	2	0	100.0
Eastport Athletics	.153	.236	.357	5	157	24	5	0	9	19	3.8	37	14	21	4	2	66.7
Tcba Today ML2020 Semi Finals	.180	.252	.339	10	629	113	24	2	24	64	6.4	168	56	102	19	2	90.5

## U-TCBA21 - Tcba Today ML2020 Semi Finals - Club Fielding

4 Teams	FLD	G	PO	Α	Е	DP	TP	PB	OSB	ocs	OSBP	OSBA	DER	UER	UERP
Waukesha Freemen	1.000	5	126	36	0	0	0	0	10	0	100.0	2.143	.776	0	.0
Fargo Fungoes	.989	5	132	47	2	1	0	0	2	0	100.0	.409	.770	1	7.1
Eastport Athletics	.983	5	135	43	3	3	0	1	3	0	100.0	.600	.750	0	.0
Farmington Rats	.968	5	134	46	6	4	0	0	4	2	66.7	.806	.826	5	26.3
Tcba Today ML2020 Semi Finals	.985	10	527	172	11	8	0	1	19	2	90.5	.973	.780	6	9.4

## U-TCBA21 - Tcba Today ML2020 Semi Finals - Club Pitching

4 Teams	ERA	G	CG	SHO	QS	SV	IP	н	R	ER	HR	SO	BB	HB	WP	BK	OBA
Fargo Fungoes	2.66	5	1	0	0	3	44.0	27	14	13	4	46	16	2	0	0	.174
Eastport Athletics	2.80	5	0	0	0	2	45.0	33	14	14	6	43	12	0	1	0	.202
Farmington Rats	2.82	5	0	0	3	0	44.2	24	19	14	9	37	14	3	0	0	.153
Waukesha Freemen	3.64	5	0	0	5	0	42.0	29	17	17	5	42	14	0	0	0	.188
Tcba Today ML2020 Semi Finals	2.97	10	1	0	8	5	175.2	113	64	58	24	168	56	5	1	0	.180

	The 10 players best Wins -			
Name	Tm	Lg	W - L	PCT
DARVISH, Y.	FF	T20	1-0	1.000
DAVIES, Z.	WA	T20	1-0	1.000
HENDRICKS, K.	FF	T20	1-0	1.000
KELLY, M.	FR	T20	1-0	1.000
MAEDA, K.	FF	T20	1-0	1.000
POMERANZ, D.	FF	T20	1-0	1.000
SCRUBB, A.	EA	T20	1-0	1.000
SHEFFIELD, J.	EA	T20	1-0	1.000
SHERRIFF, R.	EA	T20	1-0	1.000
THIELBAR, C.	EA	T20	1-0	1.000

lo	The 10 players west Earned R			
Name	Tm	Lg	ERA	IP
MAEDA, K.	FF	T20	.00	5.0
HILL, R.	FR	T20	1.29	7.0
HENDRICKS, K.	FF	T20	1.74	10.1
DARVISH, Y.	FF	T20	1.80	5.0
FRIED, M.	FR	T20	1.86	9.2
DAVIES, Z.	WA	T20	2.25	12.0
KELLY, M.	FR	T20	2.45	7.1
SHEFFIELD, J.	EA	T20	2.70	10.0
BURNES, C.	WA	T20	3.00	6.0
URIAS. J.	WA	T20	3.00	6.0

	he 11 player: nost Innings			
Name	Tm	Lg	IP	G
DAVIES, Z.	WA	T20	12.0	2
HENDRICKS, K.	FF	T20	10.1	2
SHEFFIELD, J.	EA	T20	10.0	2
FRIED, M.	FR	T20	9.2	2
FLEMING, J.	FF	T20	8.0	1
KELLY, M.	FR	T20	7.1	1
BASSITT, C.	WA	T20	7.0	1
HILL, R.	FR	T20	7.0	1
3 players tied at 6.0				

The 16 players with the most Games Started					
Tm	Lg	GS	IP-s		
WA	T20	2	12.0		
FF	T20	2	10.1		
EA	T20	2	10.0		
FR	T20	2	9.2		
	most Games Tm WA FF EA	most Games Started Tm Lg WA T20 FF T20 EA T20	most Games Started Tm Lg GS WA T20 2 FF T20 2 EA T20 2		

	The 10 players highest Win Pe			
Name	Tm	Lg	PCT	DEC
DARVISH, Y.	FF	T20	1.000	1
DAVIES, Z.	WA	T20	1.000	1
HENDRICKS, K.	FF	T20	1.000	1
KELLY, M.	FR	T20	1.000	1
MAEDA, K.	FF	T20	1.000	1
POMERANZ, D.	FF	T20	1.000	1
SCRUBB, A.	EA	T20	1.000	1
SHEFFIELD, J.	EA	T20	1.000	1
SHERRIFF, R.	EA	T20	1.000	1
THIELBAR, C.	EA	T20	1.000	1

Name	Tm	Lg	ERPT	IF
MAEDA, K.	FF	T20	1.7	5.0
HENDRICKS, K.	FF	T20	1.4	10.1
HILL, R.	FR	T20	1.3	7.0
FRIED, M.	FR	T20	1.2	9.2
DAVIES, Z.	WA	T20	1.0	12.0
DARVISH, Y.	FF	T20	.7	5.0
KELLY, M.	FR	T20	.4	7.1
SHEFFIELD, J.	EA	T20	.3	10.0
BURNES, C.	WA	T20	0	6.0
URIAS, J.	WA	T20	0	6.0

	e 11 players	s with the latting Avera	ige	
Name	Tm	Lg	OBA	IP
GREENE, S.	EA	T20	.000	4.0
O'DAY, D.	FF	T20	.000	4.0
POMERANZ, D.	FF	T20	.000	2.2
CISNERO, J.	EA	T20	.000	1.1
HILL, R.	FR	T20	.045	7.0
FERGUSON, C.	WA	T20	.077	4.0
SHERRIFF, R.	EA	T20	.083	3.2
HENDRICKS, K.	FF	T20	.088	10.1
ANDERSON, N.	EA	T20	.091	3.0
2 players tied at 0.100				

The 16 players with the most Quality Starts				
Name	Tm	Lg	QS	GS
DAVIES, Z.	WA	T20	2	2
BASSITT, C.	WA	T20	1	1
BURNES, C.	WA	T20	1	1
HILL, R.	FR	T20	1	1
KELLY, M.	FR	T20	1	1
URIAS, J.	WA	T20	1	1
FRIED, M.	FR	T20	1	2
9 players tied at 0				

	The 16 player most Comple				т	he 16 player most Shu			
Name	Tm	Lg	CG	GS	Name	Tm	Lg	SHO	GS
FLEMING, J. 15 players tied at 0	FF	T20	1	1	16 players tied at 0				

U-TCBA21 - Tcba Tc	day ML2020	Semi Finals	s - Pitching Le	aders
least 0	The 10 player		ninas	
Name	Tm	Lg	SUP/9	IP-s
MAEDA, K.	FF	T20	.0	5.0
BASSITT, C.	WA	T20	1.3	7.0
HILL, R.	FR	T20	1.3	7.0
BURNES, C.	WA	T20	1.5	6.0
URIAS, J.	WA	T20	1.5	6.0
McKENZIE, T.	EA	T20	1.8	5.0
FRIED, M.	FR	T20	1.9	9.2
FLEMING, J.	FF	T20	2.3	8.0
HENDRICKS, K.	FF	T20	3.5	10.1
DARVISH, Y.	FF	T20	3.6	5.0

	The 12 players most Strik			
Name	Tm	Lg	SO	IP
MAEDA, K.	FF	T20	10	5.0
BURNES, C.	WA	T20	9	6.0
McKENZIE, T.	EA	T20	8	5.0
URIAS, J.	WA	T20	8	6.0
FLEMING, J.	FF	T20	8	8.0
SHEFFIELD, J.	EA	T20	8	10.0
HENDRICKS, K.	FF	T20	8	10.1
DAVIES, Z.	WA	T20	8	12.0
4 players tied at 7				

lowest Ba	The 10 players serunners Per		Starting	
Name	Tm	Lg	BR/9-s	IP-s
HILL, R.	FR	T20	2.6	7.0
HENDRICKS, K.	FF	T20	4.4	10.1
BURNES, C.	WA	T20	6.0	6.0
DAVIES, Z.	WA	T20	6.8	12.0
FIERS, M.	EA	T20	7.2	5.0
MAEDA, K.	FF	T20	7.2	5.0
KELLY, M.	FR	T20	7.4	7.1
BASSITT, C.	WA	T20	10.3	7.0
KERSHAW, C.	FR	T20	10.5	6.0
DARVISH, Y.	FF	T20	10.8	5.0

Name	Tm	1 a	H/9-s	IP-s
HILL, R.	FR	<u>Lg</u> T20	1.3	7.0
HENDRICKS, K.	FF	T20	2.6	10.1
DARVISH, Y.	FF	T20	3.6	5.0
KELLY, M.	FR	T20	3.7	7.1
DAVIES, Z.	WA	T20	4.5	12.0
BURNES, C.	WA	T20	4.5	6.0
BASSITT, C.	WA	T20	5.1	7.0
MAEDA, K.	FF	T20	5.4	5.0
KERSHAW, C.	FR	T20	6.0	6.0
FRIED, M.	FR	T20	6.5	9.2

The 10 players with the most Offensive Support Per 9 Innings						
Name	Tm	Lg	SUP/9			
KELLY, M.	FR	T20	8.6			
DAVIES, Z.	WA	T20	6.0			
FIERS, M.	EA	T20	5.4			
KERSHAW, C.	FR	T20	4.5			
SHEFFIELD, J.	EA	T20	4.5			
DARVISH, Y.	FF	T20	3.6			
HENDRICKS, K.	FF	T20	3.5			
FLEMING, J.	FF	T20	2.3			
FRIED, M.	FR	T20	1.9			
McKENZIE, T.	EA	T20	1.8			

The 10 players with the highest Strikeouts Per 9 Innings, Starting					
Name	Tm	Lg	SO/9-s		
MAEDA, K.	FF	T20	18.0		
McKENZIE, T.	EA	T20	14.4		
BURNES, C.	WA	T20	13.5		
DARVISH, Y.	FF	T20	12.6		
URIAS, J.	WA	T20	12.0		
FLEMING, J.	FF	T20	9.0		
HILL, R.	FR	T20	9.0		
FIERS, M.	EA	T20	9.0		
KERSHAW, C.	FR	T20	7.5		
KELLY, M.	FR	T20	7.4		

	he 11 players erunners Pe		Starting
Name	Tm	Lg	BR/9-s
McKENZIE, T.	EA	T20	19.8
FLEMING, J.	FF	T20	16.9
URIAS, J.	WA	T20	13.5
SHEFFIELD, J.	EA	T20	12.6
FRIED, M.	FR	T20	11.2
DARVISH, Y.	FF	T20	10.8
KERSHAW, C.	FR	T20	10.5
BASSITT, C.	WA	T20	10.3
KELLY, M.	FR	T20	7.4
2 players tied at 7.2			

Tm	Lg	H/9-s
EA	T20	16.2
FF	T20	13.5
EA	T20	8.1
WA	T20	7.5
EA	T20	7.2
FR	T20	6.5
FR	T20	6.0
FF	T20	5.4
WA	T20	5.1
	EA FF EA WA EA FR FR FF	EA         T20           FF         T20           EA         T20           WA         T20           EA         T20           FR         T20           FR         T20           FR         T20           FF         T20

	The 10 players highest Batting					The 10 player highest Sluggi					The 19 players most Runs					The 15 player most Runs E			
ame	Tm	Lg	AVG	PA	Name	Tm	Lg	SLG	PA	Name SWANSON, D.	Tm	<u>Lg</u> T20	R	PA 18	Name SWANSON, D.	EA	Lg T20	RBI	F
REZ, S.	FR	T20	.381	21	SWANSON, D.	EA	T20	.875	18	STEVENSON, A.	FF	T20	4	9	YELICH, C.	WA	T20	5	
OSSMAN, R.	FF	T20	.316	20	HOSMER, E.	FR	T20	.765	17	BERTI, J.	EA	T20	4	19	CANDELARIO, J.	EA	T20	5	
NDELARIO, J.	EA	T20	.300	21	NUNEZ, R.	EA	T20	.706	17	BELT, B.	WA	T20	4	20	HOSMER, E.	FR	T20	4	
.T, B.	WA	T20	.286	20	CANDELARIO, J.	EA	T20	.700	21	WALSH, J. HOSMER, E.	FF FR	T20	3	9 17	NUNEZ, R.	EA	T20 T20	4	
ANSON, D.	EA	T20	.250	18	YELICH, C.	WA	T20	.625	17	NUNEZ, R.	EA	T20 T20	3	17	CRUZ, N. GREGORIUS, D.	FF	T20	4	
ICH, C.	WA	T20	.250	17	BELT, B.	WA	T20	.571	20	CANDELARIO, J.	EA	T20	3	21	GROSSMAN, R.	FF	T20	3	
GIO, C.	WA	T20	.235	20	CRUZ, N.	FR	T20	.529	20	PEREZ, S.	FR	T20	3	21	7 players tied at 2				
EGMAN, A.	FR	T20	.235	18	PEREZ, S.	FR	T20	.524	21	10 players tied at 2					1.000 (\$ 000 (1.000) (0.000)				
SMER, E.	FR	T20	.235	17	GROSSMAN, R.	FF	T20	.474	20					_					
LA, A.	FF	T20	.222	20	BREGMAN, A.	FR	T20	.471	18		The 15 players most H					The 15 player most Do			
	The 10 players					The 10 player		_		Name	Tm	Lg	н	PA	Name	Tm	Lg	2B	
hi	ighest On Base	Percentage				most Runs	Created			PEREZ, S.	FR	T20	8	21	GREGORIUS, D.	FF	T20	3	
										GROSSMAN, R.	FF	T20	6	20	STANTON, G.	FF	T20	2	
ne	Tm	Lg	OBP	PA	Name	Tm	Lg	RC	PA	CANDELARIO, J. STEVENSON, A.	EA	T20 T20	6	21	STEVENSON, A. BREGMAN, A.	FF FR	T20 T20	2	
.т, в.	WA	T20	.500	20	STEVENSON, A.	FF	T20	6.8	9	11 players tied at 4		120	5	9	BIGGIO, C.	WA	T20	2	
REZ, S.	FR	T20	.381	21	CANDELARIO, J.	EA	T20	4.8	21	players and at 4					NOLA, A.	FF	T20	2	
GIO, C.	WA	T20	.350	20	GROSSMAN, R.	FF	T20	4.3	20						CANDELARIO, J.	EA	T20	2	
OSSMAN, R.	FF	T20	.350	20	BELT, B.	WA	T20	4.3	20						GRISHAM, T.	EA	T20	2	
NDELARIO, J.	EA	T20	.333	21	PEREZ, S.	FR	T20	4.2	21						7 players tied at 1				
ANSON, D.	EA	T20	.333	18	KELLY, C.	WA	T20	4.1	15		The 70 players	with the	_		18	The 15 player	e with the	_	
JZ, N.	FR	T20	.300	20	SWANSON, D.	EA	T20	4.0	18		most Tri					most Home			
.A, A.	FF	T20	.300	20	YELICH, C.	WA	T20	3.0	17		most m				1.6	inost nom			
ICH, C.	WA	T20	.294	17	CRUZ, N.	FR	T20	2.9	20	Name	Tm	Lg	3B	PA	Name	Tm	Lg	HR	
EGMAN, A.	FR	T20	.278	18	BIGGIO, C.	WA	T20	2.4	20	BREGMAN, A.	FR	T20	1	18	HOSMER, E.	FR	T20	3	
					1				_	MONDESI, A.	FR	T20	1	22	NUNEZ, R.	EA	T20	3	
	The 10 players					The 18 player				68 players tied at 0					SWANSON, D. YELICH, C.	EA WA	T20 T20	3	
lor	ngest Hitting St	reak Current			loi	igest Hitting S	treak Season								CRUZ, N.	FR	T20	2	
200					Manage		1.0	-							CANDELARIO, J.	EA	T20	2	
ne	Tm FR	Lg	<u>G</u>	PA	Name PEREZ, S.	Tm FR	Lg	<u> </u>	PA						9 players tied at 1				
REZ, S. EGORIUS, D.	FR	T20 T20		21	PEREZ, S. BIGGIO, C.		T20	5	21						10				
EGORIUS, D. EGMAN, A.	FF	T20	3	15 18	GREGORIUS, D.	WA	T20 T20	4	20 15		The 14 players most Wa					The 10 player most Strik			
OSSMAN, A.	FF	T20	3	20		FR	T20	5	15		most wa	anks			Wa	most still	cours		-
					BREGMAN, A.			3		Name	Tm	Lg	BB	PA	Name	Tm	Lg	so	
RLSON, D.	WA	T20	2	8	BERTI, J.	EA	T20	3	19	BELT. B.	WA			20	SPRINGER, G.	FR	T20		_

1	GROSSMAN, R.	FF	120	3	20	DREGMAN, A.	FK
I	CARLSON, D.	WA	T20	2	8	BERTI, J.	EA
I	RUIZ, R.	WA	T20	2	8	GROSSMAN, R.	FF
I	GALVIS, F.	FR	T20	2	12	NOLA, A.	FF
I	NUNEZ, R.	EA	T20	2	17	11 players tied at 2	
I	CANDELARIO, J.	EA	T20	2	21	CONTRACTOR DOLLARS	
	MONDESI, A.	FR	T20	2	22		
		he 11 players highest Total					The 10 players most Runs Con
	Name	Tm	Lg	ТА	PA	Name	Tm
I	BELT, B.	WA	T20	1.273	20	SWANSON, D.	EA
I	GROSSMAN, R.	FF	T20	1.231	20	BELT, B.	WA
I	SWANSON, D.	EA	T20	1.231	18	GROSSMAN, R.	FF
I	CANDELARIO, J.	EA	T20	1.071	21	CANDELARIO, J.	EA
I	HOSMER, E.	FR	T20	.929	17	HOSMER, E.	FR
I	YELICH, C.	WA	T20	.917	17	PEREZ, S.	FR
I	CRUZ, N.	FR	T20	.857	20	YELICH, C.	WA
	PEREZ, S.	FR	T20	.846	21	CRUZ, N.	FR
	NUNEZ, R.	EA	T20	.800	17	NUNEZ, R.	EA
1							

2 players tied at 0.692

PA	Name	Tm	Lg	RCON	PA	
20	SWANSON, D.	EA		2.7	18	
			Contraction of the second			12-19 DM No Selections Made
20	BELT, B.	WA	T20	2.6	20	
18	GROSSMAN, R.	FF	T20	2.6	20	
21	CANDELARIO, J.	EA	T20	2.1	21	
17	HOSMER, E.	FR	T20	1.4	17	
17	PEREZ, S.	FR	T20	1.4	21	<b>Offensiv</b>
20	YELICH, C.	WA	T20	1.1	17	0 11 0 11 0 1
21	CRUZ, N.	FR	T20	.8	20	
17	NUNEZ, R.	EA	T20	.7	17	
	BIGGIO, C.	WA	T20	.3	20	

T20

T20

with the ntributed

3

3

20

20

Name BELT, B. OZUNA, M. CANHA, M. BIGGIO, C.

CRUZ, N. MONDESI, A.

8 players tied at 2

Lg T20 T20 T20

T20 T20

T20

Tm WA EA FR WA FR FR

4

3

3

3

3

Name SPRINGER, G. YELICH, C. SWANSON, D.

BIGGIO, C. MONCADA, Y. GARCIA, L. JUDGE, A.

GREGORIUS, D.

PEREZ, S.

CRUZ, N.

<b>Offensive Leaders for the Semi-Fir</b>
---

8

7

6

6

6

6

5

5 

Tm FR WA EA WA FF WA EA FR FR FR

20





Fargo Fungoes at Eastport Athletics																										83
Team		1	2	3		4	5	6		7	8	9		R	H		E		LO	3 D	Ρ					- 1
Fargo Fungoes		0	0	0		0	3	C	)	0	0	0		3	6		0				0					
Eastport Athletics		0	0	0		1	1	C	)	2	0			4	5		0			2	0					_ 1
								En	-	Euro	0000	10-	ma	1)												_
				-	-				-		goes					CU	CF.	CD	<u> </u>	200	41/0	200	•	-		
NAME	FT		A	B	R				3B			SO			HBP		-		CS (		AVG	PO	A		DP	РВ
T. LOCASTRO, cf				5	1	1	2	0	0	1	4	2	0	0	0	0	0	0	0	0	.200	3	0	0	0	- 1
R. GROSSMAN, If				4	1	2	0	2	0	0	4	0	0	0	0	0	0	0	0	0	.500	0	0	0	0	0
A. NOLA, C				4	0	0	0	0	0	0	0		2	0	0	0	0	0	0	0	.000	10	0	0	0	0
G. STANTON, rf				2	0	1 0	1 0	0	0	0	1	1 0	0	0	0	0	0	1	0	0	.500	1	0	0	0	- 1
K. KIERMAIER, pr				0	0	0	0	0	0	0	0	0	0	0	0	0	0	0	0	0	- 0	U	U	0	0	
B. SUTER, p E. RIOS, 3b				4	0	1	0	1	0	0	2	2	0	0	0	0	0	0	0	0	.250	1	3	0	0	
				4	0	0	0	0	0	0	0	1	1	0	0	0	0	0	0	0	.000	7	0	0	0	
T. FRANCE, 1b				3	0	0	0	0	0	0	0	1	0	0	0	0	0	0	0	0	.000	1	3	0	0	
D. FLETCHER, 2b D. GREGORIUS, ss				4	0	0	0	0	0	0	0	1	0	0	0	0	0	0	0	0	.000	1	0	0	0	
A				2	1	1	0	0	0	0	1	0	1	0	0	0	0	0	0	0	.500	1	0	0	0	
Y. DARVISH, p A. STEVENSON, rf				2	0	0	0	0	0	0	0	0	0	0	0	0	0	0	0	0	.000	0	0	0	0	
Totals			-	13	3	6	3	3	0	1	12	8	4	0	0	0	0	1	0	0	.000	U	U	0	0	
Totals			-	5	2	0	2	2	0	Т	12	0	-	U	U					U						
NAME	FT	GS		[P	Н				3B			SO		IBB	HB		SF			IR	ERA					
Y. DARVISH, L, 0-1		5	59 7		5	4	4	3	0	2	27	9	1	0	0	0	0	1	0	0	5.14	0	0	0	0	
B. SUTER			_	.0	0	0	0	0	0	0	3	0	0	0	0	0	0	0	0	0	.00	0	0	0	0	_
Totals			8	.0	5	4	4	3	0	2	30	9	1	0	0	0	0	1	0	0		24	6	0	0	0
								East	tpor	t Atl	nletic	s (0	Gam	e 1)												
NAME	FT		A	в	R	Н			3B			SO		IBB	HBP	SH	SF	SB	CS (	GDP	AVG	PO	А	Е	DP	PB
T. GRISHAM, cf				4	0	0	0	0	0	0	0	1	0	0	0	0	0	0	0	0	.000	1	0	0	0	
A. KNAPP, c				4	1	1	0	1	0	0	2	1	0	0	0	0	0	0	0	0	.250	11	0	0	0	0
M. OZUNA, If				3	0	1	1	1	0	0	2	1	1	0	0	0	0	0	0	0	.333	4	0	0	0	
N. ANDERSON, p				0	0	0	0	0	0	0	0	0	0	0	0	0	0	0	0	0						
J. CANDELARIO, 3b				3	0	0	0	0	0	0	0	2	0	0	0	0	0	0	0	0	.000	0	0	0	0	
K. CALHOUN, rf-lf				3	0	0	0	0	0	0	0	0	0	0	0	0	0	0	0	0	.000	2	0	0	0	
J. BERTI, 2b				3	1	1	1	0	0	1	4	0	0	0	0	0	0	0	0	0	.333	2	3	0	0	
D. SWANSON, ss				3	1	1	0	1	0	0	2	1	0	0	0	0	0	0	0	0	.333	1	1	0	0	
R. NUNEZ, 1b				3	1	1	2	0	0	1	4	1	0	0	0	0	0	0	0	0	.333	4	1	0	0	
B. SNELL, p				1	0	0	0	0	0	0	0	1	0	0	0	0	0	0	0	0	.000					
J. CISNERO, p				0	0	0	0	0	0	0	0	0	0	0	0	0	0	0	0	0						- 1
N. GOODRUM, ph				1	0	0	0	0	0	0	0	1	0	0	0	0	0	0	0	0	.000	0	0	0	0	- 1
S. GREENE, p				0	0	0	0	0	0	0	0	0	0	0	0	0	0	0	0	0	-					- 1
L. GUILLORME, ph				1	0	0	0	0	0	0	0	0	0	0	0	0	0	0	0	0	.000	0	0	0	0	- 1
A. SCRUBB, p				0	0	0	0	0	0	0	0	0	0	0	0	0	0	0	0	0	· · · · · ·					
R. SHERRIFF, p				0	0	0	0	0	0	0	0	0	0	0	0	0	0	0	0	0	-					
A. JUDGE, rf				0	0	0	0	0	0	0	0	0	0	0	0	0	0	0	0	0	-	1	0	0	0	
Totals			2	9	4	5	4	3	0	2	14	9	1	0	0	0	0	0	0	0						
NAME	FT	GS	SC 1	[P	н	R	ER	2B	3B	HR	BF	SO	BB	IBB	HB	SH	SF	WP	вк	IR	ERA					- 1
B. SNELL			41 4.		6	3	3	3	0	1	22	5	3	0	0	0	0	0	0	0	6.23	0	0	0	0	
J. CISNERO				2	0	0	0	0	0	0	2	1	0	0	0	0	0	0	0	1	.00	0	0	0	0	
S. GREENE, W, 1-0			2.	.0	0	0	0	0	0	0	6	1	0	0	0	0	0	0	0	0	.00	1	1	0	0	
A. SCRUBB, SOP H, 1				.1	0	0	0	0	0	0	2	1	1	0	0	0	0	0	0	0	.00	0	0	0	0	
R. SHERRIFF, SOP H, 1				2	0	0	0	0	0	0	2	0	0	0	0	0	0	0	0	1	.00	0	0	0	0	
N. ANDERSON, SOP S, 1			1.		0	0	0	0	0	0	3	0	0	0	0	0	0	0	0	0	.00	0	0	0	0	
Totals			9	.0	6	3	3	3	0	1	37	8	4	0	0	0	0	0	0	2		27	6	0	0	0

Yu Darvish allows only five hits, but all are for extra bases, including a 7<sup>th</sup> inning 2-run home run by Renalto Nunez to leap frog the Athletics to

victory.

# G A M E



Team         1         2         3         4         5         6         7         8         9         10         R         H         E         LOB         Description           Eargo Fungoes         4         0         0         0         0         1         1         0         0         1         1         0	Pargo Fungoes at Eastport Athletics																							
Fartop Changes         4         0         0         0         0         0         1         1         0         0         0         1	Team		1	2	3	4	5	6	7	8	9	10		R	н	E		LOB	DP					
NAME         FT         AB R         REG 2 GUP         AV         PP           NAME         FT         AB         R MEB 2 BB HP         SH SP SB CS GUP         AV         P         P           NAME         FT         AB         R MEB 2 B         P         SB CS GUP         AV         O         0	Fargo Fungoes		4	0	0	0	0	0	0	0	2	1		7	10				0					
NAME       PI       A.B.       N. HREI       23       BH.       TB SO       BE       LS P. SP.       SS.       CS. C.S. DO       N.       D.       N.       D.       D. <th>Eastport Athletics</th> <th></th> <th>1</th> <th>1</th> <th>2</th> <th>0</th> <th>0</th> <th>1</th> <th>0</th> <th>0</th> <th>1</th> <th>3</th> <th></th> <th>9</th> <th>12</th> <th>1</th> <th></th> <th>7</th> <th>1</th> <th></th> <th></th> <th></th> <th></th> <th></th>	Eastport Athletics		1	1	2	0	0	1	0	0	1	3		9	12	1		7	1					
NAME       PI       A.B.       N. HREI       23       BH.       TB SO       BE       LS P. SP.       SS.       CS. C.S. DO       N.       D.       N.       D.       D. <td></td> <td></td> <td></td> <td></td> <td></td> <td></td> <td>F</td> <td>argo</td> <td>Fund</td> <td>oes (C</td> <td>Same</td> <td>e 2)</td> <td></td>							F	argo	Fund	oes (C	Same	e 2)												
T. LOCASTRO, cf       5       0	NAME	FT	£		AB I	R H							IBB	HBP :	SH SF	SB C	S GI	DP A	VG	PO	А	ΕI	DP F	в
A. NOLA, c       4       1       0       0       0       0       1       0	T. LOCASTRO, cf							0	0 0											1				
K. KLERMAIER, pr         0         1         0												-												
C. SISCO, c STANTON, rf F. RIOS, 3b S. TANTON, rf F. RIOS, 3b S. TANTON, rf F. RIOS, 3b S. TANTON, rf S. CRICHTON, p J. HAHN, p O. 0 O. 0												-							000		1000			1
G. STANTON, rf E. RIOS, 3b 4 5 7 1 3 1 1 1 0 0 4 7 2 2 5 0 0 0												-		-					-					~
E. RIOS, 3b																			- 71					0
T, FRAMCE, Ib         3         0         1         0         <																								
S. CRICHTON, p       0													-											
A. STEVÉNSON, ph       0       1       0					0	0 0					0	0	0	0	0 0				-	12.51	121	6.1	100	- 1
D. POMERANZ, P D. O'DA', P O. 0 0 0 0 0 0 0 0 0 0 0 0 0 0 0 0 0 0 0	J. HAHN, p				0	0 0	0	0	0 0	0	0	0	0	0	0 0	0 (	0	0	-					
D. ODAY, p         O <tho< td=""><td></td><td></td><td></td><td></td><td></td><td></td><td></td><td></td><td></td><td></td><td></td><td></td><td></td><td></td><td></td><td></td><td></td><td></td><td>000</td><td>0</td><td>0</td><td>0</td><td>0</td><td>- 1</td></tho<>																			000	0	0	0	0	- 1
M.MOKCÁDA, ph         I         I         O         <																			-					- 1
B. SUTER, p       0 <th< td=""><td></td><td></td><td></td><td></td><td></td><td></td><td></td><td></td><td></td><td></td><td></td><td></td><td></td><td></td><td></td><td></td><td></td><td></td><td>-</td><td>0</td><td>0</td><td>0</td><td>0</td><td></td></th<>																			-	0	0	0	0	
D. FLETCHÉR, 2D       5       0       1       0     <													100						000	U	U	0	U	
D. GRECORLUS, SS       3       0       1       1       0       0       1       0												-	-	~					111	1	1	0	0	
K. MAEDA, p         2         0 <th< td=""><td></td><td></td><td></td><td></td><td></td><td></td><td></td><td></td><td></td><td></td><td></td><td></td><td></td><td>0</td><td></td><td></td><td></td><td></td><td></td><td></td><td></td><td></td><td></td><td></td></th<>														0										
Totals         39         7         10         7         1         2         1         7         3         1         1         0         0         2         1         1           NAME         FT         G SC         IP         H         R         ER         28         18         HB         SO         0 <td></td> <td></td> <td></td> <td></td> <td>2</td> <td>0 0</td> <td>0</td> <td>0</td> <td>0 0</td> <td>0</td> <td>1</td> <td>0</td> <td>0</td> <td>0</td> <td>0 0</td> <td>0 (</td> <td>0</td> <td></td> <td></td> <td></td> <td></td> <td></td> <td></td> <td></td>					2	0 0	0	0	0 0	0	1	0	0	0	0 0	0 (	0							
NAME         FT         G SC         IP         H         R ER         28         3B         HR         BF SO         BB         IB         HB SH         SF WP         EK         IR         ERA           K. MAEDA         365.0         7         5         4         2         0 <td></td> <td></td> <td></td> <td>_</td> <td></td> <td>000</td> <td>4</td> <td>0</td> <td>0</td> <td>0</td> <td></td>				_															000	4	0	0	0	
K. MAEDA       36 5.0       7       5       4       2       0       1       0       <	Totals				39	7 10	7	1	0 2	17	7	3	1	1	0 0	) 2	1	1						
S. CRICHTON       2.0       <	NAME	FT	G	SC	IP I	H R	ER	2B 3	3B HR	BF	SO	BB	IBB	HB :	SH SI	WPE	ЗK	IR I	ERA					
J. HAIN       1.0       1       0	K. MAEDA											2												
D. POMERANZ, SOP B5, 1 D. POMERANZ, SOP B5, 1 D. POMERANZ, SOP B5, 1 D. POMERANZ, SOP B5, 1; L, 0-1 D. 2 10 0 10 0 1 0 0 1 0 0 0 0 0 0 0 0 0 0																								
D. O'DAY, SOP BS, 1, L, 0-1 B. SUTER, SOP BS, 1, L, 0-1 C. Totals D. 20 AV, SOP BS, 1, L, 0-1 C. Totals D. 20 AV, SOP BS, 1, L, 0-1 C. Totals D. 20 AV, SOP BS, 1, L, 0-1 C. Totals D. 20 AV, SOP BS, 1, L, 0-1 C. Totals D. 20 AV, SOP BS, 1, L, 0-1 C. Totals D. 20 AV, SOP BS, 1, L, 0-1 C. Totals D. 20 AV, SOP BS, 1, L, 0-1 C. Totals D. 20 AV, SOP BS, 1, L, 0-1 C. Totals D. 20 AV, SOP BS, 1, L, 0-1 C. Totals D. 20 AV, SOP BS, 1, L, 0-1 D. 20 AV, SOP BS, 1, L, 0-1 C. Totals D. 20 AV, SOP BS, 1, L, 0-1 C. TOTALS D. 20 AV, SOP BS, 1, L, 0-1 C. TOTALS D. 20 AV, SOP BS, 1, L, 0-1 C. TOTALS D. 20 AV, SOP BS, 1, L, 0-1 C. TOTALS D. 20 AV, SOP BS, 1, L, 0-1 C. TOTALS D. 20 AV, SOP BS, 1, L, 0-1 C. TOTALS D. 20 AV, SOP BS, 1, L, 0-1 C. TOTALS D. 20 AV, SOP BS, 1, L, 0-1 C. TOTALS D. 20 AV, SOP BS, 1, L, 0-1 C. TOTALS D. 20 AV, SOP BS, 1, L, 0-1 C. TOTALS D. 20 AV, SOP BS, 1, L, 0-1 C. TOTALS D. 20 AV, SOP BS, 1, L, 0-1 C. TOTALS D. 20 AV, SOP BS, 1, L, 0-1 C. TOTALS D. 20 AV, SOP BS, 1, L, 0-1 C. TOTALS D. 20 AV, SOP BS, 1, L, 0-1 C. TOTALS D. 20 AV, SOP BS, 1, L, 0-1 C. TOTALS D. 20 AV, SOP BS, 1, L, 0-1 C. TOTALS D. 20 AV, SOP BS, 1, L, 0-1 C. TOTALS D. 20 AV, SOP BS, 1, L, 0-1 C. TOTALS D. 20 AV, SOP				1								-						-						
B. SUTER, SOP BS, 1; L, 0-1 Totals           2         2         3         1         0         1         5         1         0         0         0         0         1         0												-												
Totals         9.2         12         9         8         4         0         2         45         7         3         0         1         0         0         0         3         29         7         1         0         1           GRAND SLAM : F.RIOS         Eastport Atheters (Game 2)         Image for the set of																								
Introduction of the second s	Totals			9	.2 1	2 9	8	4	0 2	45	7	3	0	1	0 (	0 (	0	3	000000	29	7	1	0	1
NAME         FT         AB         R         HRBI         2B         3B         HR         TB         SO         BB         HBP         SF         SF         SE         CS         OD         A         E         P         P           T. GRISHAM, cf         5         2         2         0	GRAND SLAM : E. RIOS																							
NAME         FT         AB         R         HRBI         2B         3B         HR         TB         SO         BB         IBB         HB         SF         SF         SE         CG         D         A         E         D         P           T. GRISHAM, cf         5         2         2         0	Pargo Fungoes at Eastport Athletics																					e		83
T. GRSHAM, cf       5       2       2       0       0       0       2       2       0       <				_				and the second			a second second second		)									_		
A. KNAPP, c       5       0 <td< td=""><td></td><td>FT</td><td></td><td>/</td><td></td><td></td><td></td><td></td><td></td><td></td><td></td><td></td><td></td><td></td><td></td><td></td><td></td><td></td><td></td><td></td><td></td><td></td><td></td><td>B</td></td<>		FT		/																				B
M. OZUNA, If       4       2       2       0       1       0       0       3       1       0 <t< td=""><td></td><td></td><td></td><td></td><td></td><td></td><td></td><td></td><td></td><td></td><td></td><td></td><td></td><td></td><td></td><td></td><td></td><td></td><td></td><td></td><td></td><td></td><td></td><td>0</td></t<>																								0
N. ANDERSON, p       0																								0
1. MCCANN, pn       1       0       1       1       1       0       0       2       0       <																			-		100		10000	
J. CISNERO, p       0       <					0	0 0	0	0	0 0	0	0	0	0	0	0 0	0 (	0	0	-					
J. CANDELARIO, 3b       4       0       2       1       0       3       0       1       0												-	-	~					000	0	0	0	0	
A. JUDCE, rf       5       1       2       1       1       0       1       6       0 <t< td=""><td></td><td></td><td></td><td></td><td></td><td></td><td></td><td></td><td></td><td></td><td></td><td></td><td></td><td></td><td></td><td></td><td></td><td></td><td>-</td><td></td><td></td><td></td><td></td><td></td></t<>																			-					
N. GOOGRUM, pr       0       1       0																								
J. BERTI, Zb       3       1       2       0 <t< td=""><td></td><td></td><td></td><td></td><td></td><td></td><td></td><td></td><td></td><td></td><td></td><td></td><td></td><td></td><td></td><td></td><td></td><td></td><td></td><td></td><td></td><td></td><td></td><td></td></t<>																								
D. SMAXISON, SS 4 1 0 0 0 0 0 0 0 0 0 0 0 0 0 0 0 0 0 0	J. BERTI. 2b										-		-											
M. OLSON, 1b       1       0 <t< td=""><td></td><td></td><td></td><td></td><td>4</td><td></td><td>0</td><td></td><td></td><td></td><td>0</td><td></td><td>0</td><td>1</td><td></td><td></td><td></td><td></td><td></td><td></td><td></td><td></td><td>1</td><td></td></t<>					4		0				0		0	1									1	
J. SHEFFIELD, p       2       0																								
P. VALDEZ, p       0 <t< td=""><td></td><td></td><td></td><td></td><td></td><td></td><td></td><td></td><td></td><td></td><td></td><td></td><td>-</td><td></td><td></td><td></td><td></td><td></td><td></td><td>3</td><td>0</td><td>0</td><td>0</td><td></td></t<>													-							3	0	0	0	
L. GUILLOŘME, ph       1       0																			000					
A. SCRUBB, p       0 <t< td=""><td></td><td></td><td></td><td></td><td></td><td></td><td></td><td></td><td></td><td></td><td></td><td></td><td></td><td></td><td></td><td></td><td></td><td></td><td>200</td><td>0</td><td>0</td><td>0</td><td>0</td><td></td></t<>																			200	0	0	0	0	
C. THIELBAR, p       0												-								U	U	0	0	
K. CALHOUN, ph-If Totals       2       1       1       3       0       0       1       4       0 </td <td></td> <td>-</td> <td></td> <td></td> <td></td> <td></td> <td></td>																			-					
Totals       41       9       12       8       4       0       2       22       7       3       0       1       0       0       3       0       0         NAME       FT       GSC       IP       H       R       R       28       3B       H       BF       SOB       IBB       HB       SH SH       SF       WP       BK       IR       ERA         J. SHEFFIELD       42       5.0       5       4       4       1       0       1       0	M. TAUCHMAN, If				0	0 0	0	0	0 0	0	0	0	0	0	0 0	0 (	0	0	-	0	0	0	0	
NAME         FT         G SC         IP         H         R         R         28         3B         HR         BF SO         BI         IBS         HS         SF WP         K         IR         ERA           J. SHEFFIELD         42         5.0         5         4         4         1         0         1         21         4         2         1         1         0																			200	1	0	0	0	
J. SHEFFIELD       42       5.0       5       4       4       1       0       1       21       4       2       1       1       0	Totals				41	9 12	8	4	0 2	22	7	3	0	1	0 0	) 3	0	0						
P. VALDEZ       1.0       0       0       0       0       3       1       0 <td< td=""><td>NAME</td><td>FT</td><td>G</td><td>SC</td><td>IP</td><td>HR</td><td>ER</td><td>2B</td><td>38 H</td><td>R BF</td><td>SO</td><td>BB</td><td>IBB</td><td>HB</td><td>SH S</td><td>FWP</td><td>BK</td><td>IR</td><td>ERA</td><td></td><td></td><td></td><td></td><td></td></td<>	NAME	FT	G	SC	IP	HR	ER	2B	38 H	R BF	SO	BB	IBB	HB	SH S	FWP	BK	IR	ERA					
A. SCRUBB, SOP       .0       1       0	J. SHEFFIELD																							
C. THIELBAR, SOP H, 1       2.0       0       0       0       0       6       2       0 <td>A service of the serv</td> <td></td>	A service of the serv																							
N. ANDERSON, SOP BS, 1         .1         2         2         0         0         1         4         0         1         0																		600						
R. SHERRIFF         .2         0 <t< td=""><td></td><td></td><td></td><td></td><td></td><td></td><td>-</td><td></td><td></td><td></td><td></td><td></td><td></td><td>~</td><td></td><td></td><td></td><td></td><td></td><td></td><td></td><td></td><td></td><td></td></t<>							-							~										
J. CISNERO, W, 1-0 1.0 2 1 0 0 0 0 6 0 0 0 0 0 0 0 0 0 0 0 0 0 0																								
									0	0 6								-						
	Totals			1	0.0	10 7	6	1	0	2 43	7	3	1	1	0	0 0	0	2		30	13	1	1	0

Edwin Rios hits a 1st inning Grand Slam Home run for the Fungoes, and adds a 9<sup>th</sup> inning solo shot but Eastport rallies in the bottom of the 9<sup>th</sup> to force extra innings.

Fargo scores in the top of the 10<sup>th</sup>, but pinch hitter Kole Calhoun delivers a 2-out 3-run walk-off home run to crush the Fungo hopes.



2



Eastport Athletics at Fargo Fungoes																									- (e	2
Team		1	2	3	5	4	5	6	5	7	8	9		R	н		Е		LOE	3 D	P					
Eastport Athletics		5	0	0		0	0	0	)	0	0	1		6	8		1		5	5	1					
Fargo Fungoes		0	0	0		2	2	0	)	0	1	0		5	8		1		4	1	0					
						E	ast	port	t At	hleti	cs (G	Sam	e 3)													
NAME	FT		A	В	R	HR	BI	2B	3B	HR	ΤВ	SO	BB	IBB	HBP S	SH S	SF S	SВ	CS (	GDP	AVG	PO	Α	Е	DP	PB
T. GRISHAM, cf				5	1	2	0	0	0	0	2	1	0	0	0	0	0	2	0	0	.286	0	0	0	0	
A. KNAPP, c				4	1	1	1	1	0	0	2	0	1	0	0	0	0	0	0	0	.154	13	0	0	0	0
M. OZUNA, If				3	1	1	2	0	0	1	4	0	1	0	0	0	0	0	0	0	.400	1	0	0	0	
N. ANDERSON, p				0	0	0	0	0	0	0	0	0	0	0	0	0	0	0	0	0	-					
J. CANDELARIO, 3b				4	1	1	1	0	0	1	4	0	0	0	0	0	0	0	0	0	.273	0	0	0	0	
K. CALHOUN, rf-lf				4	1	1	1	0	0	1	4	1	0	0	0	0	0	0	0	0	.222	2	0	0	0	
J. BERTI, 2b				4	0	0	0	0	0	0	0	1	0	0	0	0	0	0	0	0	.300	1	4	0	1	
D. SWANSON, ss				4	0	0	0	0	0	0	0	0	0	0	0	0	0	0	0	0	.091	2	1	0	1	
R. NUNEZ, 1b				2	0	1	0	0	0	0	1	0	1	0	0	0	0	0	0	0	.222	5	1	0	1	. 1
M. TAUCHMAN, pr				0	0	0	0	0	0	0	0	0	0	0	0	0	0	0	0	0	-	0	0	0	0	
M. OLSON, 1b				1	0	0	0	0	0	0	0	1	0	0	0	0	0	0	0	0	.000	3	0	0	0	
M. FIERS, p				2	0	0	0	0	0	0	0	0	0	0	0	0	0	0	0	0	.000					
P. VALDEZ, p				0	0	0	0	0	0	0	0	0	0	0	0	0	0	0	0	0	-					
L. GUILLORME, ph				0	0	0	0	0	0	0	0	0	0	0	0	1	0	0	0	0	.000	0	0	0	0	
C. THIELBAR, p				0	0	0	0	0	0	0	0	0	0	0	0	0	0	0	0	0	-					
S. GREENE, p				0	0	0	0	0	0	0	0	0	0	0	0	0	0	0	0	0	-					
A. JUDGE, ph-rf				1	1	1	1	0	0	1	4	0	0	0	0	0	0	0	0	0	.500	0	0	0	0	
Totals			3	34	6	8	6	1	0	4	21	4	3	0	0	1	0	2	0	0						
NAME	FT	G	SC	IP	н	R	ER	2B	3B	HR	BF	SO	BB	IBB	HB S	SH S	SF V	VP	BK	IR	ERA					
M. FIERS			43 5	.0	6	4	4	1	0	1	22	4	0	0	1	0	0	0	0	0	7.20	0	1	1	0	
P. VALDEZ, SOP H, 1			1	.0	0	0	0	0	0	0	3	1	0	0	0	0	0	0	0	0	.00	0	0	0	0	
C. THIELBAR, SOP H, 2			1	.0	0	0	0	0	0	0	3	2	0	0	0	0	0	0	0	0	.00	0	0	0	0	
S. GREENE, SOP BS, 1; W, 2-0			1	.0	1	1	1	0	0	1	4	1	0	0	0	0	0	0	0	0	3.00	0	1	0	0	
N. ANDERSON, SOP S, 2			1	.0	1	0	0	0	0	0	4	2	0	0	0	0	0	0	0	0	7.71	0	0	0	0	
Totals			9	.0	8	5	5	1	0	2	36	10	0	0	1	0	0	0	0	0		27	8	1	1	0
Eastport Athletics at Fargo Fungoes																								(Te		2 23
							Fe	argo	Fur	ngoe	s (G	ame	3)													
NAME	FT			AB	R	H	RBI	2B	3B	HR	ТВ	SO	BB	IBB	HBP S	SH	SF	SB	CS (	GDP	AVG	PO	А	Е	DP	PB
D. STEWART, rf				4	1	1	0		and the second s		1	-			0	0	0	0		0		1	1	0		_
D CDOCCMAN IF				2	4					0		0		0					0	0	222	1	0	0	0	

Kyle Hendrick is rocked for three 1<sup>st</sup> inning homers but the Fungoes battle back to even the score in the 8<sup>th</sup> inning when Andrew Stevenson hits his 2<sup>nd</sup> homer of the afternoon. Not that it matters, as pinch hitter Aaron Judge delivers a 9<sup>th</sup> inning home run to give the Athletics a 3-0 series lead.



					Fa	rgo	Fun	goes	: (Ga	me	3)													
NAME	FT	AB	R	HF	RBI	2B	3B	HR	ТВ	SO	BB	IBB	HBP	SH	SF	SB	CS	GDP	AVG	PO	Α	Е	DP	PB
D. STEWART, rf		4	1	1	0	0	0	0	1	3	0	0	0	0	0	0	0	0	.250	1	1	0	0	
R. GROSSMAN, If		3	1	1	0	0	0	0	1	0	0	0	1	0	0	0	0	0	.333	1	0	0	0	
A. STEVENSON, cf		4	3	3	3	1	0	2	10	0	0	0	0	0	0	0	0	1	.600	6	0	0	0	
A. NOLA, c		4	0	1	1	0	0	0	1	1	0	0	0	0	0	0	0	0	.083	5	0	1	0	0
J. WALSH, 1b		4	0	1	1	0	0	0	1	0	0	0	0	0	0	0	0	0	.167	6	1	0	0	
T. FRANCE, 2b		4	0	0	0	0	0	0	0	4	0	0	0	0	0	0	0	0	.100	1	5	0	0	
E. RIOS, 3b		4	0	1	0	0	0	0	1	0	0	0	0	0	0	0	0	0	.333	1	1	0	0	
T. LOCASTRO, pr		0	0	0	0	0	0	0	0	0	0	0	0	0	0	1	0	0	.100	0	0	0	0	
D. GREGORIUS, ss		4	0	0	0	0	0	0	0	1	0	0	0	0	0	0	0	0	.091	6	1	0	0	
K. HENDRICKS, p		2	0	0	0	0	0	0	0	0	0	0	0	0	0	0	0	0	.000					
D. POMERANZ, p		0	0	0	0	0	0	0	0	0	0	0	0	0	0	0	0	0	-					
G. STANTON, ph		1	0	0	0	0	0	0	0	1	0	0	0	0	0	0	0	0	.500	0	0	0	0	
D. O'DAY, p		0	0	0	0	0	0	0	0	0	0	0	0	0	0	0	0	0	-					
D. FLETCHER, ph		1	0	0	0	0	0	0	0	0	0	0	0	0	0	0	0	0	.100	0	0	0	0	
Totals		35	5	8	5	1	0	2	15	10	0	0	1	0	0	1	0	1						
NAME	FT	G SC IP	н	R	ER	2B	3B	HR	BF	SO	BB	IBB	НВ	SH	SF	WP	ΒК	IR	ERA					
K. HENDRICKS		41 6.0	6	5	4	1	0	3	26	1	2	0	0	0	0	0	0	0	6.00	0	0	0	0	
D. POMERANZ		1.0	0	0	0	0	0	0	4	1	1	0	0	1	0	0	0	1	6.75	0	0	0	0	- 8
D. O'DAY, L, 0-1		2.0	2	1	1	0	0	1	8	2	0	0	0	0	0	0	0	0	3.38	0	0	0	0	
Totals		9.0	8	6	5	1	0	4	38	4	3	0	0	1	0	0	0	1		27	9	1	0	0

castport Athletics at Fargo Fungoes																						- Inco		63
Team		1 2	3	4	5	e	5	7	8	9		R	Н		E		LOB	D	P					
Eastport Athletics		4 0	0	0	0	(	)	0	0	2		6	8	6	4	F.	3		1					- 1
Fargo Fungoes		1 1	2	1	0	1	3	1	1			10	12		1		8		0					- 1
						Ea	stpo	rt A	thlet	ics (	Gar	ne 4)												
NAME	FT	А	B	۲	IRBI	2B	3B	HR	ΤВ	SO	BB	IBB	HBP	SH	SF	SB	CS G	GDP	AVG	PO	А	Е	DP	PB
T. GRISHAM, cf			4		L 0	0	0	0	1	1	0	0	0	0	0	1	0	0	.278	4	0	0	0	
J. CANDELARIO, 3b			4 (	) (	0 (	0	0	0	0	2	0	0	0	0	0	0	0	0	.200	0	3	0	0	- 1
M. OZUNA, If			4	1	L 2	0	0	1	4	1	0	0	0	0	0	0	0	0	.357	2	0	0	0	
J. McCANN, c			4	2 2	2 2	0	0	2	8	1	0	0	0	0	0	0	0	0	.600	6	0	1	0	1
A. JUDGE, rf			4	2 2	2 1	0	0	1	5	1	0	0	0	0	0	0	0	0	.500	3	0	1	0	
J. BERTI, 2b				) 1		0	0	0	1	1	0	0	1	0	0	1	0	0	.308	3	1	1	1	
D. SWANSON, ss			4 (	) 1	1	0	0	0	1	1	0	0	0	0	0	0	0	0	.133	2	2	1	1	
R. NUNEZ, 1b			4 (	S (2	- 13 - 14 - 14 - 14 - 14 - 14 - 14 - 14	0	0	0	0	3	0	0	0	0	0	0	0	0	.154	3	2	0	1	
T. McKENZIE, p			3 (	1.1	1.1	0	0	0	0	2	0	0	0	0	0	0	0	0	.000			1	-	
P. VALDEZ, p			0 0			0	0	0	0	0	0	0	0	0	0	0	0	0	-					
K. CALHOUN, ph			1 (	2 I I I	23 1.2	0	0	0	0	1	0	0	0	0	0	0	0	0	.200	0	0	0	0	
Totals		3	5 0	_		0	0	4	20		0	0	1	0	0	2	0	0						
NAME	FT		IP H				3B				BB	IBB		SH			BK	IR	ERA					
		20 7		_		20	0	1	41	5	5	100	0	2	1	0	0	0	8.22	4	1	0	0	
T. McKENZIE, L, 0-1						0		0		0	0	0	0	0			0			1	1			
P. VALDEZ			1 0 1	_	_	2	0	1	42	5	5	1	0	2	0	0	0	1	.00	24	0	0	0	-
Totals		0.	0 1.	2 10	· /	2	0	1	42	2	5	4	U	2	1	U	0	1		24	9	4	-	1
Eastport Athletics at Fargo Fungoes																								23
			_	_	_	_	_	_	_	_	_	_		_		_	_	_			_			
									ngoe	-		_										_		
NAME	FT	A			RBI	2B	3B	HR	ТВ	so	BB	IBB	HBP :				CS G		AVG	PO	A		DP	PB
D. STEWART, rf	FT		3 1	0	0	2B 0	3B   0	HR 0	TB :	SO 0	BB 1	IBB 0	0	0	0	0	0	0	.143	4	0	1	0	PB
D. STEWART, rf T. LOCASTRO, ph	FT		3 1 1 (	0	0	2B 0 0	3B   0 0	HR 0 0	TB : 0 0	SO 0 1	BB 1 0	IBB 0 0	0 0	0 0	0 0	0 0	0 0	0 0	.143 .091	4 0	0 0	1 0	0	PB
D. STEWART, rf T. LOCASTRO, ph K. KIERMAIER, rf	FT		3 1 1 0 0 0		0 0 0	2B 0 0 0	3B   0 0 0	HR 0 0 0	TB : 0 0 0	SO 0 1 0	BB 1 0 0	IBB 0 0 0	0 0 0	0 0 0	0 0 0	0 0 0	0 0 0	0 0 0	.143 .091 -	4 0 0	0 0 0	1 0 0	0 0 0	PB
D. STEWART, rf T. LOCASTRO, ph K. KIERMAIER, rf R. GROSSMAN, lf	FT		3 1 1 0 0 0 3 3		000000000000000000000000000000000000000	2B 0 0 0	3B   0 0 0	HR 0 0 0 0	TB : 0 0 0 1	SO 0 1 0 0	BB 1 0 0 2	IBB 0 0 0 0	0 0 0 0	0 0 0	0 0 0 0	0 0 0	0 0 0	0 0 0	.143 .091 - .333	4 0 0 0	0 0 0	1 0 0 0	0 0 0 0	<u>PB</u>
D. STEWART, rf T. LOCASTRO, ph K. KIERMAIER, rf R. GROSSMAN, lf A. STEVENSON, cf	FT		3 1 1 0 3 3 2 2	000000000000000000000000000000000000000	000000000000000000000000000000000000000	2B 0 0 0 0 0	3B   0 0 0 0	HR 0 0 0 0 1	TB 0 0 0 1 5	SO 0 1 0 0 0	BB 0 0 2 1	IBB 0 0 0 0 1	0 0 0 0	0 0 0 0	0 0 0 0	0 0 0 0	0 0 0 0	0 0 0 0	.143 .091 - .333 .714	4 0 0 0 3	0 0 0 0	1 0 0 0	0 0 0 0	PB
D. STEWART, rf T. LOCASTRO, ph K. KIERMAIER, rf R. GROSSMAN, lf A. STEVENSON, cf Y. MONCADA, ph	FT		3 1 1 0 3 3 2 2 1 0	000000000000000000000000000000000000000	0 0 0 1 3 0	2B 0 0 0 0 0 0	3B 0 0 0 0 0 0 0	HR 0 0 0 1 0	TB : 0 0 0 1 5 0	SO 0 1 0 0 0 0	BB 1 0 2 1 0	IBB 0 0 0 0 1 0	0 0 0 0 0	0 0 0 0 0	0 0 0 0 0 0	0 0 0 0 0	0 0 0 0 0	0 0 0 0 0	.143 .091 - .333 .714 .500	4 0 0 3 0	0 0 0 0 0	1 0 0 0 0 0	0 0 0 0 0	PB
D. STEWART, rf T. LOCASTRO, ph K. KIERMAIER, rf R. GROSSMAN, lf A. STEVENSON, cf Y. MONCADA, ph G. STANTON, cf	FT		3       1         1       0         0       0         3       3         2       2         1       0         0       0         0       0		0 0 1 3 0 0	2B 0 0 0 0 0 0 0	3B   0 0 0 0 0 0 0	HR 0 0 0 1 0 0	TB : 0 0 1 5 0 0	SO 0 1 0 0 0 0 0	BB 1 0 2 1 0 0	IBB 0 0 0 0 1 0 0	0 0 0 0 0 0	0 0 0 0 0 0 0	0 0 0 0 0 0	0 0 0 0 0 0	0 0 0 0 0 0	0 0 0 0 0 0	.143 .091 - .333 .714 .500 .500	4 0 0 3 0 0	0 0 0 0 0 0	1 0 0 0 0 0 0	0 0 0 0 0 0	
D. STEWART, rf T. LOCASTRO, ph K. KIERMAIER, rf R. GROSSMAN, lf A. STEVENSON, cf Y. MONCADA, ph G. STANTON, cf A. NOLA, c	FT		3       1         1       0         0       0         3       3         2       2         1       0         0       0         0       0         0       0         0       0         5       0		0 0 1 3 0 0 1	2B 0 0 0 0 0 0 0 0 0	3B   0 0 0 0 0 0 0 0	HR 0 0 0 1 0 0 0	TB : 0 0 1 5 0 0 1	SO 0 1 0 0 0 0 0 1	BB 0 0 2 1 0 0 0	IBB 0 0 0 1 0 0 0 0	0 0 0 0 0 0 0	0 0 0 0 0 0 0 0	0 0 0 0 0 0 0 0	0 0 0 0 0 0 0	0 0 0 0 0 0 0 0	0 0 0 0 0 0 0 1	.143 .091 - .333 .714 .500 .500 .118	4 0 0 3 0 0 15	0 0 0 0 0 0 0	1 0 0 0 0 0 0 0	0 0 0 0 0 0 0 0	<u>PB</u>
D. STEWART, rf T. LOCASTRO, ph K. KIERMAIER, rf R. GROSSMAN, lf A. STEVENSON, cf Y. MONCADA, ph G. STANTON, cf A. NOLA, c J. WALSH, 1b	FT		3       1         0       0         3       3         3       3         2       2         1       0         0       0         0       0         0       0         0       0         5       0         4       1		0 0 1 3 0 0 1 1	2B 0 0 0 0 0 0 0 0 0 0	3B   0 0 0 0 0 0 0 0 0 0	HR 0 0 0 1 0 0 0 0	TB : 0 0 1 5 0 0 1 1 1	SO 0 1 0 0 0 0 1 0	BB 1 0 2 1 0 0 0 1	IBB 0 0 0 1 0 0 0 0 0	0 0 0 0 0 0 0 0 0	0 0 0 0 0 0 0 0 0	0 0 0 0 0 0 0 0 0	0 0 0 0 0 0 0 0 0	0 0 0 0 0 0 0 0 0 0	0 0 0 0 0 0 0 1 0	.143 .091 - .333 .714 .500 .500 .118 .200	4 0 0 3 0 0 15 4	0 0 0 0 0 0 0 0	1 0 0 0 0 0 0 0 0	0 0 0 0 0 0 0 0 0	
D. STEWART, rf T. LOCASTRO, ph K. KIERMAIER, rf R. GROSSMAN, lf A. STEVENSON, cf Y. MONCADA, ph G. STANTON, cf A. NOLA, c J. WALSH, 1b T. FRANCE, 2b	FT		3       1         1       0         0       0         3       3         2       2         1       0         0       0         0       0         0       0         0       0         0       0         0       0         0       0         1       1         3       1		0 0 1 3 0 0 1 1 1 0	2B 0 0 0 0 0 0 0 0 0 0 0	3B   0 0 0 0 0 0 0 0 0 0 0	HR 0 0 0 1 0 0 0 0 0	TB : 0 0 1 5 0 0 0 1 1 1 1	SO 0 1 0 0 0 0 1 0 1 0	BB 1 0 2 1 0 0 0 1 0	IBB 0 0 0 1 0 0 0 0 0 0 0	0 0 0 0 0 0 0 0 0 0	0 0 0 0 0 0 0 0 0 0	0 0 0 0 0 0 0 0 0 0 0	0 0 0 0 0 0 0 0 0 0	0 0 0 0 0 0 0 0 0 0	0 0 0 0 0 0 1 0 0	.143 .091 - .333 .714 .500 .500 .118 .200 .154	4 0 0 3 0 0 15 4 0	0 0 0 0 0 0 0 0 0 0 1	1 0 0 0 0 0 0 0 0 0	0 0 0 0 0 0 0 0 0 0	
D. STEWART, rf T. LOCASTRO, ph K. KIERMAIER, rf R. GROSSMAN, lf A. STEVENSON, cf Y. MONCADA, ph G. STANTON, cf A. NOLA, c J. WALSH, 1b T. FRANCE, 2b D. FLETCHER, ph-2b	FT		3       1         1       0         0       0         3       3         2       2         1       0         0       0         0       0         0       0         0       0         0       0         0       0         0       0         0       0         1       1         1       1         2       0		0 0 1 3 0 0 1 1 1 0 0	2B 0 0 0 0 0 0 0 0 0 0 0 0 0	3B   0 0 0 0 0 0 0 0 0 0 0 0 0	HR 0 0 0 1 0 0 0 0 0 0 0	TB : 0 0 1 5 0 0 1 1 1 1 1	SO 0 1 0 0 0 0 1 0 1 0	BB 1 0 2 1 0 0 0 1 0 0	IBB 0 0 0 1 0 0 0 0 0 0 0 0 0	0 0 0 0 0 0 0 0 0 0 0 0	0 0 0 0 0 0 0 0 0 0 0	0 0 0 0 0 0 0 0 0 0 0 0	0 0 0 0 0 0 0 0 0 0 0	0 0 0 0 0 0 0 0 0 0 0 0	0 0 0 0 0 0 0 1 0 0 0	.143 .091 - .333 .714 .500 .500 .118 .200 .154 .167	4 0 0 3 0 0 15 4 0 0	0 0 0 0 0 0 0 0 0 1 1	1 0 0 0 0 0 0 0 0 0	0 0 0 0 0 0 0 0 0 0	
D. STEWART, rf T. LOCASTRO, ph K. KIERMAIER, rf R. GROSSMAN, lf A. STEVENSON, cf Y. MONCADA, ph G. STANTON, cf A. NOLA, c J. WALSH, 1b T. FRANCE, 2b D. FLETCHER, ph-2b E. RIOS, 3b	FT		3       1         0       0         3       3         2       2         1       0         0       0         5       0         4       1         2       0         4       1         2       0         4       1		0 0 1 3 0 0 1 1 0 0 1 1 0 0 0	2B 0 0 0 0 0 0 0 0 0 0 0 1	3B   0 0 0 0 0 0 0 0 0 0 0 0 0 0 0 0	HR 0 0 1 0 0 0 0 0 0 0	TB : 0 0 1 5 0 0 1 1 1 1 1 2	SO 0 1 0 0 0 0 1 0 1 0 1 0 2	BB 1 0 2 1 0 0 0 1 0 0 0 0 0	IBB 0 0 0 1 0 0 0 0 0 0 0 0 0 0	0 0 0 0 0 0 0 0 0 0 0 0 0			0 0 0 0 0 0 0 0 0 0 0 0 0	0 0 0 0 0 0 0 0 0 0 0 0 0	0 0 0 0 0 0 0 1 0 0 0 0	.143 .091 - .333 .714 .500 .500 .118 .200 .154 .167 .313	4 0 0 3 0 0 15 4 0 0 0	0 0 0 0 0 0 0 0 0 1 1 2	1 0 0 0 0 0 0 0 0 0 0 0 0	0 0 0 0 0 0 0 0 0 0 0 0	
D. STEWART, rf T. LOCASTRO, ph K. KIERMAIER, rf R. GROSSMAN, lf A. STEVENSON, cf Y. MONCADA, ph G. STANTON, cf A. NOLA, c J. WALSH, 1b T. FRANCE, 2b D. FLETCHER, ph-2b E. RIOS, 3b D. GREGORIUS, ss	FT		3       1         1       0         0       0         3       3         2       2         1       0         0       0         0       0         0       0         5       0         4       1         4       1         4       1	0 0 0 1 1 2 2 0 0 0 0 1 1 1 1 1 1 1 1 4	0 0 1 3 0 0 1 1 1 0 0 0 1 1 0 0 0 0 0	2B 0 0 0 0 0 0 0 0 0 0 0 1 1	3B   0 0 0 0 0 0 0 0 0 0 0 0 0 0 0 0 0 0 0	HR 0 0 0 1 0 0 0 0 0 0 0 0 0 0	TB : 0 0 1 5 0 0 1 1 1 1 2 5	SO 0 1 0 0 0 0 0 0 1 0 1 0 2 0	BB 1 0 2 1 0 0 0 0 1 0 0 0 0 0 0 0	IBB 0 0 0 1 0 0 0 0 0 0 0 0 0 0 0 0	0 0 0 0 0 0 0 0 0 0 0 0 0 0	0 0 0 0 0 0 0 0 0 0 0 0 0 0 0 0	0 0 0 0 0 0 0 0 0 0 0 0 0 0 0 0		0 0 0 0 0 0 0 0 0 0 0 0 0 0 0	0 0 0 0 0 0 0 0 0 0 0 0 0 0	.143 .091 .333 .714 .500 .500 .118 .200 .154 .167 .313 .333	4 0 0 3 0 0 15 4 0 0	0 0 0 0 0 0 0 0 0 1 1	1 0 0 0 0 0 0 0 0 0	0 0 0 0 0 0 0 0 0 0	
D. STEWART, rf T. LOCASTRO, ph K. KIERMAIER, rf R. GROSSMAN, lf A. STEVENSON, cf Y. MONCADA, ph G. STANTON, cf A. NOLA, c J. WALSH, 1b T. FRANCE, 2b D. FLETCHER, ph-2b E. RIOS, 3b	<u>FT</u>		3       1         1       0         0       0         3       3         2       2         1       0         0       0         5       0         4       1         4       1         1       0	0 0 0 1 2 0 0 0 0 0 0 1 1 1 1 1 1 1 1 1	0 0 1 3 0 0 1 1 1 0 0 0 0 0 0 2	2B 0 0 0 0 0 0 0 0 0 0 0 1	3B   0 0 0 0 0 0 0 0 0 0 0 0 0 0 0 0	HR 0 0 1 0 0 0 0 0 0 0	TB : 0 0 1 5 0 0 1 1 1 1 1 2	SO 0 1 0 0 0 0 1 0 1 0 1 0 2	BB 1 0 2 1 0 0 0 1 0 0 0 0 0	IBB 0 0 0 1 0 0 0 0 0 0 0 0 0 0	0 0 0 0 0 0 0 0 0 0 0 0 0			0 0 0 0 0 0 0 0 0 0 0 0 0	0 0 0 0 0 0 0 0 0 0 0 0 0	0 0 0 0 0 0 0 1 0 0 0 0	.143 .091 - .333 .714 .500 .500 .118 .200 .154 .167 .313	4 0 0 3 0 0 15 4 0 0 0	0 0 0 0 0 0 0 0 0 1 1 2	1 0 0 0 0 0 0 0 0 0 0 0 0	0 0 0 0 0 0 0 0 0 0 0 0	
D. STEWART, rf T. LOCASTRO, ph K. KIERMAIER, rf R. GROSSMAN, lf A. STEVENSON, cf Y. MONCADA, ph G. STANTON, cf A. NOLA, c J. WALSH, 1b T. FRANCE, 2b D. FLETCHER, ph-2b E. RIOS, 3b D. GREGORIUS, ss J. FLEMING, p Totals		3	3       1         1       0         0       0         3       3         2       2         2       2         2       2         2       2         1       0         0       0          0      0 <td>0 0 0 1 1 2 0 0 0 0 0 0 1 1 1 1 1 1 1 1</td> <td>0 0 1 3 0 0 1 1 1 0 0 0 0 0 0 0 2 8</td> <td>2B 0 0 0 0 0 0 0 0 0 0 0 1 1 1 0 2</td> <td>3B   0 0 0 0 0 0 0 0 0 0 0 0 0 0 0 0 0 0 0</td> <td>HR 0 0 0 1 0 0 0 0 0 0 0 0 0 0 0 1</td> <td>TB : 0 0 1 5 0 0 0 1 1 1 1 1 2 5 0 17</td> <td>SO 0 1 0 0 0 0 0 1 0 0 1 0 2 0 0 0 5</td> <td>BB 1 0 2 1 0 0 0 0 1 0 0 0 0 0 0 5</td> <td>IBB 0 0 1 0 0 0 0 0 0 0 0 0 0 0 0 1</td> <td></td> <td>0 0 0 0 0 0 0 0 0 0 0 0 0 0 2 2</td> <td>0 0 0 0 0 0 0 0 0 0 0 0 0 0 1 1</td> <td></td> <td>0 0 0 0 0 0 0 0 0 0 0 0 0 0 0 0 0 0</td> <td>0 0 0 0 0 0 0 0 0 0 0 0 0 0 1</td> <td>.143 .091 - .333 .714 .500 .500 .118 .200 .154 .167 .313 .333 .000</td> <td>4 0 0 3 0 0 15 4 0 0 0</td> <td>0 0 0 0 0 0 0 0 0 1 1 2</td> <td>1 0 0 0 0 0 0 0 0 0 0 0 0</td> <td>0 0 0 0 0 0 0 0 0 0 0 0</td> <td></td>	0 0 0 1 1 2 0 0 0 0 0 0 1 1 1 1 1 1 1 1	0 0 1 3 0 0 1 1 1 0 0 0 0 0 0 0 2 8	2B 0 0 0 0 0 0 0 0 0 0 0 1 1 1 0 2	3B   0 0 0 0 0 0 0 0 0 0 0 0 0 0 0 0 0 0 0	HR 0 0 0 1 0 0 0 0 0 0 0 0 0 0 0 1	TB : 0 0 1 5 0 0 0 1 1 1 1 1 2 5 0 17	SO 0 1 0 0 0 0 0 1 0 0 1 0 2 0 0 0 5	BB 1 0 2 1 0 0 0 0 1 0 0 0 0 0 0 5	IBB 0 0 1 0 0 0 0 0 0 0 0 0 0 0 0 1		0 0 0 0 0 0 0 0 0 0 0 0 0 0 2 2	0 0 0 0 0 0 0 0 0 0 0 0 0 0 1 1		0 0 0 0 0 0 0 0 0 0 0 0 0 0 0 0 0 0	0 0 0 0 0 0 0 0 0 0 0 0 0 0 1	.143 .091 - .333 .714 .500 .500 .118 .200 .154 .167 .313 .333 .000	4 0 0 3 0 0 15 4 0 0 0	0 0 0 0 0 0 0 0 0 1 1 2	1 0 0 0 0 0 0 0 0 0 0 0 0	0 0 0 0 0 0 0 0 0 0 0 0	
D. STEWART, rf T. LOCASTRO, ph K. KIERMAIER, rf R. GROSSMAN, lf A. STEVENSON, cf Y. MONCADA, ph G. STANTON, cf A. NOLA, c J. WALSH, 1b T. FRANCE, 2b D. FLETCHER, ph-2b E. RIOS, 3b D. GREGORIUS, ss J. FLEMING, p Totals NAME	FT	3 G SC 1	3       1         0       0         0       0         3       3         2       2         2       2         1       0         0	0 0 0 1 1 2 0 0 0 0 1 1 1 1 1 1 1 1 1 1	0 0 1 3 0 0 1 1 0 0 1 1 0 0 0 2 8 8 R	2B 0 0 0 0 0 0 0 0 0 0 0 0 0 0 1 1 0 2 2 2B	3B   0 0 0 0 0 0 0 0 0 0 0 0 0 0 0 0 3B	HR 0 0 0 0 0 0 0 0 0 0 0 0 0 0 1 1 HR	TB : 0 0 1 5 0 0 1 1 1 1 1 2 5 0 17 BF :	SO 0 1 0 0 0 0 1 0 0 1 0 0 2 0 0 5 5 SO	BB 1 0 2 1 0 0 0 0 1 0 0 0 0 0 0 5 5 BB	IBB           0           1           IBB	0 0 0 0 0 0 0 0 0 0 0 0 0 0 0 0 0 0 0	0 0 0 0 0 0 0 0 0 0 0 0 0 0 0 2 2 2 SH	0 0 0 0 0 0 0 0 0 0 0 0 0 0 0 1 1 1 SF	0 0 0 0 0 0 0 0 0 0 0 0 0 0 0 0 0 0 0	0 0 0 0 0 0 0 0 0 0 0 0 0 0 0 0 0 0 0	0 0 0 0 0 0 0 0 0 0 0 0 0 1 1 IR	.143 .091 - .333 .714 .500 .500 .118 .200 .154 .167 .313 .333 .000 ERA	4 0 0 3 0 15 4 0 0 1	0 0 0 0 0 0 0 0 0 0 0 1 1 2 0	1 0 0 0 0 0 0 0 0 0 0 0 0 0 0	0 0 0 0 0 0 0 0 0 0 0 0 0 0	
D. STEWART, rf T. LOCASTRO, ph K. KIERMAIER, rf R. GROSSMAN, lf A. STEVENSON, cf Y. MONCADA, ph G. STANTON, cf A. NOLA, c J. WALSH, 1b T. FRANCE, 2b D. FLETCHER, ph-2b E. RIOS, 3b D. GREGORIUS, ss J. FLEMING, p Totals NAME J. FLEMING, W, 1-0		3	3       1         0       0         0       0         3       3         2       2         2       2         1       0         0       0         0       0         0       0         0       0         0       0         0       0         0       0         0       0         0       1         0       1         0       1         0       1         0       1         0       1	0 0 1 2 0 0 0 0 0 0 0 0 0 0 0 0 0 0 0 0	0 0 1 1 3 0 0 0 1 1 0 0 0 1 1 0 0 0 0 1 1 1 0 0 0 0 1 1 1 8 8 8 8	2B 0 0 0 0 0 0 0 0 0 0 0 1 1 1 0 2	3B   0 0 0 0 0 0 0 0 0 0 0 0 0 0 0 0 0 0 0	HR 0 0 0 1 0 0 0 0 0 0 0 0 0 0 0 1	TB : 0 0 1 5 0 0 1 1 1 1 1 1 2 5 0 17 BF 36	SO 0 1 0 0 0 0 1 0 0 1 0 0 2 0 0 5 5 5 0 14	BB 1 0 2 1 0 0 0 0 1 0 0 0 0 0 0 5	IBB 0 0 1 0 0 0 0 0 0 0 0 0 0 0 0 1		0 0 0 0 0 0 0 0 0 0 0 0 0 0 2 2	0 0 0 0 0 0 0 0 0 0 0 0 0 0 1 1		0 0 0 0 0 0 0 0 0 0 0 0 0 0 0 0 0 0	0 0 0 0 0 0 0 0 0 0 0 0 0 0 1	.143 .091 - .333 .714 .500 .500 .118 .200 .154 .167 .313 .333 .000	4 0 0 3 0 0 15 4 0 0 0	0 0 0 0 0 0 0 0 0 1 1 2	1 0 0 0 0 0 0 0 0 0 0 0 0	0 0 0 0 0 0 0 0 0 0 0 0	
D. STEWART, rf T. LOCASTRO, ph K. KIERMAIER, rf R. GROSSMAN, lf A. STEVENSON, cf Y. MONCADA, ph G. STANTON, cf A. NOLA, c J. WALSH, 1b T. FRANCE, 2b D. FLETCHER, ph-2b E. RIOS, 3b D. GREGORIUS, ss J. FLEMING, p Totals NAME	FT	3 <u>G SC I</u> 63 <u>9</u> .	3       1         0       0         0       0         3       3         2       2         2       2         1       0         0       0         0       0         0       0         0       0         0       0         0       0         0       0         0       1         0       1         0       1         0       1         0       1	0 0 1 2 0 0 0 0 0 0 0 0 0 0 0 0 0 0 0 0	0 0 1 1 3 0 0 0 1 1 0 0 0 1 1 0 0 0 0 1 1 1 0 0 0 0 1 1 1 8 8 8 8	2B 0 0 0 0 0 0 0 0 0 0 0 0 1 1 1 0 2 2 B 0	3B   0 0 0 0 0 0 0 0 0 0 0 0 0 0 0 0 0 0 0	HR 0 0 0 0 0 0 0 0 0 0 0 0 0 0 1 1 HR 4	TB : 0 0 1 5 0 0 1 1 1 1 1 2 5 0 17 BF :	SO 0 1 0 0 0 0 1 0 0 1 0 0 2 0 0 5 5 5 0 14	BB 1 0 2 1 0 0 0 0 1 0 0 0 0 0 0 5 5 BB	IBB 0 0 0 0 1 0 0 0 0 0 0 0 0 0 0 0 0 0 0	0 0 0 0 0 0 0 0 0 0 0 0 0 0 0 0 0 0 0	0 0 0 0 0 0 0 0 0 0 0 0 0 0 0 0 2 2 5 H 0	0 0 0 0 0 0 0 0 0 0 0 0 0 0 0 0 1 1 5 F 0	0 0 0 0 0 0 0 0 0 0 0 0 0 0 0 0 0 0 0	0 0 0 0 0 0 0 0 0 0 0 0 0 0 0 0 0 0 0	0 0 0 0 0 0 0 0 0 0 0 0 0 1 1 IR 0	.143 .091 - .333 .714 .500 .500 .118 .200 .154 .167 .313 .333 .000 ERA	4 0 0 3 0 0 15 4 0 0 1 1	0 0 0 0 0 0 0 0 0 0 0 1 1 2 0	1 0 0 0 0 0 0 0 0 0 0 0 0 0 0	0 0 0 0 0 0 0 0 0 0 0 0 0 0	0

Eastport again jumps out to a big 1<sup>st</sup> inning lead, but Fargo again battles back as Josh Fleming goes the distance on the mound, despite allowing four home runs, two by James McCann. Fargo strings together 10 straight runs to stay alive. **GAME4** 

			_		_						_	_				_	_		_			_	-	_	
Eastport Athletics at Fargo Fungoes																							-		1 23
Team		1 2			4	5	e	5	7	8	9		R	н		E		LOB	D	P					1.1
Eastport Athletics		0 0	1 2	2	0	2	C	)	0	0	0		4	7		C	17	5		1					- 1
Fargo Fungoes		0 1	. 0	)	0	0	1	L	0	0	0		2	4		1		4		1					- 1
							Feed			h latin	- 10		- 51												_
	100.000									hletic															
NAME	FT	<u></u>	AB	R		RBI			HR		SO							CS G		AVG	PO	A		DP	PB
T. GRISHAM, cf			4	1	2	2	0	0	1	5	1	0	0	0	0	0	1	0	0	.318	7	0	0	0	- 1
L. GUILLORME, 2b			4	0	1	0	0	0		1	1	0	0	0	0	0	0	0	0	.167	1	1	0	0	- 1
A. SCRUBB, p			0	0	0	0	0	0		0	0	0	0	0	0	0	0	0	0	-					- 1
C. THIELBAR, p			0	0	0	0	0	0		0	0	0	0	0	0	0	0	0	0	17.1					- 1
N. ANDERSON, p			0	0	0	0	0	0		0	0	0	0	0	0	0	0	0	0	1.00					- 1
R. SHERRIFF, p			0	0	0	0	0	0		0	0	0	0	0	0	0	0	0	0	-					- 1
M. OZUNA, If			3	0	0	0	0	0		0	1	1	0	0	0	0	0	0	0	.294	1	0	0	0	- 1
A. JUDGE, rf			0	0	0	0	0	0		0	0	0	0	0	0	0	0	0	0	.500	1	0	0	0	- 1
J. CANDELARIO, 3b			4	0	0	0	0	0		0	2	0	0	0	0	0	0	0	0	.158	1	3	0	0	- 1
K. CALHOUN, rf-lf			4	0	1	0	1	0	1.1	2	0	0	0	0	0	0	0	0	1	.214	1	0	0	0	
A. KNAPP, c			4	1	1	0	0	0		1	1	0	0	0	0	0	0	0	0	.176	5	0	0	0	1
D. SWANSON, ss			3	1	0	0	0	0		0	0	0	0	1	0	0	0	0	0	.111	1	1	0	1	- 1
R. NUNEZ, 1b			4	0	2	2	2	0		4	1	0	0	0	0	0	0	0	0	.235	8	1	0	1	- 1
N. GOODRUM, pr			0	0	0	0	0	0		0	0	0	0	0	0	0	0	0	0	.000	0	0	0	0	- 1
M. OLSON, 1b			0	0	0	0	0	0		0	0	0	0	0	0	0	0	0	0	.000	1	0	0	0	
B. SNELL, p			1	1	0	0	0	0		0	0	1	0	0	0	0	0	0	0	.000					
S. GREENE, p			0	0	0	0	0	0		0	0	0	0	0	0	0	0	0	0	-					
M. TAUCHMAN, ph			1	0	0	0	0	0		0	1	0	0	0	0	0	0	0	0	.000	0	0	0	0	
J. BERTI, 2b			_1	0	0	0	0	0		0	0	0	0	0	0	0	0	0	0	.286	0	0	0	0	
Totals			33	4	7	4	3	0	1	13	8	2	0	1	0	0	1	0	1						
NAME	FT	G SC	IP	Н	R	ER	2B	3B	HR	BF	SO	BB	IBB	HB	SH	SF	WP	BK	IR	ERA					
B. SNELL, W, 1-0			5.0	2	2	1	0	0		19	3	3	0	0	0	0	0	0	0	3.86	0	0	0	0	
S. GREENE, SOP H, 1			1.0	1	0	0	1	0		4	1	0	0	0	0	0	0	0	1	2.25	0	0	0	0	
A. SCRUBB, SOP H, 2			.1	1	0	0	1	0	0	2	0	0	0	0	0	0	0	0	0	.00	0	0	0	0	
C. THIELBAR, SOP H, 3			1.2	0	0	0	0	0	0	5	1	0	0	0	0	0	0	0	1	.00	0	1	0	0	
N. ANDERSON, SOP H, 1			.1	0	0	0	0	0	0	1	0	0	0	0	0	0	0	0	0	6.75	0	0	0	0	
R. SHERRIFF, SOP S, 1			.2	0	0	0	0	0	0	2	0	0	0	0	0	0	0	0	0	.00	0	0	0	0	
Totals			9.0	4	2	1	2	0	0	33	5	3	0	0	0	0	0	0	2		27	7	0	1	1
INJURIES : N. ANDERSO	)N (9	(days)																							
Eastport Athletics at Fargo Fungoes		uu yo y																							1 23
annihurs annenes er reide reidens							Far	go	Fung	oes (	Gar	ne S	5)												
NAME	FT		AB	R	HR	BI	2B 3	3B	HR	TB S	50 1	BB	IBB	HBP S	SH	SF	SB	CS G	DP	AVG	PO	А	E	DP	PB
T. LOCASTRO, cf			4	1	1	0	0	0	0	1	0	0	0	0	0	0	0	0	0	.133	4	1	0	0	
R. GROSSMAN, If			4	0	0	0	0	0	0	0	1	0	0	0	0	0	0	0	0	.263	1	0	0	0	
A. NOLA, c			4	0	1	0	1	0	0	2	1	0	0	0	0	0	0	0	0	.143	9	0	0	0	0
G. STANTON, rf			2	1	0	0	0	0	0	0	1	2	0	0	0	0	0	0	0	.400	0	0	0	0	
E. RIOS, 3b			3	0	0	0	0	0	0	0	0	1	0	0	0	0	0	0	1	.263	1	1	1	0	
D. FLETCHER, 2b			4	0	0	0	0	0	0	0	0	0	0	0	0	0	0	0	0	.125	2	4	0	1	
T. FRANCE, 1b			3	0	2	1	1	0	0	3	0	0	0	0	0	0	0	0	0	.250	8	1	0	1	
D. GREGORIUS, ss			3	0	0	ō	ō	0	0	0	0	0	o	0	0	0	0	õ	0	.278	1	3	0	1	
Y. DARVISH, p			2	0	0	0	0	0	0	0	1	0	0	0	0	0	0	0	0	.250	1		Č	1	
J. WALSH, ph			1	0	0	0	0	0	0	0	1	0	0	0	0	0	0	o	0	.182	0	0	0	0	
S. CRICHTON, p			ō	0	0	0	0	0	o	0	ō	0	o	o	0	0	0	0	0	-		~	Ŭ	Ŭ	
Totals		1	30	2	4	1	2	0	0	6	5	3	0	0	0	0	0	0	1						
			1000		- 10 m	Ξ.			-		Ξ.	15	1000						100	No. of Concession, Name					
NAME	FT	· management and	IP	Н	RE			3B			50		IBB	HB S		SF \		BK	IR	ERA	-	-		100	
Y. DARVISH, L, 0-2		55		6		4	2	0	1	29	8	2	0	1	0	0	0	0	0	5.14	0	0	0	0	
5. CRICHTON			2.0	1	0	0	1	0	0	7	0	0	0	0	0	0	0	0	0	.00	1	1	0	0	_
Totals		9	9.0	7	4	4	3	0	1	36	8	2	0	1	0	0	0	0	0		27	11	1	1	0

Fargo struck first, but a 2-run home run by Trent Grisham put Eastport ahead to stay. The Athletics used half a dozen pitchers, but held the lead to clinch the World Championship.



Ε

5

Concernance and																				
5 Games					-		<b>C C c</b>	C 4			Desia			6						
Date 09/22/20	No.	Team	- <u>R</u> -	<u>H</u>	E 0	-	G Sc	-	NELL		Decis	2 T. 12 T.		Save	_		-			
	5	Eastport Athletics	2				57					SNEL		R. 51	HERF					
16:08m	5	Fargo Fungoes	× 2	4	1		55	1. D/	ARVISH		L, Y. I	DARVI	58							
Date	No.	Team	R	н	E	_	G Sc	Star			Decis			Save	e		_			
09/21/20	4	Eastport Athletics	6	8	4		21		CKENZI			McKEN								
17:13m	4	Fargo Fungoes	10	12	1		63	J. FLEMING			<b>W</b> , J.	None	Ð							
Date	No.	Team	R	н	Е		G Sc	Star	ters		Decis	ions		Save	e					
09/20/20	3	Eastport Athletics	6	8	1		43	M. F	IERS		W, S.	GREE	NE	N. Al	NDEF	SON				
18:25m	3	Fargo Fungoes	5	8	1		41	K. H	ENDRIC	KS	L, D. (									
Date	No.	Team	R	н	Е	Inn	G Sc	Star	ters		Decis	ions		Save	<b>_</b>					
09/19/20	2	Fargo Fungoes		10	1	10	36		AEDA			SUTER	2	ouve	· ·		_			
29:34m	2	Eastport Athletics	9	12	1		43		EFFIEL	D		CISNE		None	e					
Date	No.	Team	R	н	E	<u>n</u>	G Sc				Decis	400 State		Save	•					
09/18/20	1	Fargo Fungoes	3	6	0		59		ARVISH			DARVI								
19:32m	1	Eastport Athletics	4	5	0		41	B. S	NELL		W, S.	GREE	NE	N. AI	NDEF	SON				
								-											;	л
2 Teams			AVG	0	BP	SLG	G	AB	H 21	3 3	B HF	R R	R/	G S	0	вв	LOB	SB	CS	S
Fargo Fungoes			.235	-	03	.394		170		_		6 27				15	29	4	1	8
Eastport	-		.233	.2	83	.523		172	40 1	1	0 1	3 29	5.	8 4	12	9	22	8	0	10
		2020 World Series	.234		93	.459		342	80 2		0 1					24	51	12	1	9
		(a) a de deux restaur (), et du comparative que apareira de la comparative de la Comparative de la comparative de la comp Comparative de la comparative de la compar Comparative de la comparative de la comparative de la comp Comparative de la comparative de la c				9/9403167A				-						1-2020				1
LI-TCR	101																			Σ
U-ICD/	A21 -	Tcba Today ML2020	World	Serie	es - (	Club Pi	tching	g												
U-ICD/	A21 -	Tcba Today ML2020	World	Serie	es - (	Club Pi	tching	9									_			
	AZ1 -	Tcba Today ML2020						-	ID	U	в	ED	цв	50	DD	υв			08	^
2 Teams			ERA	G	CG	<b>SHO</b>	QS	sv	<u>IP</u>	<u>H</u>	<u>R</u>	ER 22	HR	<u>SO</u>	BB	HB	WF	вк	-	
2 Teams Eastport	Athleti		ERA 4.40	G 5	CG 0	SHO 0	QS 0	SV 3	45.0	40	27	22	6	35	15	2	C	BK 0	.23	4
2 Teams Eastport / Fargo Fur	Athleti ngoes	cs	ERA 4.40 5.24	G	CG	<b>SHO</b>	QS 0 0	SV 3 0						35 42				ВК 0 0	-	4
2 Teams Eastport / Fargo Fur	Athleti ngoes		ERA 4.40	G 5 5	CG 0 1	<u>SHO</u> 0 0	QS 0 0	SV 3 0	45.0 44.2	40 40	27 29	22 26	6 13	35	15 9	2 3	0	ВК 0 0	.23	4
2 Teams Eastport / Fargo Fur Tcba Tod	Athleti ngoes ay ML2	cs	ERA 4.40 5.24 4.82	G 5 5 5	CG 0 1 1	SHO 0 0 0	QS 0 0 0	SV 3 0 3	45.0 44.2	40 40	27 29	22 26	6 13	35 42	15 9	2 3	0	ВК 0 0	.23	4 3
2 Teams Eastport / Fargo Fur Tcba Tod	Athleti ngoes ay ML2	cs 2020 World Series	ERA 4.40 5.24 4.82	G 5 5 5	CG 0 1 1	SHO 0 0 0	QS 0 0 0	SV 3 0 3	45.0 44.2	40 40	27 29	22 26	6 13	35 42	15 9	2 3	0	BK 0 0 0	.23 .23 .23	4

2 Teams	FLD	G	PO	Α	E	DP	TP	PB	OSB	OCS	OSBP	OSBA	DER	UER	UERP	
Fargo Fungoes	.977	5	134	37	4	1	0	1	8	0	100.0	1.612	.748	3	10.3	
Eastport Athletics	.967	5	135	43	6	4	0	2	4	1	80.0	.800	.713	5	18.5	
Tcba Today ML2020 World Series	.972	5	269	80	10	5	0	3	12	1	92.3	1.204	.729	8	14.3	




SBP 80.0 100.0 92.3

 $\mathbf{X}$ 

X












1975 - 2021







2010 - Scranton Spanish Flies2015- Scranton Spanish Flies2011 - Fargo Fungoes2016 - Rochester Cheetahs2012 - Bethesda Bambinos2017 - Beacon Braves2013 - Bethesda Bambinos2018 - Bethesda Bambinos2014 - Newark Eagles2019 - Long Island Islanders





2000 – Long Island Islanders 2001 – Farmington Rats 2002 – Scranton Spanish Flies 2003 – Horseshoe Bay Polos 2004 – Newark Eagles

2005 – Pennsylvania Keystones 2006 – Farmington Rats 2007 – Long Island Islanders 2008 – Horseshoe Bay Polos 2009 – Silver Spring Senators



1990 - Scranton Spanish Flies1995 - Horseshoe Bay Polos1991 - Scranton Spanish Flies1996 - Bethesda Bambinos1992 - Bethesda Bambinos1997 - Rapidan Rapids1993 - Scranton Spanish Flies1998 - Newark Eagles1994 - Scranton Spanish Flies1999 - Newark Eagles



1980 - Norfolk Pilots1985 - Long Island Islanders1981 - Winnebago Indians1986 - Meadowlands Spartans1982 - Winnebago Indians1987 - Long Island Islanders1983 - Long Island Islanders1988 - Scranton Spanish Flies1984 - Mimosa Mirthmakers1989 - Beacon Braves



1975 – Harbor Beach Combers 1976 – Hyde Park Vitamen 1977 – Shiloh Spurs 1978 – Greylock Gators 1979 – Rockford Patriots





1970 – Fortney Gators 1971 – Newmarket Eh's 1972 – Hyde Park VitaMen 1973 – Long Island Islanders 1974 – Norfolk Pilots



- **1960 Bradenton Buckeyes**
- **1961 Wilderness Wraiths**
- **1962 South Starrucca Ainspans**
- **1963 South Starrucca Ainspans**
- 1964 Mimosa Mirthmakers
- **1965 Bergen Barflies**
- **1966 South Starrucca Ainspans**
- **1967 South Starrucca Ainspans**
- **1968 Long Island Islanders**
- **1969 Cleveland Spiders**




1950 - South Starrucca Ainspans
1951 - Mimosa Mirthmakers
1952 - Fortney Gators
1953 - Fortney Gators
1954 - South Starrucca Ainspans

1955 – Norfolk Pilots 1956 – Hyde Park VitaMen 1957 – Hyde Park VitaMen 1958 – Hyde Park VitaMen 1959 – Bradenton Buckeyes



1944 – Long Island Islanders 1945 – Mexicali Mallards 1946 – Sacramento Solons 1947 – Mimosa Mirthmakers 1948 – Bradenton Buckeyes 1949 – Bradenton Buckeyes






- **1940 Chesapeake Regnads**
- **1941 Bergen Barflies**
- **1942 Sacramento Solons**
- **1943 South Starrucca Ainspans**





- 1930 Kilkenny Gaelics11931 Long Island Islanders11932 South Starrucca Ainspans11933 Portsmouth Pubdwellers11934 Hyde Park VitaMen1
  - **1935 Mimosa Mirthmakers**
  - **1936 Fortney Gators**
  - **1937 South Starrucca Ainspans**
  - **1938 Kilkenny Gaelics**
  - **1939 South Starrucca Ainspans**



1921 - Long Island Islanders 1922 - Bergen Barflies 1923 - Siouxland Explorers 1924 - Bergen Barflies 1925 - Mimosa Mirthmakers 1926 - Fortney Gators 1927 - Bergen Barflies 1928 - Bergen Barflies 1929 - Long Island Islanders

## TCBA ORIGINS 1902–1908 (proposed through 1920)







1902 - Turin Mountaineers 1903 - Cleveland Naps 1904 - Long Island Islanders 1905 - Long Island Islanders 1906 - Long Island Islanders 1907 - Cleveland Naps 1908 - Long Island Islanders 1909 -



## THE END IS NEAR

